#### St. Vincent DePaul Place Middletown Inc.

Middletown, CT

Connecticut Dept of Mental Health and Addiction Services
Provider Quality Dashboard

Reporting Period: July 2019 - March 2020 (Data as of Jul 15, 2020)

## **Provider Activity**





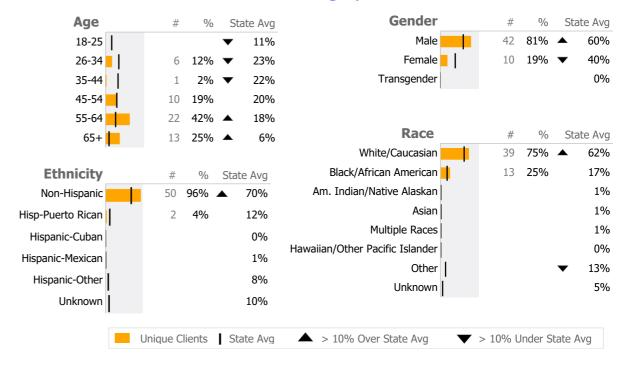
#### Clients by Level of Care

Program Type	Level of Care Type	#	%
<b>Mental Health</b>			
	Case Management	52	100.0%

#### Consumer Satisfaction Survey (Based on 32 FY19 Surveys)



## **Client Demographics**



#### **Liberty Commons 314290**

St. Vincent DePaul Place Middletown Inc.

Mental Health - Case Management - Supportive Housing - Development

Connecticut Dept of Mental Health and Addiction Services Program Quality Dashboard

Reporting Period: July 2019 - March 2020 (Data as of Jul 15, 2020)

100%

21

90%

96%

10%

## **Program Activity**

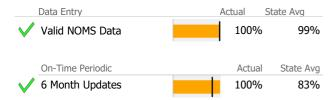
Measure	Actual	1 Yr Ago	Variance %
Unique Clients	22	21	5%
Admits	2	2	0%
Discharges	1	1	0%
Service Hours	1,165	1,149	1%

## Recovery

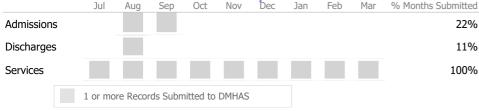
Clients Receiving Services

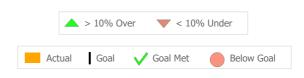
	National Recovery Measures (NOMS)	Actual % vs Goal %	Actual	Actual %	% Goal % State Avg A		Actual vs Goal
<b>V</b>	Stable Living Situation		22	100%	85%	90%	15%
	Service Utilization						
		Actual % vs Goal %	Actual	Actual %	Goal %	State Avo	Actual vs Goal

## **Data Submission Quality**



# Data Submitted to DMHAS by Month





<sup>\*</sup> State Avg based on 66 Active Supportive Housing - Development Programs

#### **Next Step Supportive Hsg314551**

St. Vincent DePaul Place Middletown Inc.

Mental Health - Case Management - Supportive Housing - Scattered Site

Connecticut Dept of Mental Health and Addiction Services
Program Quality Dashboard

Goal %

State Avg

Actual vs Goal

Reporting Period: July 2019 - March 2020 (Data as of Jul 15, 2020)

Actual %

Actual

## **Program Activity**

Measure	Actual	1 Yr Ago	Variance %	
Unique Clients	30	30	0%	
Admits	1	2	-50%	•
Discharges	5	2	150%	•
Service Hours	1,327	2,070	-36%	•


## Recovery

National Recovery Measures (NOMS)

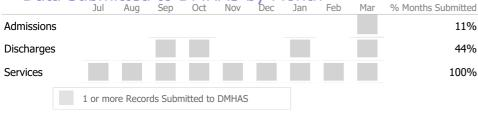


Actual % vs Goal %

## **Data Submission Quality**



Data Submitted to DMHAS by Month





<sup>\*</sup> State Avg based on 98 Active Supportive Housing – Scattered Site Programs