
Sound Community Services Inc.

New London, CT

Connecticut Dept of Mental Health and Addiction Services Provider Quality Dashboard

Reporting Period: July 2019 - March 2020 (Data as of Jul 15, 2020)

Provider Activity

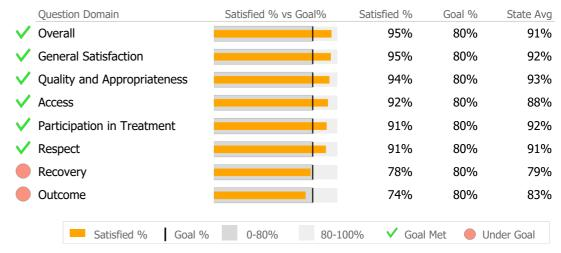




Clients by Level of Care

Program Type	Level of Care Type	#	%
Mental Healt	h		
	Outpatient	1,253	64.1%
	Social Rehabilitation	241	12.3%
	Community Support	189	9.7%
	Employment Services	108	5.5%
	Residential Services	93	4.8%
	Case Management	45	2.3%
	Other	27	1.4%

Consumer Satisfaction Survey (Based on 187 FY19 Surveys)



Client Demographics

Age	#	%	State Avg	Gender	#	%	State Avg				
18-25	187	13%	11%	Female	746	52%	40 %				
26-34	223	15%	23%	Male	702	48%	▼ 60%				
35-44	259	18%	22%	Transgender			0%				
45-54	288	20%	20%								
55-64	360	25%	18%								
65+	132	9%	6%	Race	#	%	State Avg				
				White/Caucasian	1,004	69%	62%				
Ethnicity	#	%	State Avg	Black/African American 📕	284	20%	17%				
Non-Hispanic	1,210	84%	▲ 70%	Unknown	45	3%	5%				
Hispanic-Other	162	11%	8%	Am. Indian/Native Alaskan	42	3%	1%				
Unknown	42	3%	10%	Hawaiian/Other Pacific Islander	31	2%	0%				
Hisp-Puerto Rican	33	2%	12%	Other	31	2%	▼ 13%				
				Asian	12	1%	1%				
Hispanic-Cuban	1	0%	0%	Multiple Races			1%				
Hispanic-Mexican	1	0%	1%								
	Unique Clients										

AXS Center -211

Sound Community Services Inc.

Mental Health - Social Rehabilitation - Social Rehabilitation

Connecticut Dept of Mental Health and Addiction Services Program Quality Dashboard

Reporting Period: July 2019 - March 2020 (Data as of Jul 15, 2020)

Program Activity

Measure	Actual	1 Yr Ago	Variance %	
Unique Clients	46	52	-12%	•
Admits	22	12	83% 4	•
Discharges	17	27	-37%	•
Social Rehab/PHP/IOP Days	1,011	2,019	-50%	•

1 or more Records Submitted to DMHAS

Service Utilization



Data Submitted to DMHAS by Month

Admissions

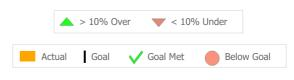
Discharges

Services

DMHAS by Month
Dec Jan Feb Mar % Months Submitted

67%

11%



^{*} State Avg based on 33 Active Social Rehabilitation Programs

Bent Crandall Res Prgm 406-252

Sound Community Services Inc.

Mental Health - Residential Services - Supervised Apartments

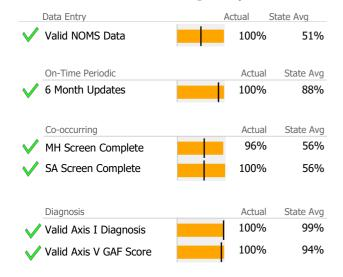
Connecticut Dept of Mental Health and Addiction Services Program Quality Dashboard

Reporting Period: July 2019 - March 2020 (Data as of Jul 15, 2020)

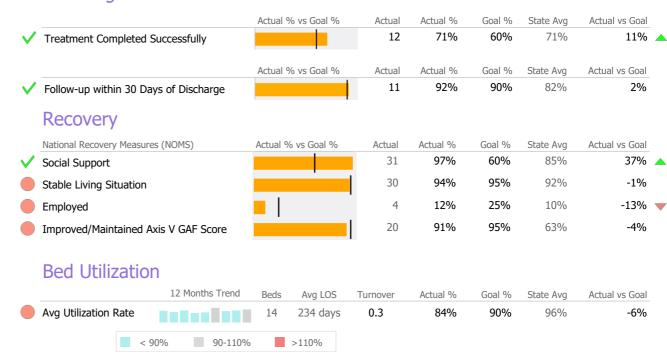
Program Activity

Measure	Actual	1 Yr Ago	Variance %	
Unique Clients	31	24	29%	•
Admits	23	12	92%	•
Discharges	17	13	31%	•
Bed Days	3,222	2,812	15%	•

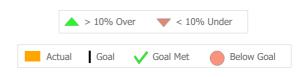
Data Submission Quality



Discharge Outcomes







^{*} State Avg based on 81 Active Supervised Apartments Programs

BHH ADULT NAE

Sound Community Services Inc.

Mental Health - Outpatient - Standard Outpatient

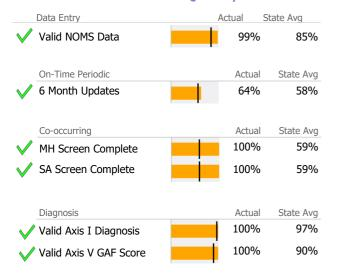
Connecticut Dept of Mental Health and Addiction Services Program Quality Dashboard

Reporting Period: July 2019 - March 2020 (Data as of Jul 15, 2020)

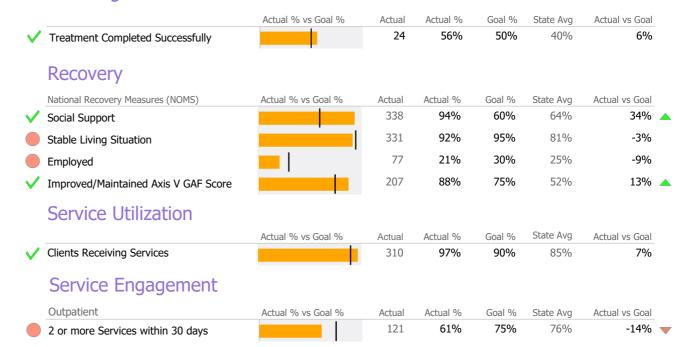
Program Activity

Measure	Actual	1 Yr Ago	Variance %	
Unique Clients	360	321	12%	•
Admits	198	90	120%	•
Discharges	43	110	-61%	•
Service Hours	1,173	651	80%	•

Data Submission Quality



Discharge Outcomes



		Jul	Aug	Sep	Oct	Nov	Dec	Jan	Feb	Mar	% Months Submitted
Admissions											100%
Discharges											100%
Services											100%
	1 or more Records Submitted to DMHAS										



^{*} State Avg based on 89 Active Standard Outpatient Programs

CSP/RP 406550

Sound Community Services Inc.

Mental Health - Community Support - CSP

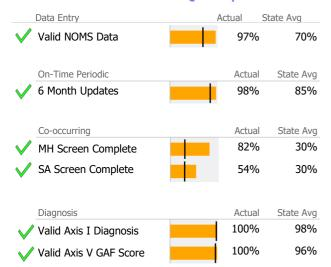
Connecticut Dept of Mental Health and Addiction Services Program Quality Dashboard

Reporting Period: July 2019 - March 2020 (Data as of Jul 15, 2020)

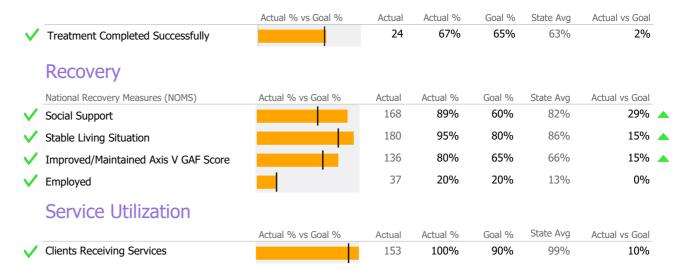
Program Activity

Measure	Actual	1 Yr Ago	Variance %	
Unique Clients	189	215	-12%	▼
Admits	28	54	-48%	•
Discharges	36	55	-35%	•
Service Hours	5,602	5,996	-7%	

Data Submission Quality



Discharge Outcomes



		Jul	Aug	Sep	Oct	Nov	Dec	Jan	Feb	Mar	% Months Submitted
Admissions	6										100%
Discharges	;										89%
Services											100%
	1 or more Records Submitted to DMHAS										



^{*} State Avg based on 36 Active CSP Programs

Employment Services 406-270

Sound Community Services Inc.

Mental Health - Employment Services - Employment Services

Connecticut Dept of Mental Health and Addiction Services Program Quality Dashboard

Reporting Period: July 2019 - March 2020 (Data as of Jul 15, 2020)

100%

90%

96%

10%

Program Activity

Measure	Actual	1 Yr Ago	Variance %	
Unique Clients	108	124	-13%	•
Admits	47	55	-15%	•
Discharges	48	57	-16%	•
Service Hours	1,405	1,617	-13%	•

Recovery

Clients Receiving Services

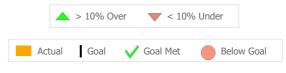


Data Submission Quality

Data Entry	Actual	State Avg
✓ Valid NOMS Data	96%	83%
On-Time Periodic	Actual	State Avg
6 Month Updates	97%	96%

Data Submitted to DMHAS by Month

		Jul	Aug	Sep	Oct	Nov	Dec	Jan	Feb	Mar	% Months Submitted
Admissions	6										100%
Discharges	;										100%
Services											100%
	1 or more Records Submitted to DMHAS										



^{*} State Avg based on 42 Active Employment Services Programs

63

Michael Kerr RespitePrgm406201

Sound Community Services Inc.

Mental Health - Residential Services - Transitional

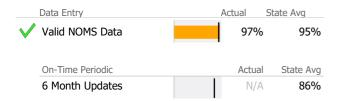
Connecticut Dept of Mental Health and Addiction Services Program Quality Dashboard

Reporting Period: July 2019 - March 2020 (Data as of Jul 15, 2020)

Program Activity

Measure	Actual	1 Yr Ago	Variance %	
Unique Clients	28	27	4%	
Admits	27	26	4%	
Discharges	24	27	-11%	•
Service Hours	916	1,101	-17%	•
Bed Days	936	850	10%	

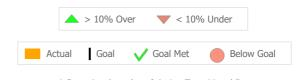
Data Submission Quality



Discharge Outcomes







^{*} State Avg based on 6 Active Transitional Programs

Modified IntensRehabPrgm406281

Sound Community Services Inc.

Mental Health - Social Rehabilitation - Social Rehabilitation

Connecticut Dept of Mental Health and Addiction Services Program Quality Dashboard

Reporting Period: July 2019 - March 2020 (Data as of Jul 15, 2020)

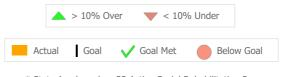
Program Activity

Measure	Actual	1 Yr Ago	Variance %	
Unique Clients	34	28	21%	•
Admits	18	13	38%	•
Discharges	15	11	36%	•
Social Rehab/PHP/IOP Days	3	83	-96%	•

Service Utilization







^{*} State Avg based on 33 Active Social Rehabilitation Programs

Next Step 406-552

Sound Community Services Inc.

Mental Health - Case Management - Supportive Housing - Scattered Site

Connecticut Dept of Mental Health and Addiction Services Program Quality Dashboard

90%

96%

10%

Reporting Period: July 2019 - March 2020 (Data as of Jul 15, 2020)

100%

Program Activity

Measure	Actual	1 Yr Ago	Variance %	
Unique Clients	10	10	0%	
Admits	-	1	-100%	•
Discharges	-	-		
Service Hours	466	376	24%	•

Recovery

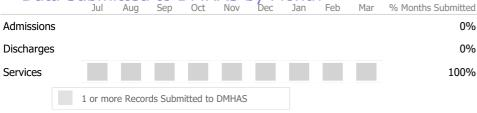
Clients Receiving Services



Data Submission Quality



Data Submitted to DMHAS by Month





^{*} State Avg based on 98 Active Supportive Housing – Scattered Site Programs

10

Norwich Standrad OP - 214

Sound Community Services Inc.

Mental Health - Outpatient - Standard Outpatient

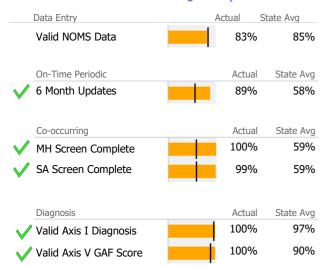
Connecticut Dept of Mental Health and Addiction Services Program Quality Dashboard

Reporting Period: July 2019 - March 2020 (Data as of Jul 15, 2020)

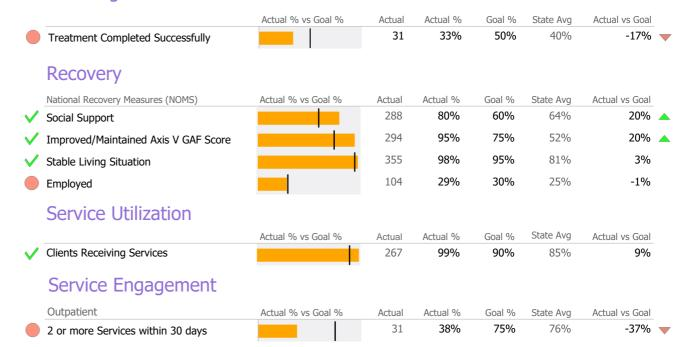
Program Activity

Measure	Actual	1 Yr Ago	Variance %	
Unique Clients	359	398	-10%	
Admits	83	120	-31%	•
Discharges	93	109	-15%	•
Service Hours	1,836	2,084	-12%	•

Data Submission Quality



Discharge Outcomes



		Jul	Aug	Sep	Oct	Nov	Dec	Jan	Feb	Mar	% Months Submitted
Admissions	5										100%
Discharges	;										100%
Services											89%
	1 or more Records Submitted to DMHAS										



^{*} State Avg based on 89 Active Standard Outpatient Programs

Outpatient 406-210

Sound Community Services Inc.

Mental Health - Outpatient - Standard Outpatient

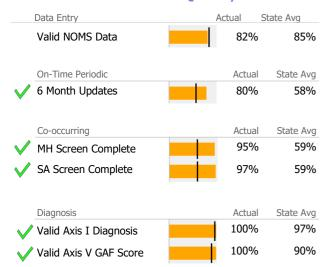
Connecticut Dept of Mental Health and Addiction Services Program Quality Dashboard

Reporting Period: July 2019 - March 2020 (Data as of Jul 15, 2020)

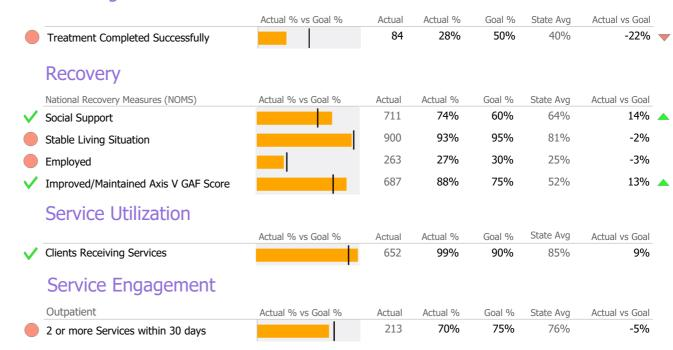
Program Activity

Measure	Actual	1 Yr Ago	Variance %	
Unique Clients	927	1,138	-19% ▼	
Admits	313	460	-32% ▼	
Discharges	302	494	-39% ▼	
Service Hours	4,858	5,076	-4%	

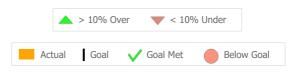
Data Submission Quality



Discharge Outcomes



		Jul	Aug	Sep	Oct	Nov	Dec	Jan	Feb	Mar	% Months Submitted
Admissions	5										100%
Discharges	5										100%
Services											100%
	1 or more Records Submitted to DMHAS										



^{*} State Avg based on 89 Active Standard Outpatient Programs

PILOTS 406-551

Sound Community Services Inc.

Mental Health - Case Management - Supportive Housing - Scattered Site

Connecticut Dept of Mental Health and Addiction Services
Program Quality Dashboard

Reporting Period: July 2019 - March 2020 (Data as of Jul 15, 2020)

Program Activity

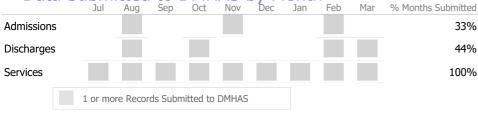
Measure	Actual	1 Yr Ago	Variance %
Unique Clients	25	24	4%
Admits	4	3	33% 🔺
Discharges	4	3	33% 🔺
Service Hours	967	718	35% 🔺

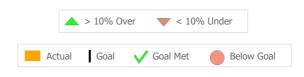
Recovery



Data Submission Quality

Data Entry	Actual	State Avg
✓ Valid NOMS Data	97%	90%
On-Time Periodic	Actual	State Avg
√ 6 Month Updates	100%	91%





^{*} State Avg based on 98 Active Supportive Housing – Scattered Site Programs

PILOTS Development 406-554

Sound Community Services Inc.

Mental Health - Case Management - Supportive Housing - Development

Connecticut Dept of Mental Health and Addiction Services Program Quality Dashboard

Goal %

State Ava

Actual vs Goal

Reporting Period: July 2019 - March 2020 (Data as of Jul 15, 2020)

Actual %

Program Activity

Measure	Actual	1 Yr Ago	Variance %	
Unique Clients	10	9	11%	•
Admits	1	-		
Discharges	1	1	0%	
Service Hours	329	218	51%	•

Recovery

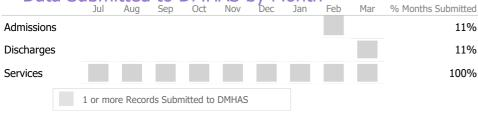
National Recovery Measures (NOMS)


	Stable Living Situation		8	80%	85%	90%	-5%
	Service Utilization						
		Actual % vs Goal %	Actual	Actual %	Goal %	State Avg	Actual vs Goal
/	Clients Receiving Services		9	100%	90%	96%	10%

Actual % vs Goal %

Data Submission Quality

Data Entry	Actual S	State Avg
Valid NOMS Data	91%	99%
On-Time Periodic	Actual	State Avg
6 Month Updates	100%	83%





^{*} State Avg based on 66 Active Supportive Housing – Development Programs

Rite of Passage Program

Sound Community Services Inc.

Mental Health - Residential Services - Supervised Apartments

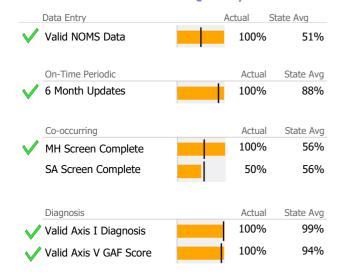
Connecticut Dept of Mental Health and Addiction Services Program Quality Dashboard

Reporting Period: July 2019 - March 2020 (Data as of Jul 15, 2020)

Program Activity

Measure	Actual	1 Yr Ago	Variance %	
Unique Clients	7	6	17%	•
Admits	5	3	67%	•
Discharges	3	3	0%	
Bed Days	711	923	-23%	•

Data Submission Quality



Discharge Outcomes







^{*} State Avg based on 81 Active Supervised Apartments Programs

SocialRehab-TheOasisCntr406280

Sound Community Services Inc.

Mental Health - Social Rehabilitation - Social Rehabilitation

Connecticut Dept of Mental Health and Addiction Services Program Quality Dashboard

Reporting Period: July 2019 - March 2020 (Data as of Jul 15, 2020)

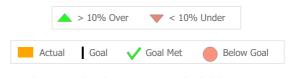
Program Activity

Measure	Actual	1 Yr Ago	Variance %	
Unique Clients	193	213	-9%	
Admits	39	54	-28%	•
Discharges	50	62	-19%	•
Social Rehab/PHP/IOP	10,179	11,539	-12%	•

Service Utilization



Data	Sabii	IICCCG		D 1 11		$\boldsymbol{\omega}$	10110			
	Jul	Aug	Sep	Oct	Nov	Dec	Jan	Feb	Mar	% Months Submitted
Admissions										100%
Discharges										100%
Services										100%
	1 or m	ore Recor	ds Sub	mitted t	o DMHA	S				



^{*} State Avg based on 33 Active Social Rehabilitation Programs

Supervised Apt. Prgm 406-253

Sound Community Services Inc.

Mental Health - Residential Services - Supervised Apartments

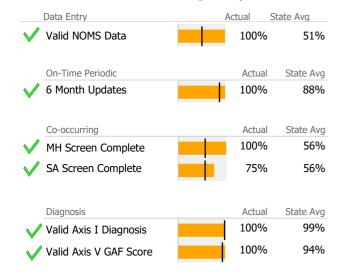
Connecticut Dept of Mental Health and Addiction Services Program Quality Dashboard

Reporting Period: July 2019 - March 2020 (Data as of Jul 15, 2020)

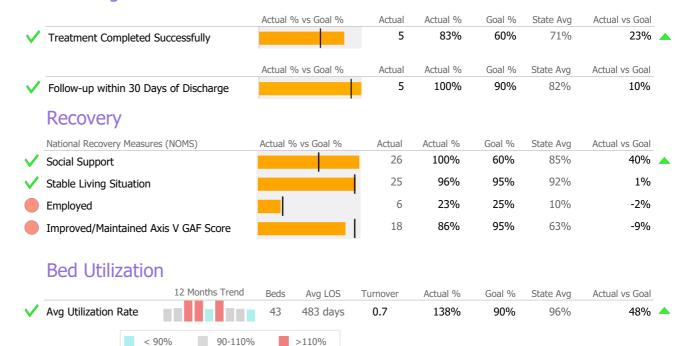
Program Activity

Measure	Actual	1 Yr Ago	Variance %	
Unique Clients	26	29	-10%	•
Admits	8	10	-20%	•
Discharges	6	11	-45%	•
Bed Days	10,756	5,127	110%	•

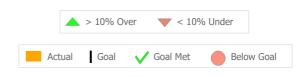
Data Submission Quality



Discharge Outcomes







^{*} State Avg based on 81 Active Supervised Apartments Programs

YAS Fiduciary

Sound Community Services Inc.

Mental Health - Other - Fiduciary

Connecticut Dept of Mental Health and Addiction Services Program Quality Dashboard

Reporting Period: July 2019 - March 2020 (Data as of Jul 15, 2020)

Program Activity

Measure	Actual	1 Yr Ago	Variance %	
Unique Clients	27	28	-4%	
Admits	-	-		
Discharges	-	1	-100%	•
Service Hours	_	_		

Data Submitted to DMHAS by Month
Jul Aug Sep Oct Nov Dec Jan Feb Mar % Months Submitted

Admissions

Discharges

Services

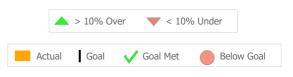
Oct Nov Dec Jan Feb Mar % Months Submitted

0%

0%

0%

1 or more Records Submitted to DMHAS



^{*} State Avg based on 5 Active Fiduciary Programs

YAS Shaw St - 254

Sound Community Services Inc.

Mental Health - Residential Services - Residential Support

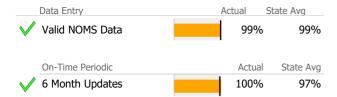
Connecticut Dept of Mental Health and Addiction Services Program Quality Dashboard

Reporting Period: July 2019 - March 2020 (Data as of Jul 15, 2020)

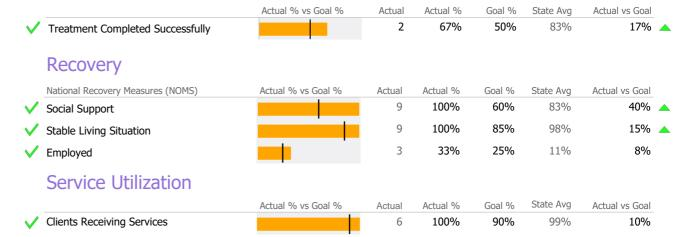
Program Activity

Measure	Actual	1 Yr Ago	Variance %	
Unique Clients	9	13	-31%	lacktriangle
Admits	4	8	-50%	•
Discharges	3	5	-40%	•
Service Hours	776	584	33%	•

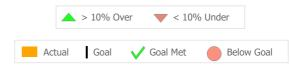
Data Submission Quality



Discharge Outcomes







^{*} State Avg based on 25 Active Residential Support Programs