Reporting Period: July 2019 - March 2020 (Data as of Jul 15, 2020)

Provider Activity





Clients by Level of Care

Program Type	Level of Care Type	#	%
Addiction			
	Outpatient	37	100.0%

Consumer Satisfaction Survey (Based on 3 FY19 Surveys)



Client Demographics

Age	#	%	State Avg	Gender	#	%	State Avg
18-25	6	20%	11%	Female Female	21	57%	40 %
26-34	5	17%	23%	Male 📒	16	43%	▼ 60%
35-44	5	17%	22%	Transgender			0%
45-54	6	20%	20%				
55-64	7	23%	18%				
65+	1	3%	6%	Race	#	%	State Avg
				White/Caucasian	31	84%	▲ 62%
Ethnicity	#	%	State Avg	Black/African American	4	11%	17%
Non-Hispanic	33	89%	▲ 70%	Asian	1	3%	1%
Hispanic-Other	3	8%	8%	Other	1	3%	13%
Hisp-Puerto Rican	1	3%	12%	Am. Indian/Native Alaskan			1%
Hispanic-Cuban			0%	Multiple Races			1%
				Hawaiian/Other Pacific Islander			0%
Hispanic-Mexican			1%	Unknown			5%
Unknown			10%				
	Unique (Clients	State Avg	▲ > 10% Over State Avg	> 10% l	Jnder S	tate Avg
			-				

420 Post Road SA OP 790200

Positive Directions

Addiction - Outpatient - Standard Outpatient

Connecticut Dept of Mental Health and Addiction Services Program Quality Dashboard

Reporting Period: July 2019 - March 2020 (Data as of Jul 15, 2020)

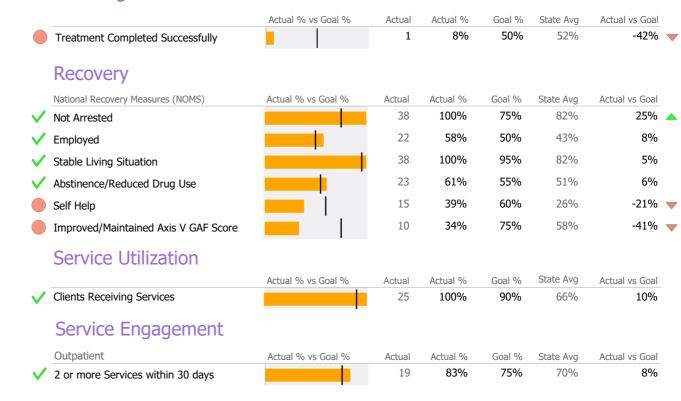
Program Activity

Measure	Actual	1 Yr Ago	Variance %	
Unique Clients	37	19	95%	•
Admits	24	12	100%	•
Discharges	13	7	86%	•
Service Hours	336	189	78%	•

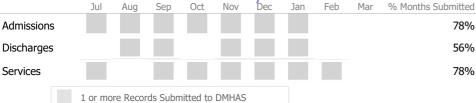
Data Submission Quality

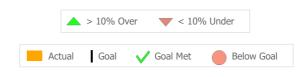
Data Entry	Actual	State Avg
✓ Valid NOMS Data	98%	91%
✓ Valid TEDS Data	100%	90%
On Time Deviedia	A altria	Chaha Ave
On-Time Periodic	Actua	State Avg
6 Month Updates	81%	20%
Co-occurring	Actua	I State Avg
✓ MH Screen Complete	100%	88%
✓ SA Screen Complete	100%	98%
Diagnosis	Actua	l State Avg
✓ Valid Axis I Diagnosis	100%	99%
✓ Valid Axis V GAF Score	100%	98%

Discharge Outcomes









^{*} State Avg based on 115 Active Standard Outpatient Programs