Office of Forensic Evaluation

Middletown, CT

Connecticut Dept of Mental Health and Addiction Services Provider Quality Dashboard

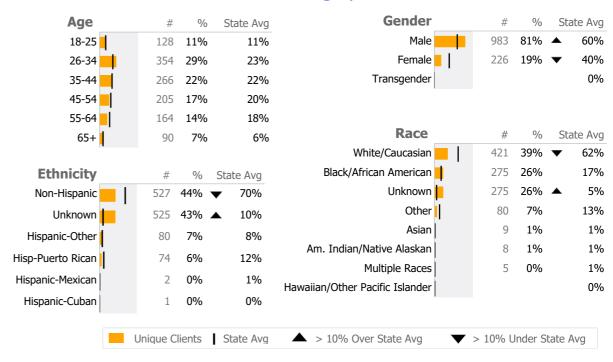
Reporting Period: July 2019 - March 2020 (Data as of Jul 15, 2020)

Provider Activity





Client Demographics



Survey Data Not Available

OFE - Bridgeport

Office of Forensic Evaluation

Forensic MH - Forensics Community-based - Office of Forensic Evaluation

Connecticut Dept of Mental Health and Addiction Services Program Quality Dashboard

Reporting Period: July 2019 - March 2020 (Data as of Jul 15, 2020)

Program Activity

Measure	Actual	1 Yr Ago	Variance %
Unique Clients	250	232	8%
Admits	228	227	0%
Discharges	220	226	-3%

Data Submitted to DMHAS by Month

	Dala	Sul	ווכ	IIILLEU	ιO	וט	$^{v}I\square$	AS	Dy Iv	IOHU			
			Jul	Aug	Sep	()ct	Nov	Dec	Jan	Feb	Mar	% Months Submitted
Ad	dmissions												100%
Di	scharges												100%
	1 or more Records Submitted to DMHAS												



^{*} State Avg based on 11 Active Office of Forensic Evaluation Programs

OFE - Bridgeport2

Office of Forensic Evaluation

Forensic MH - Forensics Community-based - Office of Forensic Evaluation

Connecticut Dept of Mental Health and Addiction Services Program Quality Dashboard

Reporting Period: July 2019 - March 2020 (Data as of Jul 15, 2020)

Program Activity

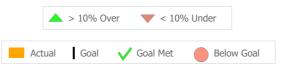
Measure	Actual	1 Yr Ago	Variance %	
Unique Clients	15	10	50%	•
Admits	13	9	44%	•
Discharges	12	8	50%	•

Data Submitted to DMHAS by Month

Jul Aug Sep Oct Nov Dec Jan Feb Mar % Months Submitted

Admissions 78%

Discharges 67%



^{*} State Avg based on 11 Active Office of Forensic Evaluation Programs

OFE - Bridgeport3

Office of Forensic Evaluation

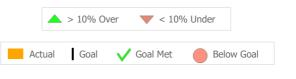
Forensic MH - Forensics Community-based - Office of Forensic Evaluation

Connecticut Dept of Mental Health and Addiction Services Program Quality Dashboard

Reporting Period: July 2019 - March 2020 (Data as of Jul 15, 2020)

Measure	Actual	1 Yr Ago	Variance %
Unique Clients	1		
Admits	1	-	
Discharges	1	-	





^{*} State Avg based on 11 Active Office of Forensic Evaluation Programs

OFE - Central Ops

Office of Forensic Evaluation

Forensic MH - Forensics Community-based - Office of Forensic Evaluation

Connecticut Dept of Mental Health and Addiction Services Program Quality Dashboard

Reporting Period: July 2019 - March 2020 (Data as of Jul 15, 2020)

Program Activity

Measure	Actual	1 Yr Ago	Variance %
Unique Clients	2	2	0%
Admits	-	-	
Discharges	-	-	

Data Submitted to DMHAS by Month

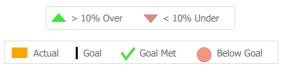
Jul Aug Sep Oct Nov Dec Jan Feb Mar % Months Submitted

Admissions

Discharges

0%

1 or more Records Submitted to DMHAS



^{*} State Avg based on 11 Active Office of Forensic Evaluation Programs

OFE - Central Ops 3

Office of Forensic Evaluation

Forensic MH - Forensics Community-based - Office of Forensic Evaluation

Connecticut Dept of Mental Health and Addiction Services Program Quality Dashboard

Reporting Period: July 2019 - March 2020 (Data as of Jul 15, 2020)

Program Activity

Measure	Actual	1 Yr Ago	Variance %
Unique Clients	0		
Admits	-	-	
Discharges	-	-	

Data Submitted to DMHAS by Month

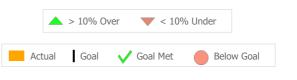
Jul Aug Sep Oct Nov Dec Jan Feb Mar % Months Submitted

Admissions

Discharges

0%

1 or more Records Submitted to DMHAS



^{*} State Avg based on 11 Active Office of Forensic Evaluation Programs

OFE - Central Ops2

Office of Forensic Evaluation

Forensic MH - Forensics Community-based - Office of Forensic Evaluation

Connecticut Dept of Mental Health and Addiction Services Program Quality Dashboard

Reporting Period: July 2019 - March 2020 (Data as of Jul 15, 2020)

Program Activity

Measure	Actual	1 Yr Ago	Variance %
Unique Clients	0		
Admits	-	-	
Discharges	-	-	

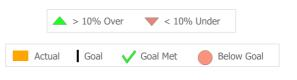
Data Submitted to DMHAS by Month
Jul Aug Sep Oct Nov Dec Jan Feb Mar % Months Submitted

Admissions

O%

Discharges

1 or more Records Submitted to DMHAS



^{*} State Avg based on 11 Active Office of Forensic Evaluation Programs

OFE - Hartford

Office of Forensic Evaluation

Forensic MH - Forensics Community-based - Office of Forensic Evaluation

Connecticut Dept of Mental Health and Addiction Services Program Quality Dashboard

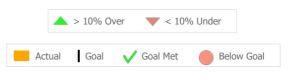
Reporting Period: July 2019 - March 2020 (Data as of Jul 15, 2020)

Program Activity

Measure	Actual	1 Yr Ago	Variance %
Unique Clients	351	384	-9%
Admits	231	244	-5%
Discharges	228	246	-7%

Data Submitted to DMHAS by Month

	Jul	Aug	Sep	Oct	Nov	Dec	Jan	Feb	Mar	% Months Submitted
Admissions										100%
Discharges										89%
	1 or n	nore Recor	ds Sub	mitted	to DMHA	\S				



^{*} State Avg based on 11 Active Office of Forensic Evaluation Programs

OFE - Hartford2

Office of Forensic Evaluation

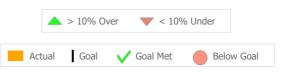
Forensic MH - Forensics Community-based - Office of Forensic Evaluation

Connecticut Dept of Mental Health and Addiction Services Program Quality Dashboard

Reporting Period: July 2019 - March 2020 (Data as of Jul 15, 2020)

Measure	Actual	1 Yr Ago	Variance %	
Unique Clients	8	18	-56%	•
Admits	3	8	-63%	•
Discharges	3	10	-70%	•





^{*} State Avg based on 11 Active Office of Forensic Evaluation Programs

OFE - Hartford3

Office of Forensic Evaluation

Forensic MH - Forensics Community-based - Office of Forensic Evaluation

Connecticut Dept of Mental Health and Addiction Services Program Quality Dashboard

Reporting Period: July 2019 - March 2020 (Data as of Jul 15, 2020)

Program Activity

Measure	Actual	1 Yr Ago	Variance %	
Unique Clients	2	3	-33%	•
Admits	-	-		
Discharges	-	1	-100%	•

Data Submitted to DMHAS by Month

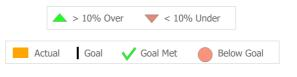
Jul Aug Sep Oct Nov Dec Jan Feb Mar % Months Submitted

Admissions

Discharges

0%





^{*} State Avg based on 11 Active Office of Forensic Evaluation Programs

OFE - New Haven

Office of Forensic Evaluation

Forensic MH - Forensics Community-based - Office of Forensic Evaluation

Connecticut Dept of Mental Health and Addiction Services Program Quality Dashboard

Reporting Period: July 2019 - March 2020 (Data as of Jul 15, 2020)

Program Activity

Measure	Actual	1 Yr Ago	Variance %
Unique Clients	539	529	2%
Admits	154	162	-5%
Discharges	138	149	-7%

Data Submitted to DMHAS by Month

Jul Aug Sep Oct Nov Dec Jan Feb Mar % Months Submitted

Admissions 100%

Discharges 100%





^{*} State Avg based on 11 Active Office of Forensic Evaluation Programs

OFE - New Haven2

Office of Forensic Evaluation

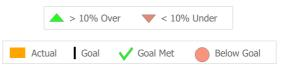
Forensic MH - Forensics Community-based - Office of Forensic Evaluation

Connecticut Dept of Mental Health and Addiction Services Program Quality Dashboard

Reporting Period: July 2019 - March 2020 (Data as of Jul 15, 2020)

Measure	Actual	1 Yr Ago	Variance %	
Unique Clients	1	1	0%	
Admits	-	1	-100%	•
Discharges	1	_		





^{*} State Avg based on 11 Active Office of Forensic Evaluation Programs

OFE - New Haven3

Office of Forensic Evaluation

Forensic MH - Forensics Community-based - Office of Forensic Evaluation

Connecticut Dept of Mental Health and Addiction Services Program Quality Dashboard

Reporting Period: July 2019 - March 2020 (Data as of Jul 15, 2020)

Program Activity

Measure	Actual	1 Yr Ago	Variance %
Unique Clients	0		
Admits	-	-	
Discharges	-	-	

Data Submitted to DMHAS by Month

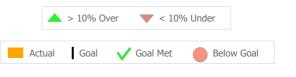
Jul Aug Sep Oct Nov Dec Jan Feb Mar % Months Submitted

Admissions

O%

Discharges

1 or more Records Submitted to DMHAS



^{*} State Avg based on 11 Active Office of Forensic Evaluation Programs

OFE - Norwich

Office of Forensic Evaluation

Forensic MH - Forensics Community-based - Office of Forensic Evaluation

Connecticut Dept of Mental Health and Addiction Services Program Quality Dashboard

Reporting Period: July 2019 - March 2020 (Data as of Jul 15, 2020)

Program Activity

Measure	Actual	1 Yr Ago	Variance %	
Unique Clients	141	150	-6%	
Admits	122	141	-13%	•
Discharges	124	128	-3%	

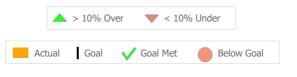
Data Submitted to DMHAS by Month

Jul Aug Sep Oct Nov Dec Jan Feb Mar % Months Submitted

Admissions 100%

Discharges 1100%





^{*} State Avg based on 11 Active Office of Forensic Evaluation Programs

OFE - Norwich 2

Office of Forensic Evaluation


Forensic MH - Forensics Community-based - Office of Forensic Evaluation

Connecticut Dept of Mental Health and Addiction Services Program Quality Dashboard

Reporting Period: July 2019 - March 2020 (Data as of Jul 15, 2020)

Measure	Actual	1 Yr Ago	Variance %	
Unique Clients	1	2	-50%	•
Admits	1	1	0%	
Discharges	1	2	-50%	•





^{*} State Avg based on 11 Active Office of Forensic Evaluation Programs

OFE - Norwich 3

Office of Forensic Evaluation

Forensic MH - Forensics Community-based - Office of Forensic Evaluation

Connecticut Dept of Mental Health and Addiction Services Program Quality Dashboard

Reporting Period: July 2019 - March 2020 (Data as of Jul 15, 2020)

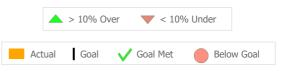
Program Activity

Measure	Actual	1 Yr Ago	Variance %
Unique Clients	0		
Admits	-	-	
Discharges	-	-	

Data Submitted to DMHAS by Month
Jul Aug Sep Oct Nov Dec Jan Feb Mar % Months Submitted

Admissions
O%
Discharges

1 or more Records Submitted to DMHAS



^{*} State Avg based on 11 Active Office of Forensic Evaluation Programs