#### **Natchaug Hospital**

Mansfield Center, CT

Connecticut Dept of Mental Health and Addiction Services Provider Quality Dashboard

Reporting Period: July 2019 - March 2020 (Data as of Jul 15, 2020)

# **Provider Activity**

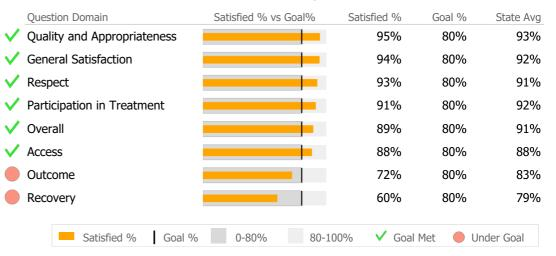




### Clients by Level of Care

Program Type	Level of Care Type	#	%	
<b>Mental Health</b>				
	Inpatient Services		8	100.0%

## Consumer Satisfaction Survey (Based on 216 FY19 Surveys)



### Client Demographics

Age	#	%	State Avg	Gender		#	%	State Avg
18-25	1	13%	11%	Male	•	6	75%	<b>▲</b> 60%
26-34	1	13%	<b>▼</b> 23%	Female 📙		2	25%	<b>▼</b> 40%
35-44	1	13%	22%	Transgender				0%
45-54	2	25%	20%					
55-64	2	25%	18%					
65+	1	13%	6%	Race		#	%	State Avg
,				White/Caucasian	•	6	75%	<b>▲</b> 62%
<b>Ethnicity</b>	#	%	State Avg	Black/African American 👖		2	25%	17%
Non-Hispanic	8	100	<b>▲</b> 70%	Am. Indian/Native Alaskan				1%
-		%	_	Asian				1%
Hispanic-Cuban			0%	Multiple Races				1%
Hispanic-Mexican			1%	Hawaiian/Other Pacific Islander				0%
Hispanic-Other			8%	Other				<b>▼</b> 13%
Hisp-Puerto Rican			<b>▼</b> 12%	Unknown				5%
Unknown			10%					
	Unique Cl	ients	State Avg	▲ > 10% Over State Avg	<b>V</b> >	· 10% U	nder St	cate Avg

#### 189 Storrs Rd. AIP 849-110

Natchaug Hospital

Mental Health - Inpatient Services - Acute Psychiatric

# Connecticut Dept of Mental Health and Addiction Services Program Quality Dashboard

Reporting Period: July 2019 - March 2020 (Data as of Jul 15, 2020)

## **Program Activity**

Measure	Actual	1 Yr Ago	Variance %	
Unique Clients	4	1	300%	•
Admits	4	1	300%	•
Discharges	3	-		
Bed Days	236	27	774%	•

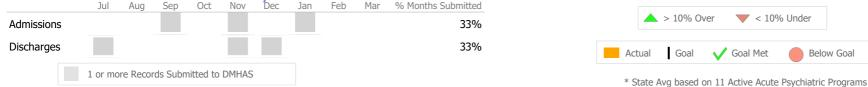
## **Discharge Outcomes**



#### **Bed Utilization**



Data Submitted to DMHAS by Month



#### 23 Hour Obs Flex Bed 704602

Natchaug Hospital

Addiction - Inpatient Services - Observation Bed

Connecticut Dept of Mental Health and Addiction Services Program Quality Dashboard

Reporting Period: July 2019 - March 2020 (Data as of Jul 15, 2020)

# **Program Activity**

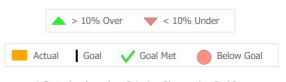
Measure	Actual	1 Yr Ago	Variance %
Unique Clients	0		
Admits	-	-	
Discharges	_	_	

## **Data Submission Quality**

Data Entry	Actual S	State Avg
Valid NOMS Data	N/A	NaN
Valid TEDS Data	N/A	N/A
On-Time Periodic	Actual	State Avg
6 Month Updates	N/A	N/A
Co-occurring	Actual	State Avg
MH Screen Complete	N/A	N/A
SA Screen Complete	N/A	N/A

Data Submitted to DMHAS by Month

Jul Aug Sep Oct Nov Dec Jan Feb Mar % Months Submitted Admissions 0% Discharges 0% 1 or more Records Submitted to DMHAS



<sup>\*</sup> State Avg based on 0 Active Observation Bed Programs

#### **Intermediate Care Contract**

**Natchaug Hospital** 

Co-occurring

Admissions

Discharges

Mental Health - Inpatient Services - Acute Pyschiatric - Intermediate

Actual

State Avg

## Connecticut Dept of Mental Health and Addiction Services Program Quality Dashboard

5%

-18%

-23% -

-95%

-73% **T** 

Actual vs Goal

Reporting Period: July 2019 - March 2020 (Data as of Jul 15, 2020)

#### **Program Activity Discharge Outcomes** Variance % Actual % State Avg Measure Actual 1 Yr Ago Actual % vs Goal % Actual Goal % Actual vs Goal **Unique Clients** 16 -75% 🔻 3 100% 95% 98% Treatment Completed Successfully Admits 1 16 -94% **T** Actual % vs Goal % Goal % State Avg Actual Actual % Actual vs Goal Discharges 3 16 -81% 2 67% 85% 88% No Re-admit within 30 Days of Discharge **Bed Days** 138 189 **-27% ▼** Actual % vs Goal % Actual % Goal % State Avg Actual vs Goal Actual Follow-up within 30 Days of Discharge 2 67% 90% 66% **Data Submission Quality** Recovery Data Entry Actual State Avg Actual % vs Goal % Goal % National Recovery Measures (NOMS) Actual Actual % State Ava Actual vs Goal Valid NOMS Data N/A NaN 0 0% 95% 93% Improved/Maintained Axis V GAF Score On-Time Periodic Actual State Avg **Bed Utilization** N/A 6 Month Updates N/A

< 90%

12 Months Trend

90-110%

Beds

Avg LOS

73 days

>110%

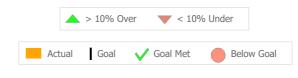


1 or more Records Submitted to DMHAS



22%

Avg Utilization Rate



Turnover

8.0

Actual %

17%

Goal %

90%

State Avg

46%

<sup>\*</sup> State Avg based on 2 Active Acute Pyschiatric - Intermediate Programs