Middlesex Hospital Mental Health Clinic

Middletown, CT

Connecticut Dept of Mental Health and Addiction Services Provider Quality Dashboard

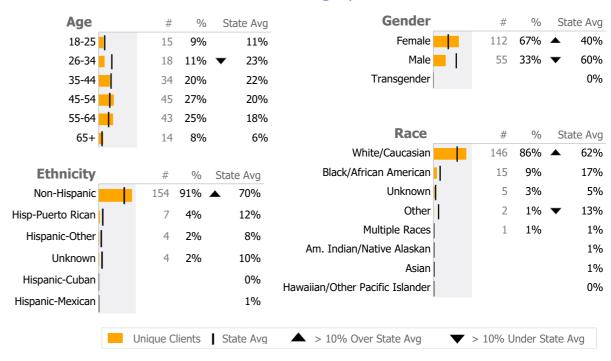
Reporting Period: July 2019 - March 2020 (Data as of Jul 15, 2020)

Provider Activity

Monthly Trend	Measure	Actual	1 Yr Ago	Variance %	
\overline{M}	Unique Clients	169	107	58%	•
	Admits	131	126	4%	
$\wedge \wedge \wedge$	Discharges	127	108	18%	•
///	Service Hours	553	396	40%	•



Client Demographics



Survey Data Not Available

Case Management Program

Middlesex Hospital Mental Health Clinic

Mental Health - Case Management - Standard Case Management

Connecticut Dept of Mental Health and Addiction Services Program Quality Dashboard

Reporting Period: July 2019 - March 2020 (Data as of Jul 15, 2020)

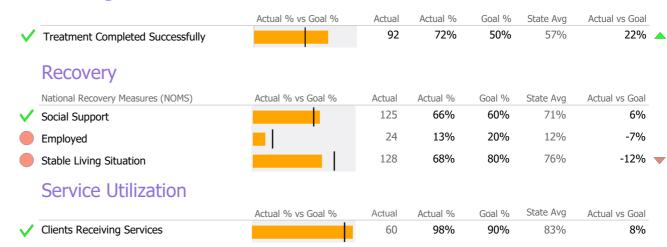
Program Activity

Measure	Actual	1 Yr Ago	Variance %	
Unique Clients	169	107	58%	•
Admits	131	68	93%	•
Discharges	127	49	159%	•
Service Hours	553	345	60%	•

Data Submission Quality

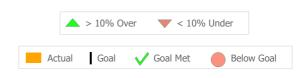
Data Entry	Actual	State Avg
Valid NOMS Data	859	% 94%
On-Time Periodic	Actu	al State Avg
6 Month Updates	600	% 63%

Discharge Outcomes



Data Submitted to DMHAS by Month

	Jl	II Au	ig Sep	Oct	INOV	Dec	Jan	гер	Mar	% Months Submitted
Admission	s									100%
Discharge	S									100%
Services										100%
1 or more Records Submitted to DMHAS										



^{*} State Avg based on 24 Active Standard Case Management Programs