Kuhn Employment Opportunities Inc.


Meriden, CT

Connecticut Dept of Mental Health and Addiction Services Provider Quality Dashboard

Reporting Period: July 2019 - March 2020 (Data as of Jul 15, 2020)

Provider Activity





Clients by Level of Care

Program Type	Level of Care Type	#	%
Mental Health			
	Employment Services	158	100.0%

Consumer Satisfaction Survey (Based on 23 FY19 Surveys)



Client Demographics

Age		#	%	State Avg	Gender	#	%	State Avg
18-25		10	6%	11%	Male Male	84	53%	60%
26-34		31	20%	23%	Female 📕	74	47%	40%
35-44		29	18%	22%	Transgender			0%
45-54	•	41	26%	20%				
55-64		43	27%	18%				
65+	Ĺ	4	3%	6%	Race	#	%	State Avg
1	•				White/Caucasian	120	76%	▲ 62%
Ethnicity		#	%	State Avg	Black/African American	23	15%	17%
Non-Hispanic		144	91%	1 70%	Other	13	8%	13%
Hisp-Puerto Rican	1	8	5%	12%	Multiple Races	1	1%	1%
Hispanic-Other	i i	3	2%	8%	Unknown	1	1%	5%
Unknown	 	2	1%	10%	Am. Indian/Native Alaskan			1%
	l				Asian			1%
Hispanic-Mexican		1	1%	1%	Hawaiian/Other Pacific Islander			0%
Hispanic-Cuban				0%	1			
,								
		Unique C	lients	State Avg	▲ > 10% Over State Avg	> 10% U	Inder St	ate Avg

Supported Employment 370270

Kuhn Employment Opportunities Inc.

Mental Health - Employment Services - Employment Services

Connecticut Dept of Mental Health and Addiction Services Program Quality Dashboard

Goal %

90%

State Avg

96%

Actual vs Goal

10%

Reporting Period: July 2019 - March 2020 (Data as of Jul 15, 2020)

Actual %

100%

Actual

106

Program Activity

Measure	Actual	1 Yr Ago	Variance %	
Unique Clients	149	134	11%	•
Admits	60	47	28%	•
Discharges	48	45	7%	
Service Hours	1,836	1,701	8%	

Recovery

✓ Clients Receiving Services

	National Recovery Measures (NOMS)	Actual % vs Goal %	Actual	Actual %	Goal %	State Avg	Actual vs Goal
/	Employed		56	38%	35%	43%	3%
	Service Utilization						

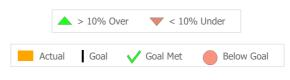
Actual % vs Goal %

Data Submission Quality

Data Entry	Actual	State Avg
✓ Valid NOMS Data	1009	% 83%
On-Time Periodic	Actu	al State Avg
√ 6 Month Updates	1009	6 96%

_			
Data	Suhmitted	to DMHAS	hy Month
Data	Sublifica	כאו וויוע טו	ו וווווטויו עט

	Jul	Aug	Sep	Oct	Nov	Dec	Jan	Feb	Mar	% Months Submitted
Admissions										100%
Discharges										89%
Services										89%
	1 or m	ore Recor	ds Subr	nitted to	DMHAS					



^{*} State Avg based on 42 Active Employment Services Programs

Voc Mentor Program 307-272

Kuhn Employment Opportunities Inc.

Mental Health - Employment Services - Employment Services

Connecticut Dept of Mental Health and Addiction Services Program Quality Dashboard

Reporting Period: July 2019 - March 2020 (Data as of Jul 15, 2020)

Program Activity

Measure	Actual	1 Yr Ago	Variance %
Unique Clients	12	11	9%
Admits	1	-	
Discharges	1	1	0%
Service Hours	101	95	6%


Recovery

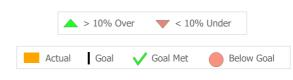


Data Submission Quality



Data Submitted to DMHAS by Month





^{*} State Avg based on 42 Active Employment Services Programs