Inspirica Inc. (formerly St Luke's LifeWorks)

Stamford, CT

Connecticut Dept of Mental Health and Addiction Services Provider Quality Dashboard

Reporting Period: July 2019 - March 2020 (Data as of Jul 15, 2020)

Provider Activity

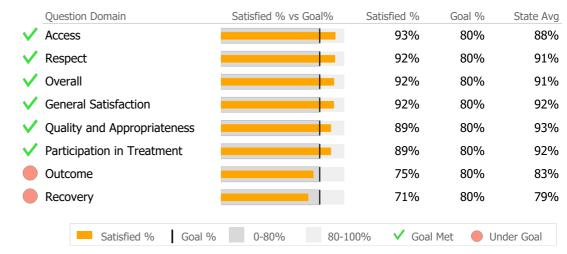




Clients by Level of Care

Program Type	Level of Care Type	#	%
Mental Healt	:h		
	Community Support	44	35.2%
	Case Management	36	28.8%
	Residential Services	14	11.2%
Addiction			
	Residential Services	21	16.8%
Forensic MH			
	Crisis Services	10	8.0%

Consumer Satisfaction Survey (Based on 84 FY19 Surveys)



Client Demographics

Age	#	%	State Avg	Gender	#	%	State Avg
18-25	3	2%	11%	Male	66	54%	60%
26-34	17	14%	23%	Female 🔠	56	46%	40%
35-44	11	9%	▼ 22%	Transgender			0%
45-54	32	26%	20%				
55-64	48	39%	▲ 18%				
65+	11	9%	6%	Race	#	%	State Avg
				Black/African American	63	52%	17 %
Ethnicity	#	%	State Avg	White/Caucasian 🔃 📗	54	44%	▼ 62%
Non-Hispanic	97	80%	70%	Other	3	2%	▼ 13%
Hisp-Puerto Rican	16	13%	12%	Am. Indian/Native Alaskan	1	1%	1%
Hispanic-Other	8	7%	8%	Asian	1	1%	1%
Hispanic-Mexican	1	1%	1%	Multiple Races			1%
	1	170		Hawaiian/Other Pacific Islander			0%
Hispanic-Cuban			0%	Unknown			5%
Unknown			10%				
	Unique (Clients	State Avg	▲ > 10% Over State Avg	> 10% U	Inder St	cate Avg

Atlantic Park Apts 120-260

Inspirica Inc. (formerly St Luke's LifeWorks)

Mental Health - Case Management - Supportive Housing - Development

Connecticut Dept of Mental Health and Addiction Services Program Quality Dashboard

Reporting Period: July 2019 - March 2020 (Data as of Jul 15, 2020)

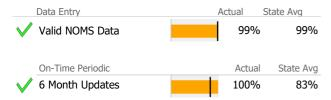
Program Activity

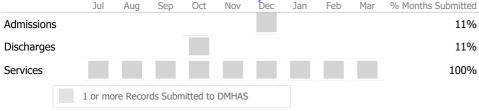
Measure	Actual	1 Yr Ago	Variance %	
Unique Clients	17	17	0%	
Admits	1	2	-50%	•
Discharges	1	1	0%	
Service Hours	782	736	6%	

Recovery

	National Recovery Measures (NOMS)	Actual % vs Goal %	Actual	Actual %	Goal %	State Avg	Actual vs Goal
V	Stable Living Situation		17	100%	85%	90%	15%
	Service Utilization						
		Actual % vs Goal %	Actual	Actual %	Goal %	State Avg	Actual vs Goal
V	Clients Receiving Services		16	100%	90%	96%	10%

Data Submission Quality







^{*} State Avg based on 66 Active Supportive Housing – Development Programs

Colony Apartments 120-261

Inspirica Inc. (formerly St Luke's LifeWorks)

Mental Health - Case Management - Supportive Housing - Development

Connecticut Dept of Mental Health and Addiction Services Program Quality Dashboard

Reporting Period: July 2019 - March 2020 (Data as of Jul 15, 2020)

Program Activity

Measure	Actual	1 Yr Ago	Variance %	
Unique Clients	19	17	12%	•
Admits	2	1	100%	•
Discharges	4	-		
Service Hours	429	986	-56%	•

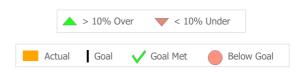
Recovery



Data Submission Quality

Data Entry	Actual	State Avg
✓ Valid NOMS Data	100%	99%
On-Time Periodic	Actua	State Avg
6 Month Updates	100%	83%





^{*} State Avg based on 66 Active Supportive Housing – Development Programs

Gilead CSP

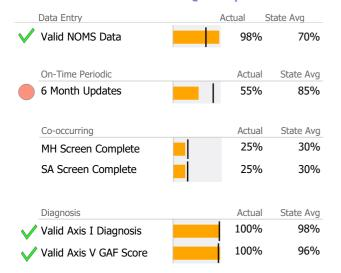
Inspirica Inc. (formerly St Luke's LifeWorks) Mental Health - Community Support - CSP Connecticut Dept of Mental Health and Addiction Services Program Quality Dashboard

Reporting Period: July 2019 - March 2020 (Data as of Jul 15, 2020)

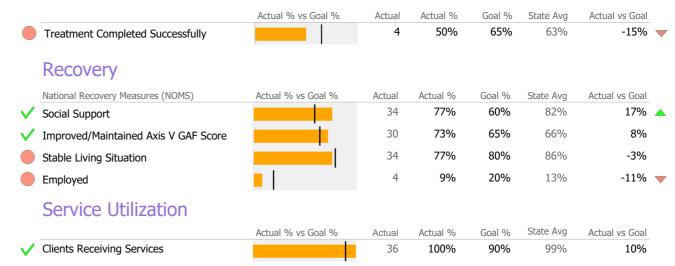
Program Activity

Measure	Actual	1 Yr Ago	Variance %	
Unique Clients	44	46	-4%	
Admits	4	14	-71%	•
Discharges	8	6	33%	•
Service Hours	1,299	1,259	3%	

Data Submission Quality



Discharge Outcomes







^{*} State Avg based on 36 Active CSP Programs

Gilead House 120-250

Inspirica Inc. (formerly St Luke's LifeWorks)

Mental Health - Residential Services - Supervised Apartments

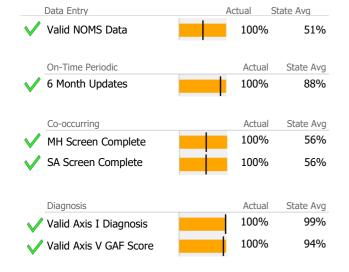
Connecticut Dept of Mental Health and Addiction Services Program Quality Dashboard

Reporting Period: July 2019 - March 2020 (Data as of Jul 15, 2020)

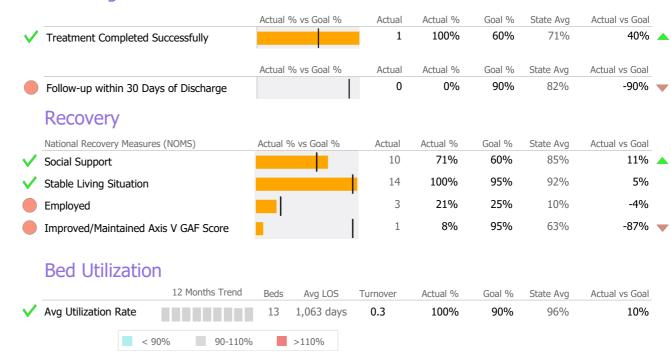
Program Activity

Measure	Actual	1 Yr Ago	Variance %	
Unique Clients	14	17	-18%	lacktriangle
Admits	1	5	-80%	•
Discharges	1	4	-75%	•
Bed Days	3,561	3,532	1%	

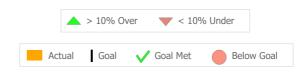
Data Submission Quality



Discharge Outcomes







^{*} State Avg based on 81 Active Supervised Apartments Programs

Gilead Jail Div Respite 120251

Inspirica Inc. (formerly St Luke's LifeWorks)

Forensic MH - Crisis Services - Respite Bed

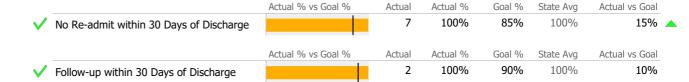
Connecticut Dept of Mental Health and Addiction Services Program Quality Dashboard

Reporting Period: July 2019 - March 2020 (Data as of Jul 15, 2020)

Program Activity

Measure	Actual	1 Yr Ago	Variance %	
Unique Clients	10	8	25%	•
Admits	7	6	17%	•
Discharges	7	6	17%	•
Bed Days	703	578	22%	•

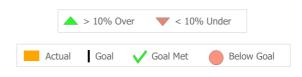
Discharge Outcomes



Bed Utilization







^{*} State Avg based on 4 Active Respite Bed Programs

McKinney Res. Aids 460832

Inspirica Inc. (formerly St Luke's LifeWorks)

Addiction - Residential Services - AIDS Residential

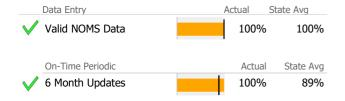
Connecticut Dept of Mental Health and Addiction Services Program Quality Dashboard

Reporting Period: July 2019 - March 2020 (Data as of Jul 15, 2020)

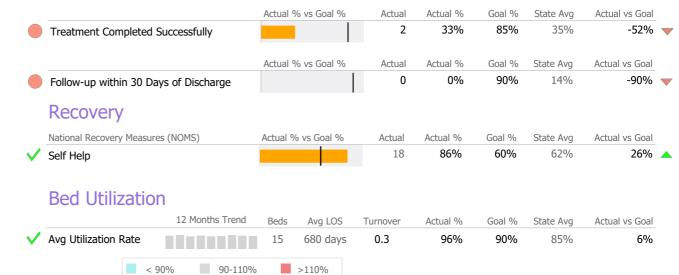
Program Activity

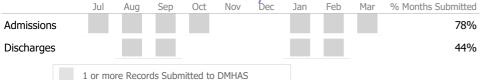
Measure	Actual	1 Yr Ago	Variance %	
Unique Clients	21	20	5%	
Admits	8	6	33%	•
Discharges	6	6	0%	
Bed Days	3,943	4,025	-2%	

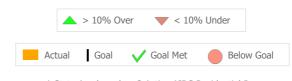
Data Submission Quality



Discharge Outcomes







^{*} State Avg based on 3 Active AIDS Residential Programs