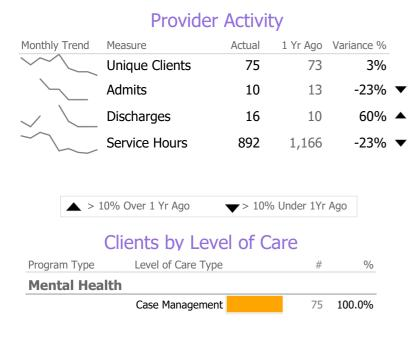
ImmaCare

Hartford, CT

Connecticut Dept of Mental Health and Addiction Services Provider Quality Dashboard

Reporting Period: July 2019 - March 2020 (Data as of Jul 15, 2020)





Client Demographics

Age	#	%	State Avg	Gender	#	%	State Avg
18-25	1	1%	11%	Male 🗾	61	81%	▲ 60%
26-34	2	3%	▼ 23%	Female 📒	14	19%	▼ 40%
35-44	6	8%	▼ 22%	Transgender			0%
45-54	21	29%	20%				
55-64	33	46%	▲ 18%				
65+	9	13%	6%	Race	#	%	State Avg
•				Black/African American	38	51%	▲ 17%
Ethnicity	#	%	State Avg	White/Caucasian 📒 📔	20	27%	▼ 62%
Non-Hispanic	51	68%	70%	Other 📕	16	21%	13%
Hisp-Puerto Rican	16	21%	12%	Unknown	1	1%	5%
Unknown	4	5%	10%	Am. Indian/Native Alaskan			1%
Hispanic-Other	3	4%	8%	Asian			1%
				Multiple Races			1%
Hispanic-Cuban	1	1%	0%	Hawaiian/Other Pacific Islander			0%
Hispanic-Mexican			1%				
	Unique C	lients	State Avg	▲ > 10% Over State Avg	> 10% L	Inder S	tate Avg

Casa Di Francisco ImmaCare

Connecticut Dept of Mental Health and Addiction Services

Program Quality Dashboard

Mental Health - Case Management - Supportive Housing - Development

Reporting Period: July 2019 - March 2020 (Data as of Jul 15, 2020)

Program Activity

Measure	Actual	1 Yr Ago	Variance %	
Unique Clients	26	23	13%	
Admits	2	1	100%	
Discharges	5	1	400%	
Service Hours	414	487	-15%	•

Data Submission Quality

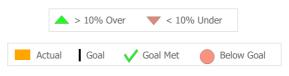


Data Submitted to Sep Oct Nov Dec Jan



Recovery

National Recovery Measures (NOMS)	Actual % vs Goal %	Actual	Actual %	Goal %	State Avg	Actual vs Goal	
Stable Living Situation		26	100%	85%	90%	15%	
Service Utilization							
	Actual % vs Goal %	Actual	Actual %	Goal %	State Avg	Actual vs Goal	
Clients Receiving Services		21	100%	90%	96%	10%	
	National Recovery Measures (NOMS) Stable Living Situation Service Utilization	National Recovery Measures (NOMS) Actual % vs Goal % Stable Living Situation Service Utilization Actual % vs Goal % Actual % vs Goal %	National Recovery Measures (NOMS) Actual % vs Goal % Actual Stable Living Situation 26 Service Utilization Actual % vs Goal % Actual	National Recovery Measures (NOMS) Actual % vs Goal % Actual Actual % Stable Living Situation 26 100% Service Utilization Actual % vs Goal % Actual %	National Recovery Measures (NOMS) Actual % vs Goal % Actual % Actual % Goal % Stable Living Situation 26 100% 85% Service Utilization Actual % vs Goal % Actual % Actual % Goal %	National Recovery Measures (NOMS) Actual % vs Goal % Actual Actual % Goal % State Avg Stable Living Situation 26 100% 85% 90% Service Utilization Actual % vs Goal % Actual % Goal % State Avg	National Recovery Measures (NOMS) Actual % vs Goal % Actual Actual % Goal % State Avg Actual vs Goal Stable Living Situation 26 100% 85% 90% 15% Service Utilization Actual % vs Goal % Actual % Actual % Goal % State Avg Actual vs Goal



* State Avg based on 66 Active Supportive Housing – Development Programs

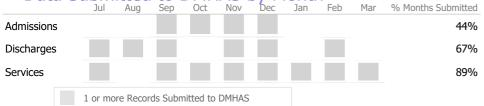
Program Activity

Measure	Actual	1 Yr Ago	Variance %
Unique Clients	17	19	-11% 🔻
Admits	7	9	-22% 🔻
Discharges	8	9	-11% 🔻
Service Hours	26	7	

Service Engagement



Data Submitted to DMHAS by Month



	> 10% 0	ver v < 10 ⁰	% Under	
Actual	Goal	🗸 Goal Met	Belov	w Goal

* State Avg based on 46 Active Outreach & Engagement Programs

Next Steps SuppHsgPilots629551

ImmaCare

Mental Health - Case Management - Supportive Housing - Scattered Site

Connecticut Dept of Mental Health and Addiction Services

Program Quality Dashboard

Reporting Period: July 2019 - March 2020 (Data as of Jul 15, 2020)

Program Activity

Measure	Actual	1 Yr Ago	Variance %
Unique Clients	32	31	3%
Admits	1	3	-67% 🔻
Discharges	3	-	
Service Hours	453	671	-33% 🔻

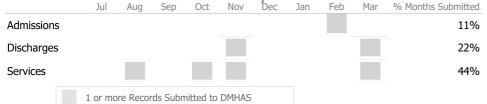
Recovery

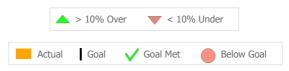
	National Recovery Measures (NOMS)	Actual % vs Goal %	Actual	Actual %	Goal %	State Avg	Actual vs Goal
\checkmark	Stable Living Situation		32	100%	85%	89%	15% 🔺
	Service Utilization						
		Actual % vs Goal %	Actual	Actual %	Goal %	State Avg	Actual vs Goal
\checkmark	Clients Receiving Services		29	100%	90%	96%	10%

Data Submission Quality



Data Submitted to DMHAS by Month





* State Avg based on 98 Active Supportive Housing – Scattered Site Programs