Homes for the Brave (ABRI)

Bridgeport, CT

Connecticut Dept of Mental Health and Addiction Services
Provider Quality Dashboard

Reporting Period: July 2019 - March 2020 (Data as of Jul 15, 2020)

Provider Activity Client Demographics 1 Yr Ago Variance % Monthly Trend Measure Actual Gender Age State Avg # State Avg **Unique Clients** 8 6 33% 🔺 18-25 8 100% 60% 11% Male 400% Admits 1 40% 26-34 1 13% ▼ 23% Female Discharges 3 200% 1 Transgender 0% 35-44 1 13% 22% 45-54 5 63% 20% Service Hours 55-64 1 13% 18% **Bed Days** 1,101 **-19%** ▼ 1,358 Race % State Avg 65+ 6% White/Caucasian 5 63% 62% **Ethnicity** Black/African American 17% 3 38% 🔺 State Avg > 10% Under 1Yr Ago ▲ > 10% Over 1 Yr Ago 88% 🔺 Am. Indian/Native Alaskan 1% Non-Hispanic 70% Asian 1% Hispanic-Other 1 13% 8% Clients by Level of Care Multiple Races 1% Hispanic-Cuban 0% Program Type Level of Care Type % Hawaiian/Other Pacific Islander 0% Hispanic-Mexican 1% 13% **Mental Health** Other Hisp-Puerto Rican 12% Unknown 5% 8 **Residential Services** 100.0% Unknown 10% Unique Clients | State Avg ▲ > 10% Over State Avg > 10% Under State Avg

Survey Data Not Available

Homes for the Brave 134-250

Homes for the Brave (ABRI)

Mental Health - Residential Services - Supervised Apartments

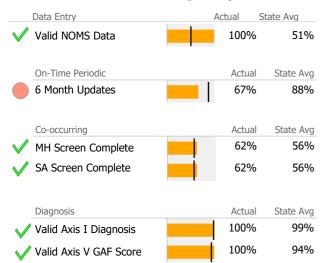
Connecticut Dept of Mental Health and Addiction Services Program Quality Dashboard

Reporting Period: July 2019 - March 2020 (Data as of Jul 15, 2020)

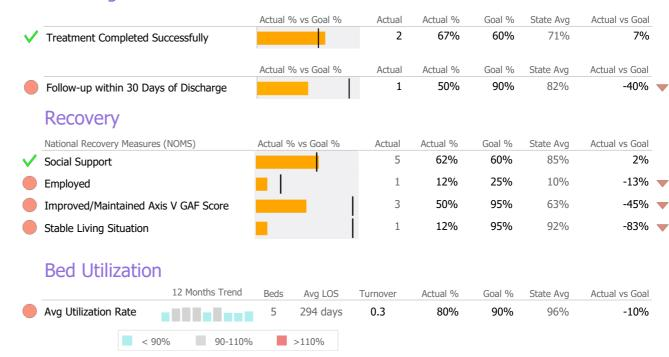
Program Activity

Measure	Actual	1 Yr Ago	Variance %	
Unique Clients	8	6	33%	•
Admits	5	1	400%	•
Discharges	3	1	200%	•
Bed Days	1,101	1,358	-19%	•

Data Submission Quality

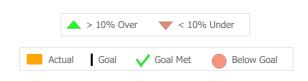


Discharge Outcomes



Data Submitted to DMHAS by Month





^{*} State Avg based on 81 Active Supervised Apartments Programs