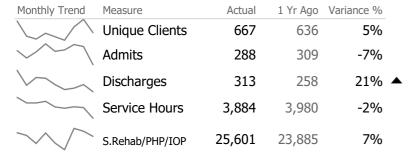
Fellowship Inc.

New Haven, CT

Connecticut Dept of Mental Health and Addiction Services Provider Quality Dashboard

Reporting Period: July 2019 - March 2020 (Data as of Jul 15, 2020)

Provider Activity





Clients by Level of Care

Program Type	Level of Care Type	#	%
Mental Healt	h		
	Social Rehabilitation	554	72.9%
	Employment Services	138	18.2%
	Education Support	51	6.7%
	Case Management	17	2.2%

Consumer Satisfaction Survey (Based on 325 FY19 Surveys)



Client Demographics

Age	#	%	State Avg	Gender	#	%	State Avg
18-25	50	7%	11%	Male	417	63%	60%
26-34	108	16%	23%	Female 🔀	248	37%	40%
35-44	132	20%	22%	Transgender			0%
45-54	158	24%	20%				
55-64	175	26%	18%				
65+	44	7%	6%	Race	#	%	State Avg
				White/Caucasian	317	48%	▼ 62%
Ethnicity	#	%	State Avg	Black/African American	284	43%	▲ 17%
Non-Hispanic	551	83%	1 70%	Other	46	7%	13%
Hispanic-Other	50	7%	8%	Unknown	10	1%	5%
Hisp-Puerto Rican	50	7%	12%	Asian	4	1%	1%
Unknown	14	2%	10%	Hawaiian/Other Pacific Islander	4	1%	0%
•				Am. Indian/Native Alaskan	2	0%	1%
Hispanic-Cuban	1	0%	0%	Multiple Races			1%
Hispanic-Mexican	1	0%	1%	'			
,							
	Unique C	lients	State Avg	▲ > 10% Over State Avg	▼ > 10% U	Jnder S	tate Avg

CJI Supported Employment

Fellowship Inc.

Mental Health - Employment Services - Employment Services

Connecticut Dept of Mental Health and Addiction Services Program Quality Dashboard

Reporting Period: July 2019 - March 2020 (Data as of Jul 15, 2020)

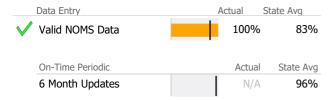
Program Activity

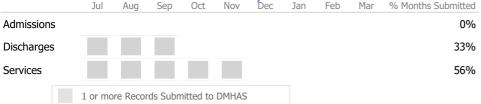
Measure	Actual	1 Yr Ago	Variance %	
Unique Clients	29	59	-51%	▼
Admits	-	32	-100%	•
Discharges	29	19	53%	•
Service Hours	107	696	-85%	•

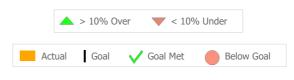
Recovery

	National Recovery Measures (NOMS)	Actual % vs Goal %	Actual	Actual %	Goal %	State Avg	Actual vs Goal
/	Employed		11	38%	35%	43%	3%
	Service Utilization						
		Actual % vs Goal %	Actual	Actual %	Goal %	State Avg	Actual vs Goal
	Clients Receiving Services		N/A	N/A	90%	96%	N/A

Data Submission Quality







^{*} State Avg based on 42 Active Employment Services Programs

Fellowship Inn Homeless Voc Srvs 907271

Fellowship Inc.

Mental Health - Employment Services - Employment Services

Connecticut Dept of Mental Health and Addiction Services Program Quality Dashboard

90%

96%

10%

Reporting Period: July 2019 - March 2020 (Data as of Jul 15, 2020)

Program Activity

Measure	Actual	1 Yr Ago	Variance %	
Unique Clients	23	12	92%	•
Admits	11	4	175%	•
Discharges	14	4	250%	•
Service Hours	595	292	104%	•

Recovery

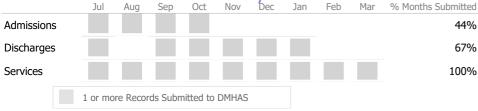
Clients Receiving Services

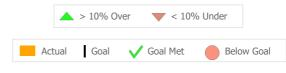


Data Submission Quality

Data Entry	Actual	State Avg
✓ Valid NOMS Data	98%	83%
On-Time Periodic	Actua	al State Avg
6 Month Updates	100%	6 96%

Data Submitted to DMHAS by Month





^{*} State Avg based on 42 Active Employment Services Programs

9

100%

Fellowship Inn Soc.Rehab907282

Fellowship Inc.

Mental Health - Social Rehabilitation - Social Rehabilitation

Connecticut Dept of Mental Health and Addiction Services Program Quality Dashboard

Reporting Period: July 2019 - March 2020 (Data as of Jul 15, 2020)

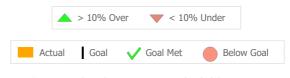
Program Activity

Measure	Actual	1 Yr Ago	Variance %	
Unique Clients	169	131	29% 🔺	
Admits	119	105	13% 🔺	
Discharges	96	74	30% 🔺	
Social Rehab/PHP/IOP	5,639	4,676	21% 🔺	

Service Utilization



200	00011				17 10	\sim , .				
	Jul	Aug	Sep	Oct	Nov	Dec	Jan	Feb	Mar	% Months Submitted
Admissions										100%
Discharges										100%
Services										100%
	1 or n	nore Recor	ds Sul	omitted t	o DMHA	S				



^{*} State Avg based on 33 Active Social Rehabilitation Programs

Next Step, Supp Housing 907-551

Fellowship Inc.

Mental Health - Case Management - Supportive Housing - Scattered Site

Connecticut Dept of Mental Health and Addiction Services Program Quality Dashboard

90%

96%

10%

Reporting Period: July 2019 - March 2020 (Data as of Jul 15, 2020)

Program Activity

Measure	Actual	1 Yr Ago	Variance %
Unique Clients	9	9	0%
Admits	1	-	
Discharges	-	-	
Service Hours	508	535	-5%

Recovery

Clients Receiving Services



Data Submission Quality



Data Submitted to DMHAS by Month





^{*} State Avg based on 98 Active Supportive Housing – Scattered Site Programs

9

100%

Next Steps SupportiveHsg907553

Fellowship Inc.

Mental Health - Case Management - Supportive Housing - Development

Connecticut Dept of Mental Health and Addiction Services Program Quality Dashboard

90%

96%

10%

Reporting Period: July 2019 - March 2020 (Data as of Jul 15, 2020)

Program Activity

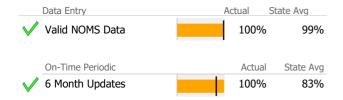
Measure	Actual	1 Yr Ago	Variance %
Unique Clients	8	8	0%
Admits	1	-	
Discharges	-	-	
Service Hours	460	527	-13% 🔻

Recovery

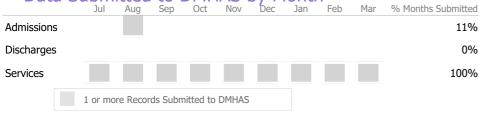
Clients Receiving Services



Data Submission Quality



Data Submitted to DMHAS by Month





^{*} State Avg based on 66 Active Supportive Housing – Development Programs

8

100%

Social Rehab 907-281

Fellowship Inc.

Mental Health - Social Rehabilitation - Social Rehabilitation


Connecticut Dept of Mental Health and Addiction Services Program Quality Dashboard

Reporting Period: July 2019 - March 2020 (Data as of Jul 15, 2020)

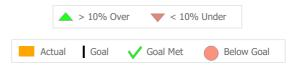
Program Activity

Measure	Actual	1 Yr Ago	Variance %	
Unique Clients	412	408	1%	
Admits	100	116	-14%	•
Discharges	114	103	11%	•
Social Rehab/PHP/IOP Days	19,962	19,209	4%	

Service Utilization



	Jul	Aug	Sep	Oct	Nov	Dec	Jan	Feb	Mar	% Months Submitted
Admissions	5									100%
Discharges										100%
Services										100%
	1 or n	nore Recor	ds Subn	nitted to	DMHAS					



^{*} State Avg based on 33 Active Social Rehabilitation Programs

Supported Educ - Reg 2 907276

Fellowship Inc.

Mental Health - Education Support - Education Support

Connecticut Dept of Mental Health and Addiction Services Program Quality Dashboard

Reporting Period: July 2019 - March 2020 (Data as of Jul 15, 2020)

Program Activity

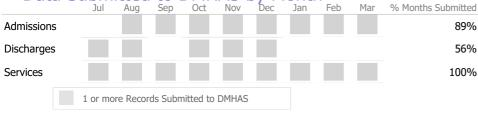
Measure	Actual	1 Yr Ago	Variance %	
Unique Clients	51	48	6%	
Admits	15	11	36%	•
Discharges	12	17	-29%	•
Service Hours	702	777	-10%	

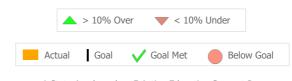
Recovery



Data Submission Quality

Data Entry	Actua	5	State Avg
✓ Valid NOMS Data	g	99%	99%
On-Time Periodic	A	ctual	State Avg
√ 6 Month Updates	9	96%	95%





^{*} State Avg based on 5 Active Education Support Programs

Vocational Services 907-270

Fellowship Inc.

Mental Health - Employment Services - Employment Services

Connecticut Dept of Mental Health and Addiction Services Program Quality Dashboard

Reporting Period: July 2019 - March 2020 (Data as of Jul 15, 2020)

Program Activity

Measure	Actual	1 Yr Ago	Variance %
Unique Clients	104	95	9%
Admits	41	41	0%
Discharges	48	41	17% 🔺
Service Hours	1,512	1,154	31% 🔺

Recovery



Data Submission Quality

Data Entry	Actual	State Avg
✓ Valid NOMS Data	999	% 83%
On-Time Periodic	Actu	al State Avg
6 Month Updates	919	% 96%

	Jul	Aug	Sep	Oct	Nov	Dec	Jan	Feb	Mar	% Months Submitted
Admissions										89%
Discharges										100%
Services										100%
	1 or	more Reco	ords Subi	mitted to	DMHAS	5				



^{*} State Avg based on 42 Active Employment Services Programs