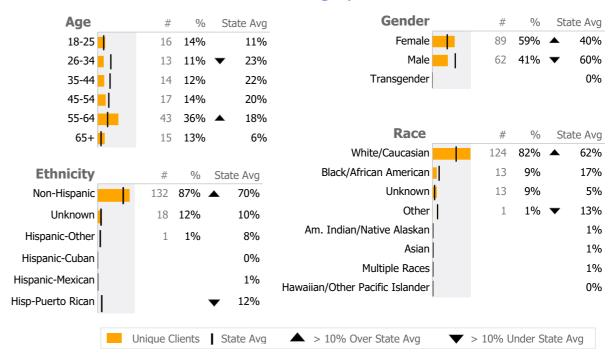
Reporting Period: July 2019 - March 2020 (Data as of Jul 15, 2020)

D	4.1	A 11 11
Prov	/IAPr	Activity
1 1 0 0	luci	ACTIVITY

Monthly Trend	Measure	Actual	1 Yr Ago	Variance %	
	Unique Clients	151	212	-29%	•
	Admits		98	-100%	•
	Discharges		66	-100%	•
	Service Hours		-		



Client Demographics



Survey Data Not Available

TRED 517-280

EdAdvance

Mental Health - Recovery Support - Transportation

Connecticut Dept of Mental Health and Addiction Services Program Quality Dashboard

Reporting Period: July 2019 - March 2020 (Data as of Jul 15, 2020)

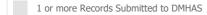
Program Activity

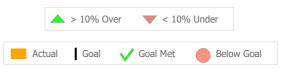
Measure	Actual	1 Yr Ago	Variance %	
Unique Clients	151	212	-29%	•
Admits	-	98	-100%	•
Discharges	-	66	-100%	•

Data Submitted to DMHAS by Month Jul Aug Sep Oct Nov Dec Jan Feb Mar % Months Submitted

Admissions

One of the property of the propert





^{*} State Avg based on 2 Active Transportation Programs