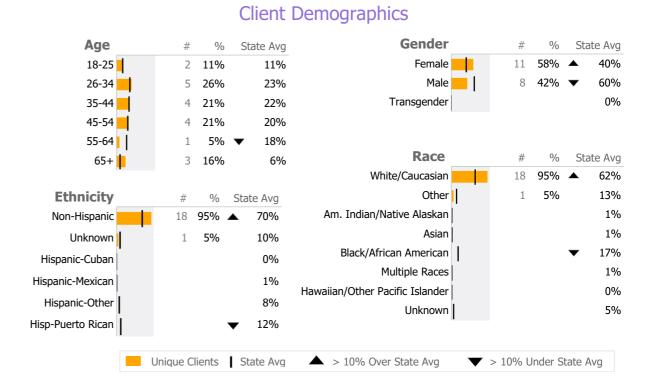
Day Kimball Hospital

Putnam, CT

Connecticut Dept of Mental Health and Addiction Services Provider Quality Dashboard

Reporting Period: July 2019 - March 2020 (Data as of Jul 15, 2020)

Provider Activity Monthly Trend 1 Yr Ago Variance % Measure Actual **Unique Clients** 19 10 90% 🔺 7 -30% ▼ Admits 10 Discharges Service Hours ▲ > 10% Over 1 Yr Ago > 10% Under 1Yr Ago Clients by Level of Care Program Type Level of Care Type % **Mental Health** Case Management 19 100.0%



Survey Data Not Available

Clinical Case Management

Day Kimball Hospital

Mental Health - Case Management - Standard Case Management

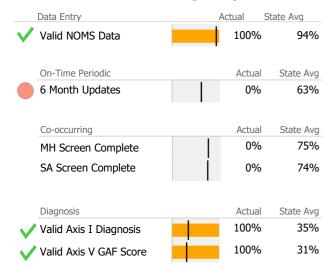
Connecticut Dept of Mental Health and Addiction Services Program Quality Dashboard

Reporting Period: July 2019 - March 2020 (Data as of Jul 15, 2020)

Program Activity

Measure	Actual	1 Yr Ago	Variance %	
Unique Clients	19	10	90%	•
Admits	7	10	-30%	•
Discharges	-	-		
Service Hours	_	_		

Data Submission Quality

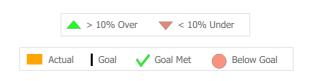


Discharge Outcomes

		Actual % vs Goal %	Actual	Actual %	Goal %	State Avg	Actual vs Goal	
	Treatment Completed Successfully		N/A	N/A	50%	57%	N/A	
	Recovery							
	National Recovery Measures (NOMS)	Actual % vs Goal %	Actual	Actual %	Goal %	State Avg	Actual vs Goal	
/	Social Support		19	100%	60%	71%	40%	_
/	Stable Living Situation		18	95%	80%	76%	15%	_
	Employed	<u>.</u>	1	5%	20%	12%	-15%	
	Service Utilization							
		Actual % vs Goal %	Actual	Actual %	Goal %	State Avg	Actual vs Goal	
	Clients Receiving Services		0	0%	90%	83%	N/A	

Data Submitted to DMHAS by Month Sep Oct Nov Dec Jan Feb





^{*} State Avg based on 24 Active Standard Case Management Programs