Catholic Charities of Fairfield County Inc.

Bridgeport, CT

Connecticut Dept of Mental Health and Addiction Services Provider Quality Dashboard

Reporting Period: July 2019 - March 2020 (Data as of Jul 15, 2020)

Provider Activity

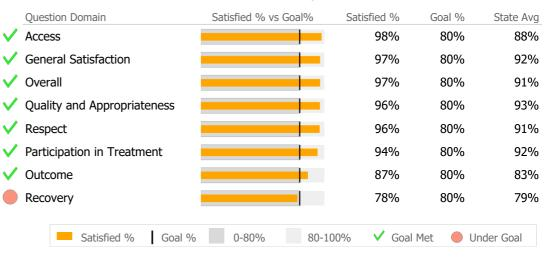




Clients by Level of Care

Program Type	Level of Care Type	#	%
Mental Health	1		
	Social Rehabilitation	339	49.3%
	Case Management	199	29.0%
	Community Support	149	21.7%

Consumer Satisfaction Survey (Based on 86 FY19 Surveys)



Client Demographics

Age	#	%	State Avg	Gender	#	%	State Avg
18-25	26	4%	11%	Male	350	59%	60%
26-34	79	13%	23%	Female	246	41%	40%
35-44	104	18%	22%	Transgender			0%
45-54	142	24%	20%				
55-64	172	29%	▲ 18%				
65+	67	11%	6%	Race	#	%	State Avg
				White/Caucasian	413	69%	62%
Ethnicity	#	%	State Avg	Black/African American	92	15%	17%
Non-Hispanic	506	85%	▲ 70%	Other O	62	10%	13%
Hispanic-Other	44	7%	8%	Asian	12	2%	1%
Hisp-Puerto Rican	33	6%	12%	Am. Indian/Native Alaskan	8	1%	1%
Unknown	6	1%	10%	Multiple Races	4	1%	1%
				Unknown	4	1%	5%
Hispanic-Mexican	5	1%	1%	Hawaiian/Other Pacific Islander	1	0%	0%
Hispanic-Cuban	2	0%	0%				
	Unique (Clients	State Avg	▲ > 10% Over State Avg	> 10% L	Inder St	ate Avg

CCR/FUSE

Catholic Charities of Fairfield County Inc.

Mental Health - Case Management - Supportive Housing - Development

Connecticut Dept of Mental Health and Addiction Services Program Quality Dashboard

Reporting Period: July 2019 - March 2020 (Data as of Jul 15, 2020)

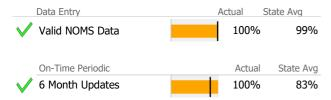
Program Activity

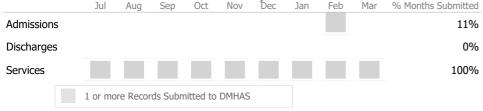
Measure	Actual	1 Yr Ago	Variance %	
Unique Clients	8	10	-20%	▼
Admits	1	-		
Discharges	-	-		
Service Hours	182	189	-4%	

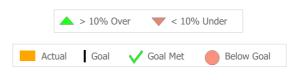
Recovery

	National Recovery Measures (NOMS)	Actual % vs Goal %	Actual	Actual %	Goal %	State Avg	Actual vs Goal
	Stable Living Situation		6	75%	85%	90%	-10%
	Service Utilization						
		Actual % vs Goal %	Actual	Actual %	Goal %	State Avg	Actual vs Goal
/	Clients Receiving Services		8	100%	90%	96%	10%

Data Submission Quality







^{*} State Avg based on 66 Active Supportive Housing – Development Programs

Community Support 502285

Catholic Charities of Fairfield County Inc.

Mental Health - Community Support - CSP


Connecticut Dept of Mental Health and Addiction Services Program Quality Dashboard

Reporting Period: July 2019 - March 2020 (Data as of Jul 15, 2020)

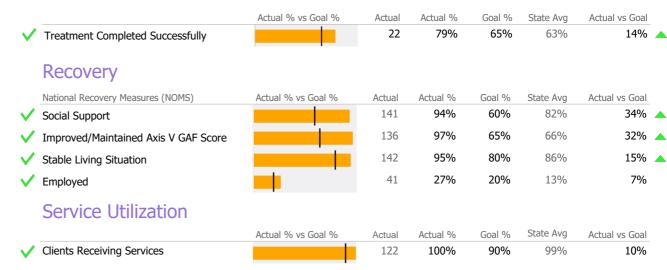
Program Activity

Measure	Actual	1 Yr Ago	Variance %	
Unique Clients	149	156	-4%	
Admits	19	29	-34% 🔻	7
Discharges	28	33	-15%	7
Service Hours	4,595	4,875	-6%	

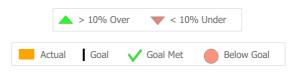
Data Submission Quality



Discharge Outcomes







^{*} State Avg based on 36 Active CSP Programs

Conger Program Next Step502562

Catholic Charities of Fairfield County Inc.

Mental Health - Case Management - Supportive Housing - Scattered Site

Connecticut Dept of Mental Health and Addiction Services Program Quality Dashboard

90%

96%

10%

Reporting Period: July 2019 - March 2020 (Data as of Jul 15, 2020)

Program Activity

Measure	Actual	1 Yr Ago	Variance %	
Unique Clients	9	16	-44% 🔻	•
Admits	-	-		
Discharges	-	7	-100% 🔻	•
Service Hours	166	394	-58% 🔻	•

Recovery

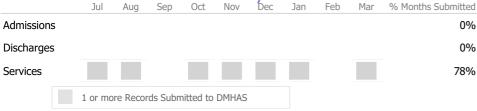
Clients Receiving Services

	National Recovery Measures (NOMS)	Actual % vs Goal %	Actual	Actual %	Goal %	State Avg	Actual vs Goal	
\	Stable Living Situation		9	100%	85%	89%	15%	
	Service Utilization							
		Actual % vs Goal %	Actual	Actual %	Goal %	State Avg	Actual vs Goal	

Data Submission Quality

Data Entry	Actual	State Avg
✓ Valid NOMS Data	100%	% 90%
On-Time Periodic	Actu	al State Avg
6 Month Updates	899	% 91%

Data Submitted to DMHAS by Month





^{*} State Avg based on 98 Active Supportive Housing – Scattered Site Programs

9

100%

FUSE 502557

Catholic Charities of Fairfield County Inc.

Mental Health - Case Management - Supportive Housing - Scattered Site

Connecticut Dept of Mental Health and Addiction Services Program Quality Dashboard

Goal %

State Avg

Actual vs Goal

Reporting Period: July 2019 - March 2020 (Data as of Jul 15, 2020)

Actual %

Actual 31

Program Activity

Measure	Actual	1 Yr Ago	Variance %	
Unique Clients	35	36	-3%	
Admits	-	4	-100%	•
Discharges	2	2	0%	
Service Hours	650	531	23%	_

Recovery

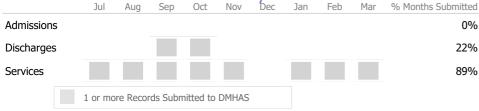
National Recovery Measures (NOMS)

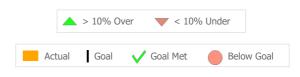
Stable Living Situation		31	89%	85%	89%	4%
Service Utilization						
	Actual % vs Goal %	Actual	Actual %	Goal %	State Avg	Actual vs Goal
✓ Clients Receiving Services		33	100%	90%	96%	10%

Actual % vs Goal %

Data Submission Quality

Data Entry	Actual	State Avg
✓ Valid NOMS Data	99%	6 90%
On-Time Periodic	Actua	al State Avg
6 Month Updates	76%	6 91%





^{*} State Avg based on 98 Active Supportive Housing – Scattered Site Programs

Grass Plain St. HOT 502-294

Catholic Charities of Fairfield County Inc.

Mental Health - Case Management - Outreach & Engagement

Connecticut Dept of Mental Health and Addiction Services Program Quality Dashboard

Reporting Period: July 2019 - March 2020 (Data as of Jul 15, 2020)

Program Activity

Measure	Actual	1 Yr Ago	Variance %
Unique Clients	37	42	-12% ▼
Admits	23	18	28% 🔺
Discharges	8	19	-58% ▼
Service Hours	216	241	-10%

Service Engagement



	Jul	Aug	Sep	Oct	Nov	Dec	Jan	Feb	Mar	% Months Submitted
Admissions										78%
Discharges										67%
Services										100%
	1 or mo	ore Recor	ds Subr	nitted to	DMHAS					



^{*} State Avg based on 46 Active Outreach & Engagement Programs

HUD BOS - 134

Catholic Charities of Fairfield County Inc.

Mental Health - Case Management - Supportive Housing - Scattered Site

Connecticut Dept of Mental Health and Addiction Services
Program Quality Dashboard

Reporting Period: July 2019 - March 2020 (Data as of Jul 15, 2020)

Program Activity

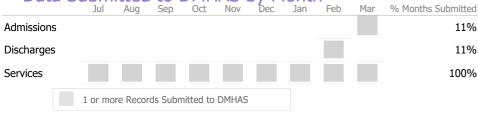
Measure	Actual	1 Yr Ago	Variance %	
Unique Clients	10	8	25%	•
Admits	2	1	100%	•
Discharges	1	1	0%	
Service Hours	125	119	5%	

Recovery

National Recovery Measures (NOMS)	Actual % vs Goal %	Actual	Actual %	Goal %	State Avg	Actual vs Goal	
Stable Living Situation		7	70%	85%	89%	-15%	~
Service Utilization							
	Actual % vs Goal %	Actual	Actual %	Goal %	State Avg	Actual vs Goal	
Clients Receiving Services		8	89%	90%	96%	-1%	

Data Submission Quality







^{*} State Avg based on 98 Active Supportive Housing – Scattered Site Programs

New Heights Soc Re 502-280

Catholic Charities of Fairfield County Inc.

Mental Health - Social Rehabilitation - Social Rehabilitation

Connecticut Dept of Mental Health and Addiction Services Program Quality Dashboard

Reporting Period: July 2019 - March 2020 (Data as of Jul 15, 2020)

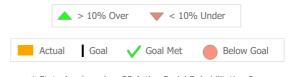
Program Activity

Measure	Actual	1 Yr Ago	Variance %	
Unique Clients	339	311	9%	
Admits	70	80	-13%	•
Discharges	105	67	57%	•
Social Rehab/PHP/IOP	5,277	5,524	-4%	

Service Utilization



		Jul	Aug	Sep	Oct	Nov	Dec	Jan	Feb	Mar	% Months Submitted
Admissions	5										100%
Discharges											44%
Services											100%
	10	or moi	re Recor	ds Subm	itted to	DMHAS					



^{*} State Avg based on 33 Active Social Rehabilitation Programs

Next Steps Supportive Hsg, Bridgeport

Catholic Charities of Fairfield County Inc.

Mental Health - Case Management - Supportive Housing - Development

Connecticut Dept of Mental Health and Addiction Services Program Quality Dashboard

Reporting Period: July 2019 - March 2020 (Data as of Jul 15, 2020)

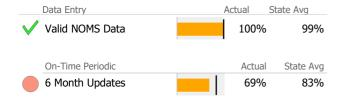
Program Activity

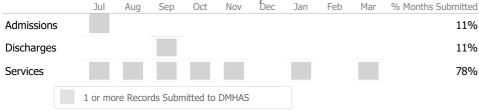
Measure	Actual	1 Yr Ago	Variance %	
Unique Clients	17	18	-6%	
Admits	1	1	0%	
Discharges	1	3	-67%	•
Service Hours	275	78		


Recovery



Data Submission Quality







^{*} State Avg based on 66 Active Supportive Housing – Development Programs

PATH - CM - Outreach and Eng

Catholic Charities of Fairfield County Inc.

Mental Health - Case Management - Outreach & Engagement

Connecticut Dept of Mental Health and Addiction Services Program Quality Dashboard

Reporting Period: July 2019 - March 2020 (Data as of Jul 15, 2020)

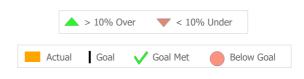
Program Activity

Measure	Actual	1 Yr Ago	Variance %	
Unique Clients	78	61	28%	•
Admits	46	20	130%	•
Discharges	14	27	-48%	•
Service Hours	474	349	36%	•

Service Engagement



Data	Jul	Aug	Sep	Oct	Nov	Dec	Jan	Feb	Mar	% Months Submitted
Admissions										100%
Discharges										67%
Services										100%
	1 or m	ore Record	ds Sub	mitted t	o DMHA	\S				



^{*} State Avg based on 46 Active Outreach & Engagement Programs

PILOTS Scattered Site 502-553

Catholic Charities of Fairfield County Inc.

Mental Health - Case Management - Supportive Housing - Scattered Site

Connecticut Dept of Mental Health and Addiction Services Program Quality Dashboard

90%

96%

10%

Reporting Period: July 2019 - March 2020 (Data as of Jul 15, 2020)

Program Activity


Measure	Actual	1 Yr Ago	Variance %
Unique Clients	7	7	0%
Admits	-	-	
Discharges	4	-	
Service Hours	77	195	-61% 🔻

Recovery

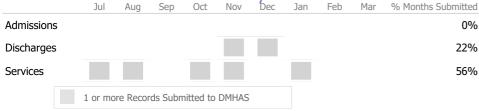
Clients Receiving Services



Data Submission Quality



Data Submitted to DMHAS by Month





^{*} State Avg based on 98 Active Supportive Housing – Scattered Site Programs

3

100%