
Connecticut Dept of Mental Health and Addiction Services
Provider Quality Dashboard

Reporting Period: July 2019 - March 2020 (Data as of Jul 15, 2020)

Provider Activity





Clients by Level of Care

Program Type	Level of Care Type		#	%
Forensic SA				
Forer	nsics Community-based	8	332	51.4%
Addiction				
	Case Management	5	527	32.6%
	Outpatient	2	234	14.5%
Mental Healt	h			
	Case Management		25	1.5%

Consumer Satisfaction Survey (Based on 215 FY19 Surveys)



Client Demographics

Age	#	%	State Avg	Gender	#	%	State Avg
18-25	235	15%	11%	Male	1,042	66%	60%
26-34	393	25%	23%	Female	532	34%	40%
35-44	383	24%	22%	Transgender			0%
45-54	280	18%	20%				
55-64	214	14%	18%				
65+	67	4%	6%	Race	#	%	State Avg
				Other 📙	501	32%	13 %
Ethnicity	#	%	State Avg	White/Caucasian 📙 📗	497	32%	▼ 62%
Non-Hispanic	581	37%	▼ 70%	Black/African American 📙	477	30%	17 %
Hisp-Puerto Rican	578	37%	1 2%	Unknown	80	5%	5%
Unknown	201	13%	10%	Asian	15	1%	1%
Hispanic-Other	176	11%	8%	Am. Indian/Native Alaskan	2	0%	1%
•				Hawaiian/Other Pacific Islander	2	0%	0%
Hispanic-Mexican	32	2%	1%	Multiple Races			1%
Hispanic-Cuban	6	0%	0%	•			
	Unique C	lients	State Avg	▲ > 10% Over State Avg	> 10% \	Jnder St	tate Avg

Cathedral Green Next Steps Supportive Hsg 551

Catholic Charities - Inst for the Hispanic Family

Mental Health - Case Management - Supportive Housing - Development

Connecticut Dept of Mental Health and Addiction Services Program Quality Dashboard

Reporting Period: July 2019 - March 2020 (Data as of Jul 15, 2020)

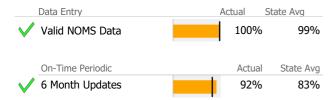
Program Activity

Measure	Actual	1 Yr Ago	Variance %
Unique Clients	15	14	7%
Admits	1	-	
Discharges	1	-	
Service Hours	238	154	55% 🔺

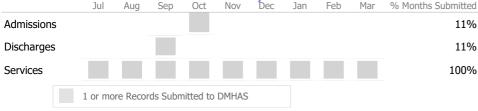
Recovery

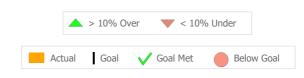
V	Clients Receiving Services		14	100%	90%	96%	10%
		Actual % vs Goal %	Actual	Actual %	Goal %	State Avg	Actual vs Goal
	Service Utilization						
/	Stable Living Situation		14	93%	85%	90%	8%
	National Recovery Measures (NOMS)	Actual % vs Goal %	Actual	Actual %	Goal %	State Avg	Actual vs Goal

Data Submission Quality



Data Submitted to DMHAS by Month Sep Oct Nov Dec Jan Feb





^{*} State Avg based on 66 Active Supportive Housing – Development Programs

Hispanic Alcohol Program 630200

Catholic Charities - Inst for the Hispanic Family Addiction - Outpatient - Standard Outpatient Connecticut Dept of Mental Health and Addiction Services Program Quality Dashboard

Reporting Period: July 2019 - March 2020 (Data as of Jul 15, 2020)

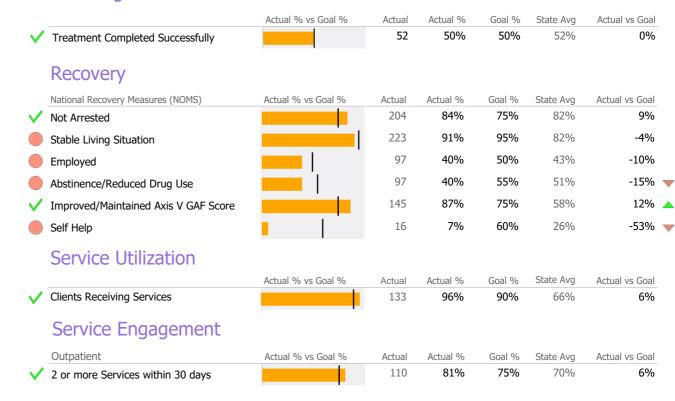
Program Activity

Measure	Actual	1 Yr Ago	Variance %	
Unique Clients	234	234	0%	
Admits	139	161	-14%	•
Discharges	105	130	-19%	•
Service Hours	1,359	1,276	7%	

Data Submission Quality

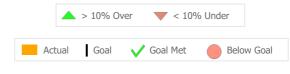
Data Entry	Actual S	tate Avg
✓ Valid NOMS Data	95%	91%
✓ Valid TEDS Data	94%	90%
On-Time Periodic	Actual	State Avg
✓ 6 Month Updates	53%	20%
Co-occurring	Actual	State Avg
✓ MH Screen Complete	98%	88%
SA Screen Complete	97%	98%
Diagnosis	Actual	State Avg
✓ Valid Axis I Diagnosis	100%	99%
✓ Valid Axis V GAF Score	100%	98%

Discharge Outcomes



Data Submitted to DMHAS by Month





^{*} State Avg based on 115 Active Standard Outpatient Programs

Latino Outreach Hartford 630296

Catholic Charities - Inst for the Hispanic Family

Addiction - Case Management - Outreach & Engagement

Connecticut Dept of Mental Health and Addiction Services Program Quality Dashboard

Reporting Period: July 2019 - March 2020 (Data as of Jul 15, 2020)

Program Activity

Measure	Actual	1 Yr Ago	Variance %	
Unique Clients	527	426	24%	•
Admits	175	235	-26%	•
Discharges	528	170	211%	•
Service Hours	391	814	-52%	•

Service Engagement



Data Submitted to DMHAS by Month

	Jul	Aug	Sep	Oct	Nov	Dec	Jan	Feb	Mar	% Months Submitted
Admissions										67%
Discharges										78%
Services										67%
	1 or m	ore Recor	ds Subr	mitted to	DMHAS					



^{*} State Avg based on 21 Active Outreach & Engagement Programs

PTIP Hartford 630705

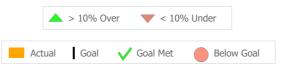
Catholic Charities - Inst for the Hispanic Family Forensic SA - Forensics Community-based - Pre-trial Intervention Programs Connecticut Dept of Mental Health and Addiction Services Program Quality Dashboard

Reporting Period: July 2019 - March 2020 (Data as of Jul 15, 2020)

Program Activity

Measure	Actual	1 Yr Ago	Variance %
Unique Clients	832	847	-2%
Admits	520	496	5%
Discharges	586	538	9%

Data	Subm	itted	to	DMH	AS b	оу М	onth	1		
	Jul	Aug	Sep	Oct	Nov	Dec	Jan	Feb	Mar	% Months Submitted
Admissions										100%
Discharges										100%
	1 or mo	re Recor	ds Subr	mitted to	DMHAS					



^{*} State Avg based on 16 Active Pre-trial Intervention Programs Programs

St. Francis Xavier

Catholic Charities - Inst for the Hispanic Family

Mental Health - Case Management - Supportive Housing - Development

Connecticut Dept of Mental Health and Addiction Services Program Quality Dashboard

Goal %

State Ava

Actual vs Goal

Reporting Period: July 2019 - March 2020 (Data as of Jul 15, 2020)

Actual %

Program Activity

Measure	Actual	1 Yr Ago	Variance %	
Unique Clients	10	10	0%	
Admits	-	1	-100%	•
Discharges	-	-		
Service Hours	119	147	-19%	•

Recovery

National Recovery Measures (NOMS)

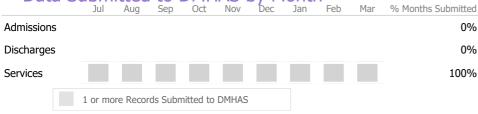
	1141101141 11000101 / 110404100 (110110)	/ totalai /0 /0 00 al /0	, ,,,,,,,,,,,,,,,,,,,,,,,,,,,,,,,,,,,,,	, ,,,,,,,,,,,,,,,,,,,,,,,,,,,,,,,,,,,,,	0001 70	0 0000 7 11 9	7100001 10 0001
	Stable Living Situation		8	80%	85%	90%	-5%
	Service Utilization						
		Actual % vs Goal %	Actual	Actual %	Goal %	State Avg	Actual vs Goal
V	Clients Receiving Services		9	90%	90%	96%	0%

Actual % vs Goal %

Data Submission Quality

Data Entry	Actual S	State Avg
Valid NOMS Data	N/A	99%
On-Time Periodic	Actual	State Avg
6 Month Updates	0%	83%

Data Submitted to DMHAS by Month





^{*} State Avg based on 66 Active Supportive Housing – Development Programs