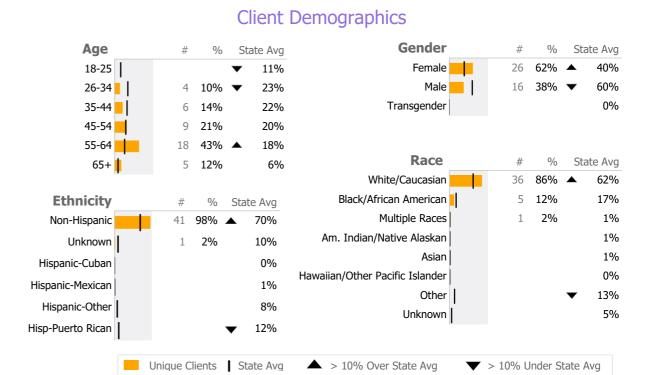
Reporting Period: July 2019 - March 2020 (Data as of Jul 15, 2020)

Provider Activity Actual 1 Yr Ago Variance % Monthly Trend Measure **Unique Clients** 42 47 -11% **▼** -50% ▼ Admits 1 2 Discharges 2 8 **-75%** ▼ Service Hours 1,189 5% S.Rehab/PHP/IOP 1,132 ▲ > 10% Over 1 Yr Ago > 10% Under 1Yr Ago Clients by Level of Care Program Type Level of Care Type % **Mental Health** 42 Social Rehabilitation 100.0%



Survey Data Not Available

Artreach 212-281

Artreach Inc.

Mental Health - Social Rehabilitation - Social Rehabilitation

Connecticut Dept of Mental Health and Addiction Services Program Quality Dashboard

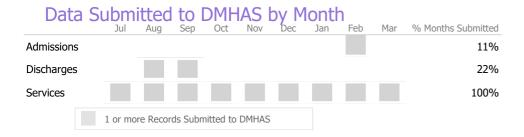
Reporting Period: July 2019 - March 2020 (Data as of Jul 15, 2020)

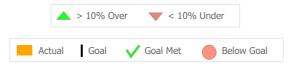
Program Activity

Measure	Actual	1 Yr Ago	Variance %
Unique Clients	42	47	-11% 🔻
Admits	1	2	-50% ▼
Discharges	2	8	-75% ▼
Social Rehab/PHP/IOP Days	1,189	1,132	5%

Service Utilization







^{*} State Avg based on 33 Active Social Rehabilitation Programs