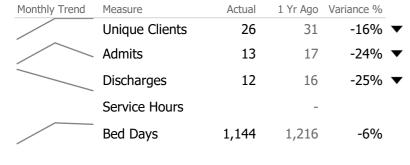
Connecticut Dept of Mental Health and Addiction Services Provider Quality Dashboard

Reporting Period: July 2019 - September 2019 (Data as of Dec 27, 2019)

# Provider Activity

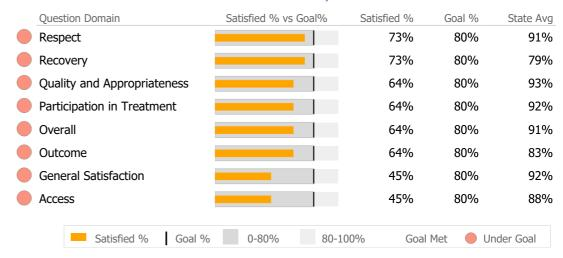




## Clients by Level of Care

Program Type	Level of Care Type	#	%
Addiction			
	Residential Services	26	100.0%

### Consumer Satisfaction Survey (Based on 11 FY19 Surveys)



## Client Demographics

Age		#	%	State Avg	Gender		#	%	State Avg
18-25 📙		4	15%	9%	Male		25	100%	<b>▲</b> 59%
26-34		8	31%	22%	Female				<b>▼</b> 41%
35-44		7	27%	21%	Transgender				0%
45-54		6	23%	20%					
55-64		1	4%	<b>▼</b> 20%					
65+				7%	Race		#	%	State Avg
					Black/African American	<u> </u>	11	42%	<b>▲</b> 16%
<b>Ethnicity</b>		#	%	State Avg	Other	ļ	6	23%	13%
Non-Hispanic		17	65%	71%	White/Caucasian		5	19%	<b>▼</b> 64%
Hisp-Puerto Rican	'	9	35%	<b>12</b> %	Unknown		4	15%	5%
Hispanic-Cuban				0%	Am. Indian/Native Alaskan				1%
Hispanic-Mexican				1%	Asian				1%
					Multiple Races				1%
Hispanic-Other				7%	Hawaiian/Other Pacific Islander				0%
Unknown				9%					
•									
	Uniqu	ue Cl	ients	State Avg	▲ > 10% Over State Avg	•	> 10% l	Jnder S	tate Avg

#### Men Home Htfd LTT 750225

Youth Challenge of CT Inc

Addiction - Residential Services - Intermediate/Long Term Res.Tx 3.5

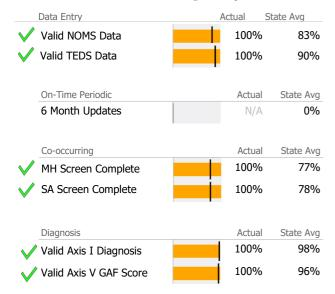
Connecticut Dept of Mental Health and Addiction Services Program Quality Dashboard

Reporting Period: July 2019 - September 2019 (Data as of Dec 27, 2019)

## **Program Activity**

Measure	Actual	1 Yr Ago	Variance %	
Unique Clients	26	31	-16%	•
Admits	13	17	-24%	•
Discharges	12	16	-25%	•
Bed Days	1,144	1,216	-6%	

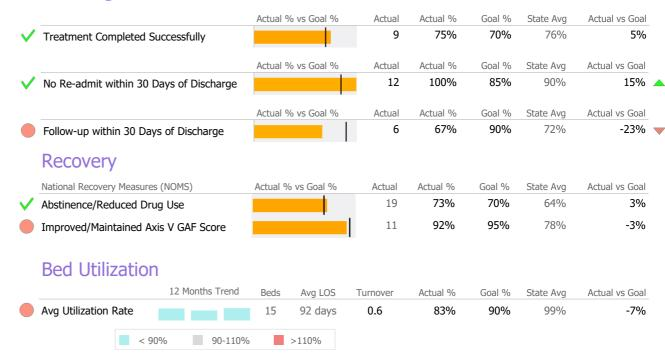
## **Data Submission Quality**

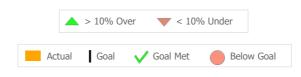


### Data Submitted to DMHAS by Month

		Jul	Aug	Sep	% Months Submitted
Admissions					100%
Discharges					100%
1 or more Records Submitted to DMHAS					

## **Discharge Outcomes**





<sup>\*</sup> State Avg based on 28 Active Intermediate/Long Term Res.Tx 3.5 Programs