
Reporting Period: July 2019 - September 2019 (Data as of Dec 27, 2019)

### **Provider Activity**





#### Clients by Level of Care

Addiction			
	Outpatient	26	100.0%

#### Consumer Satisfaction Survey (Based on 3 FY19 Surveys)



### **Client Demographics**

Age	#	%	St	tate Avg	Gender	#	%	State Avg
18-25 📙	3	14%		9%	Female	15	58%	<b>▲</b> 41%
26-34	3	14%		22%	Male 📒 📗	11	42%	<b>▼</b> 59%
35-44	2	10%	$\blacksquare$	21%	Transgender			0%
45-54	4	19%		20%				
55-64	7	33%	•	20%				
65+	2	10%		7%	Race	#	%	State Avg
•					White/Caucasian	23	88%	<b>▲</b> 64%
<b>Ethnicity</b>	#	%	Sta	te Avg	Black/African American	2	8%	16%
Non-Hispanic	23	88%	<b>_</b>	71%	Other	1	4%	13%
Hispanic-Other	2	8%		7%	Am. Indian/Native Alaskan			1%
Hisp-Puerto Rican	1	4%		12%	Asian			1%
Hispanic-Cuban				0%	Multiple Races			1%
·					Hawaiian/Other Pacific Islander			0%
Hispanic-Mexican				1%	Unknown			5%
Unknown				9%				
■ Unique Clients								

# Connecticut Dept of Mental Health and Addiction Services Program Quality Dashboard

Reporting Period: July 2019 - September 2019 (Data as of Dec 27, 2019)

## **Program Activity**

Measure	Actual	1 Yr Ago	Variance %	
Unique Clients	26	16	63%	•
Admits	11	9	22%	•
Discharges	4	2	100%	•
Service Hours	111	90	24%	•

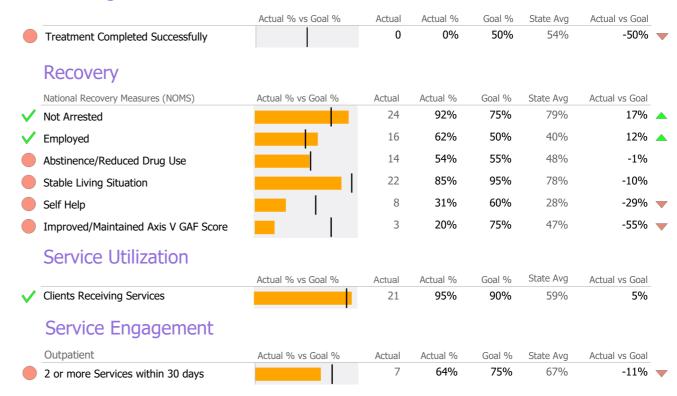
# **Data Submission Quality**

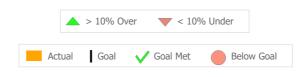
Data Entry	Actual	State Avg
✓ Valid NOMS Data	99%	6 92%
✓ Valid TEDS Data	100%	6 90%
On-Time Periodic	Actua	al State Avg
✓ 6 Month Updates	91%	6 31%
Co-occurring	Actua	al State Avg
✓ MH Screen Complete	100%	6 91%
✓ SA Screen Complete	100%	6 97%
Diagnosis	Actua	al State Avg
✓ Valid Axis I Diagnosis	100%	
✓ Valid Axis V GAF Score	100%	6 97%

#### Data Submitted to DMHAS by Month

		Jul	Aug	Sep	% Months Submitted	
Admissions					100%	
Discharges					67%	
Services					67%	
	1 or more Records Submitted to DMHAS					

### **Discharge Outcomes**





<sup>\*</sup> State Avg based on 113 Active Standard Outpatient Programs