Optimus Health Care-Bennett Behavioral Health

Stamford, CT

Connecticut Dept of Mental Health and Addiction Services Provider Quality Dashboard

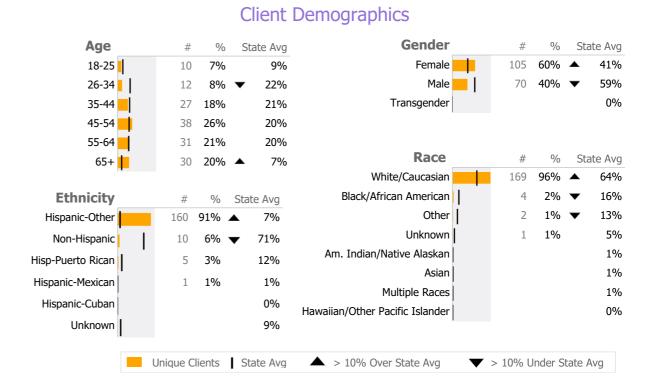
Reporting Period: July 2019 - September 2019 (Data as of Dec 27, 2019)

Provider Activity Monthly Trend Actual 1 Yr Ago Variance % Measure **Unique Clients** 176 180 -2% 17 -23% ▼ Admits 22 Discharges **-100%** ▼ 78 36% ▲ Service Hours 207 152 ▲ > 10% Over 1 Yr Ago > 10% Under 1Yr Ago Clients by Level of Care Program Type Level of Care Type % **Mental Health** Case Management 168 95.5% **Other**

Other

8

4.5%



Survey Data Not Available

Integrated Primary & BH Care - PIC

Optimus Health Care-Bennett Behavioral Health Other - Other - Integrated Primary Care Connecticut Dept of Mental Health and Addiction Services

Program Quality Dashboard

Reporting Period: July 2019 - September 2019 (Data as of Dec 27, 2019)

Program Activity

Measure	Actual	1 Yr Ago	Variance %
Unique Clients	8		
Admits	2	-	
Discharges	-	-	
Service Hours	_	_	

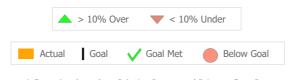
Data Submission Quality

Data Entry	Actual	State Avg

Co-occurring	Actual	State Avg
MH Screen Complete	0%	98%
✓ SA Screen Complete	100%	100%
Diagnosis	Actual	State Avg
✓ Valid Axis I Diagnosis	100%	90%
✓ Valid Axis V GAF Score	100%	90%

Data Submitted to DMHAS by Month

		Jul	Aug	Sep	% Months Submitted
Admissions	6				33%
Discharges	;				0%
Services					0%
		1 or mo	re Recor	ds Subr	nitted to DMHAS
2 5s.c . (ccords submitted to bi iii) to					



^{*} State Avg based on 6 Active Integrated Primary Care Programs

Outreach and Engagement Program 291

Optimus Health Care-Bennett Behavioral Health

Mental Health - Case Management - Outreach & Engagement

Connecticut Dept of Mental Health and Addiction Services Program Quality Dashboard

Reporting Period: July 2019 - September 2019 (Data as of Dec 27, 2019)

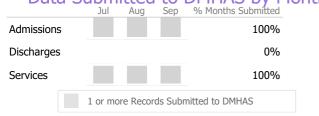
Program Activity

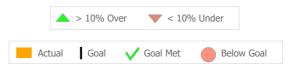
Measure	Actual	1 Yr Ago	Variance %	
Unique Clients	168	180	-7%	
Admits	15	22	-32% ▼	•
Discharges	-	78	-100% 🔻	•
Service Hours	207	152	36% ▲	

Service Engagement



Data Submitted to DMHAS by Month





^{*} State Avg based on 45 Active Outreach & Engagement Programs