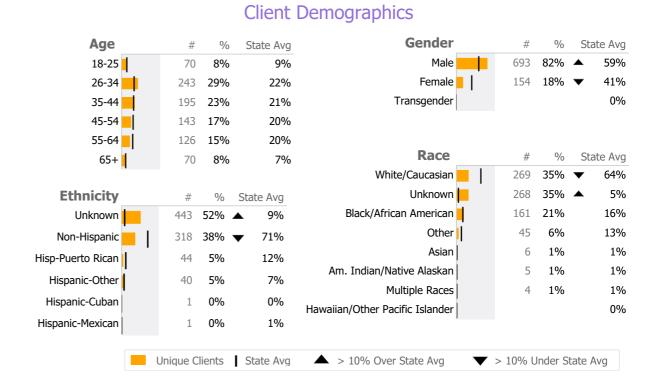
#### Office of Forensic Evaluation

Middletown, CT

Connecticut Dept of Mental Health and Addiction Services
Provider Quality Dashboard

Reporting Period: July 2019 - September 2019 (Data as of Dec 27, 2019)

#### **Provider Activity** 1 Yr Ago Variance % Monthly Trend Measure Actual **Unique Clients** 847 820 3% 14% 🔺 Admits 260 228 Discharges 227 219 4% Service Hours ▲ > 10% Over 1 Yr Ago > 10% Under 1Yr Ago Clients by Level of Care Program Type Level of Care Type % **Forensic MH** Forensics Community-based 847 100.0%



Survey Data Not Available

### **OFE - Bridgeport**

Office of Forensic Evaluation

Forensic MH - Forensics Community-based - Office of Forensic Evaluation

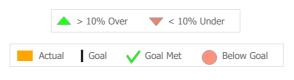
Connecticut Dept of Mental Health and Addiction Services Program Quality Dashboard

Reporting Period: July 2019 - September 2019 (Data as of Dec 27, 2019)

### **Program Activity**

Measure	Actual	1 Yr Ago	Variance %	
Unique Clients	134	121	11%	•
Admits	81	70	16%	•
Discharges	74	71	4%	

Data	Jul Aug	Sep % Months Submitted	TOTTETT
Admissions		100%	
Discharges		100%	
	1 or more Reco	ords Submitted to DMHAS	



<sup>\*</sup> State Avg based on 10 Active Office of Forensic Evaluation Programs

### **OFE - Bridgeport2**

Office of Forensic Evaluation

Forensic MH - Forensics Community-based - Office of Forensic Evaluation

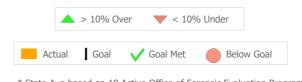
Connecticut Dept of Mental Health and Addiction Services Program Quality Dashboard

Reporting Period: July 2019 - September 2019 (Data as of Dec 27, 2019)

### **Program Activity**

Measure	Actual	1 Yr Ago	Variance %	
Unique Clients	10	5	100%	•
Admits	8	4	100%	•
Discharges	6	4	50%	•





<sup>\*</sup> State Avg based on 10 Active Office of Forensic Evaluation Programs

### **OFE - Bridgeport3**

Office of Forensic Evaluation

Forensic MH - Forensics Community-based - Office of Forensic Evaluation

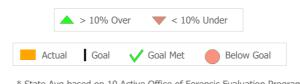
Connecticut Dept of Mental Health and Addiction Services Program Quality Dashboard

Reporting Period: July 2019 - September 2019 (Data as of Dec 27, 2019)

### **Program Activity**

Measure	Actual	1 Yr Ago	Variance %
Unique Clients	0		
Admits	-	-	
Discharges	-	-	





<sup>\*</sup> State Avg based on 10 Active Office of Forensic Evaluation Programs

#### **OFE - Central Ops**

Office of Forensic Evaluation

Forensic MH - Forensics Community-based - Office of Forensic Evaluation

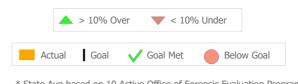
Connecticut Dept of Mental Health and Addiction Services Program Quality Dashboard

Reporting Period: July 2019 - September 2019 (Data as of Dec 27, 2019)

## **Program Activity**

Measure	Actual	1 Yr Ago	Variance %
Unique Clients	2	2	0%
Admits	-	-	
Discharges	-	-	

	Jul	Aug	Sep	% Months Submitted
Admissions				0%
Discharges				0%
	1 or mo	re Recor	ds Subr	mitted to DMHAS



<sup>\*</sup> State Avg based on 10 Active Office of Forensic Evaluation Programs

#### **OFE - Central Ops 3**

Office of Forensic Evaluation

Forensic MH - Forensics Community-based - Office of Forensic Evaluation

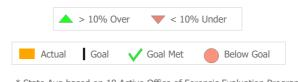
Connecticut Dept of Mental Health and Addiction Services Program Quality Dashboard

Reporting Period: July 2019 - September 2019 (Data as of Dec 27, 2019)

## **Program Activity**

Measure	Actual	1 Yr Ago	Variance %
Unique Clients	0		
Admits	-	-	
Discharges	-	-	

	Jul	Aug	Sep	% Months Submitted
Admissions				0%
Discharges				0%
	1 or mo	re Recor	rds Subr	mitted to DMHAS



<sup>\*</sup> State Avg based on 10 Active Office of Forensic Evaluation Programs

### **OFE - Central Ops2**

Office of Forensic Evaluation

Forensic MH - Forensics Community-based - Office of Forensic Evaluation

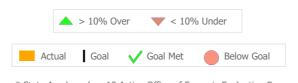
Connecticut Dept of Mental Health and Addiction Services Program Quality Dashboard

Reporting Period: July 2019 - September 2019 (Data as of Dec 27, 2019)

### **Program Activity**

Measure	Actual	1 Yr Ago	Variance %
Unique Clients	0		
Admits	-	-	
Discharges	-	-	





<sup>\*</sup> State Avg based on 10 Active Office of Forensic Evaluation Programs

Forensic MH - Forensics Community-based - Office of Forensic Evaluation

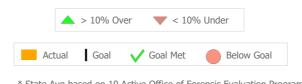
Connecticut Dept of Mental Health and Addiction Services Program Quality Dashboard

Reporting Period: July 2019 - September 2019 (Data as of Dec 27, 2019)

## **Program Activity**

Measure	Actual	1 Yr Ago	Variance %	
Unique Clients	210	220	-5%	
Admits	75	66	14%	•
Discharges	63	62	2%	





<sup>\*</sup> State Avg based on 10 Active Office of Forensic Evaluation Programs

#### **OFE - Hartford2**

Office of Forensic Evaluation

Forensic MH - Forensics Community-based - Office of Forensic Evaluation

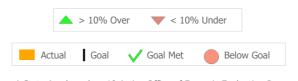
Connecticut Dept of Mental Health and Addiction Services Program Quality Dashboard

Reporting Period: July 2019 - September 2019 (Data as of Dec 27, 2019)

## **Program Activity**

Measure	Actual	1 Yr Ago	Variance %	
Unique Clients	6	12	-50%	•
Admits	1	2	-50%	•
Discharges	_	1	-100%	•





<sup>\*</sup> State Avg based on 10 Active Office of Forensic Evaluation Programs

#### **OFE - Hartford3**

Office of Forensic Evaluation

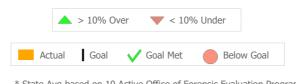
Forensic MH - Forensics Community-based - Office of Forensic Evaluation

Connecticut Dept of Mental Health and Addiction Services Program Quality Dashboard

Reporting Period: July 2019 - September 2019 (Data as of Dec 27, 2019)

## **Program Activity**

Measure	Actual	1 Yr Ago	Variance %	
Unique Clients	2	3	-33%	•
Admits	-	-		
Discharges	-	1	-100%	•



<sup>\*</sup> State Avg based on 10 Active Office of Forensic Evaluation Programs

Reporting Period: July 2019 - September 2019 (Data as of Dec 27, 2019)

## **Program Activity**

Measure	Actual	1 Yr Ago	Variance %	
Unique Clients	452	433	4%	
Admits	54	47	15%	•
Discharges	41	44	-7%	

Data	Jul	Aug		% Months Submitted	10110
Admissions				100%	
Discharges				100%	
1 or more Records Submitted to DMHAS					



<sup>\*</sup> State Avg based on 10 Active Office of Forensic Evaluation Programs

#### **OFE - New Haven2**

Office of Forensic Evaluation

Forensic MH - Forensics Community-based - Office of Forensic Evaluation

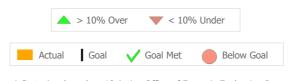
Connecticut Dept of Mental Health and Addiction Services Program Quality Dashboard

Reporting Period: July 2019 - September 2019 (Data as of Dec 27, 2019)

## **Program Activity**

Measure	Actual	1 Yr Ago	Variance %
Unique Clients	1		
Admits	-	-	
Discharges	1	-	





<sup>\*</sup> State Avg based on 10 Active Office of Forensic Evaluation Programs

#### **OFE - New Haven3**

Office of Forensic Evaluation

Forensic MH - Forensics Community-based - Office of Forensic Evaluation

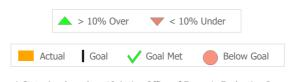
Connecticut Dept of Mental Health and Addiction Services Program Quality Dashboard

Reporting Period: July 2019 - September 2019 (Data as of Dec 27, 2019)

## **Program Activity**

Measure	Actual	1 Yr Ago	Variance %
Unique Clients	0		
Admits	-	-	
Discharges	-	-	





<sup>\*</sup> State Avg based on 10 Active Office of Forensic Evaluation Programs

Forensic MH - Forensics Community-based - Office of Forensic Evaluation

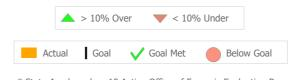
Connecticut Dept of Mental Health and Addiction Services Program Quality Dashboard

Reporting Period: July 2019 - September 2019 (Data as of Dec 27, 2019)

## **Program Activity**

Measure	Actual	1 Yr Ago	Variance %	
Unique Clients	67	62	8%	
Admits	40	39	3%	
Discharges	42	35	20%	•





<sup>\*</sup> State Avg based on 10 Active Office of Forensic Evaluation Programs

Forensic MH - Forensics Community-based - Office of Forensic Evaluation

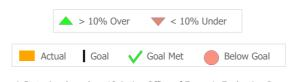
Connecticut Dept of Mental Health and Addiction Services Program Quality Dashboard

Reporting Period: July 2019 - September 2019 (Data as of Dec 27, 2019)

## **Program Activity**

Measure	Actual	1 Yr Ago	Variance %
Unique Clients	1	1	0%
Admits	1	-	
Discharges	-	1	-100% 🔻





<sup>\*</sup> State Avg based on 10 Active Office of Forensic Evaluation Programs

#### **OFE - Norwich 3**

Office of Forensic Evaluation

Forensic MH - Forensics Community-based - Office of Forensic Evaluation


Connecticut Dept of Mental Health and Addiction Services Program Quality Dashboard

Reporting Period: July 2019 - September 2019 (Data as of Dec 27, 2019)

## **Program Activity**

Measure	Actual	1 Yr Ago	Variance %
Unique Clients	0		
Admits	-	-	
Discharges	-	-	





<sup>\*</sup> State Avg based on 10 Active Office of Forensic Evaluation Programs