Reporting Period: July 2019 - September 2019 (Data as of Dec 27, 2019)

Provider Activity

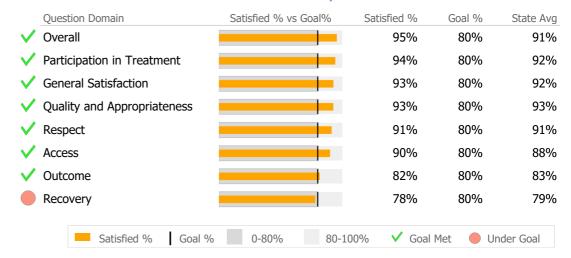




Clients by Level of Care

Program Type	Level of Care Type	#	%
Mental Healt	h		
	Employment Services	193	60.1%
	Case Management	104	32.4%
	Residential Services	15	4.7%
	Recovery Support	9	2.8%

Consumer Satisfaction Survey (Based on 110 FY19 Surveys)



Client Demographics

Age	#	%	State Avg	Gender	#	%	State Avg
18-25	53	17%	9%	Male	195	64%	59%
26-34	59	19%	22%	Female 🔣	112	36%	41%
35-44	67	22%	21%	Transgender			0%
45-54	59	19%	20%				
55-64	61	20%	20%				
65+	8	3%	7%	Race	#	%	State Avg
•				Black/African American	159	52%	▲ 16%
Ethnicity	#	%	State Avg	White/Caucasian 📙 📗	97	32%	▼ 64%
Non-Hispanic	261	85%	▲ 71%	Other	42	14%	13%
Hisp-Puerto Rican	25	8%	12%	Am. Indian/Native Alaskan	4	1%	1%
Hispanic-Other	16	5%	7%	Asian	2	1%	1%
Hispanic-Cuban	2	1%	0%	Multiple Races	2	1%	1%
·				Hawaiian/Other Pacific Islander	1	0%	0%
Hispanic-Mexican	2	1%	1%	Unknown			5%
Unknown	1	0%	9%				
	Unique C	Clients	State Avg	▲ > 10% Over State Avg	′ > 10% L	Jnder St	tate Avg

Community Support Services - wrap around 256

Marrakech Day Services

Mental Health - Recovery Support - Specialing

Connecticut Dept of Mental Health and Addiction Services Program Quality Dashboard

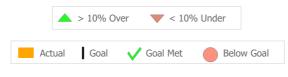
Reporting Period: July 2019 - September 2019 (Data as of Dec 27, 2019)

Program Activity

Measure	Actual	1 Yr Ago	Variance %	
Unique Clients	9	8	13%	•
Admits	1	-		
Discharges	2	1	100%	•
Service Hours	28	73	-62%	•

Data Submitted to DMHAS by Month Jul Aug Sep Month Months Submitted





^{*} State Avg based on 9 Active Specialing Programs

Discretionary Discharge Fiduciary

Marrakech Day Services

Mental Health - Other - Fiduciary

Connecticut Dept of Mental Health and Addiction Services Program Quality Dashboard

Reporting Period: July 2019 - September 2019 (Data as of Dec 27, 2019)

Program Activity

Measure	Actual	1 Yr Ago	Variance %
Unique Clients	0		
Admits	-	-	
Discharges	-	-	

Data Submitted to DMHAS by Month Jul Aug Sep Month Months Submitted

Admissions 0%

Discharges 0%

1 or more Records Submitted to DMHAS



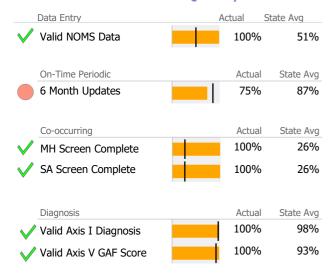
^{*} State Avg based on 5 Active Fiduciary Programs

Reporting Period: July 2019 - September 2019 (Data as of Dec 27, 2019)

Program Activity

Measure	Actual	1 Yr Ago	Variance %	
Unique Clients	10	6	67%	•
Admits	4	1	300%	•
Discharges	1	-		
Bed Days	663	478	39%	•

Data Submission Quality

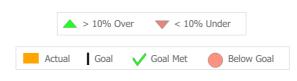


Data Submitted to DMHAS by Month



Discharge Outcomes





^{*} State Avg based on 80 Active Supervised Apartments Programs

Outreach & Engagement 901-279

Marrakech Day Services

Mental Health - Case Management - Outreach & Engagement

Connecticut Dept of Mental Health and Addiction Services Program Quality Dashboard

Reporting Period: July 2019 - September 2019 (Data as of Dec 27, 2019)

Program Activity

Measure	Actual	1 Yr Ago	Variance %
Unique Clients	25	17	47% 🔺
Admits	6	-	
Discharges	3	2	50% 🔺
Service Hours	100	51	97% 🔺

Service Engagement

	Homeless Outreach	Actual % vs Goal %	Actual	Actual %	Goal %	State Avg	Actual vs Goal	
/	at least 1 Service within 180 days		6	100%	50%	96%	50%	_

Data	Jul Aug	Sep % Months Submitted	'
Admissions		67%	
Discharges		67%	
Services		100%	
	1 or more Recor	ds Submitted to DMHAS	



^{*} State Avg based on 45 Active Outreach & Engagement Programs

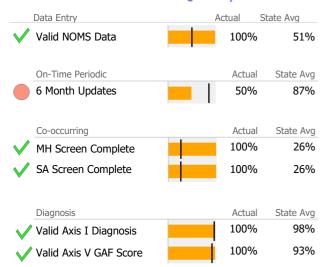
Marrakech Day Services

Reporting Period: July 2019 - September 2019 (Data as of Dec 27, 2019)

Program Activity

Measure	Actual	1 Yr Ago	Variance %	
Unique Clients	7	6	17%	•
Admits	2	3	-33%	•
Discharges	2	1	100%	•
Bed Days	528	387	36%	•

Data Submission Quality

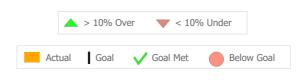


Data Submitted to DMHAS by Month

	Jul	Aug	Sep	% Months Submitted
Admissions				67%
Discharges				33%
1 or more Records Submitted to DMHAS				

Discharge Outcomes





^{*} State Avg based on 80 Active Supervised Apartments Programs

SHP - Work Services - New Haven 910-271

Marrakech Day Services

Mental Health - Employment Services - Employment Services

Connecticut Dept of Mental Health and Addiction Services Program Quality Dashboard

Reporting Period: July 2019 - September 2019 (Data as of Dec 27, 2019)

Program Activity

Measure	Actual	1 Yr Ago	Variance %	
Unique Clients	27	14	93%	•
Admits	6	1	500%	•
Discharges	8	4	100%	•
Service Hours	77	71	9%	

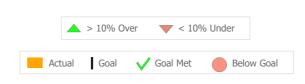
Data Submission Quality

Data Entry	Actual	State Avg
✓ Valid NOMS Data	98%	6 85%
On-Time Periodic	Actua	al State Avg
6 Month Updates	100%	6 95%

Data Submitted to DMHAS by Month

	Jul	Aug	Sep	% Months Submitted	
Admissions				100%	
Discharges				100%	
Services				100%	
	1 or more Records Submitted to DMHAS				

Recovery National Recovery Measures (NOMS) Actual % vs Goal % Actual % Goal % State Avg Actual vs Goal Actual Employed 10 37% 35% 43% 2% Service Utilization State Avg Actual % vs Goal % Actual Actual % Goal % Actual vs Goal Clients Receiving Services 17 89% 90% 92% -1%



^{*} State Avg based on 42 Active Employment Services Programs

Whalley UM Taking Init 910-322

Marrakech Day Services

Mental Health - Case Management - Outreach & Engagement

Connecticut Dept of Mental Health and Addiction Services Program Quality Dashboard

Reporting Period: July 2019 - September 2019 (Data as of Dec 27, 2019)

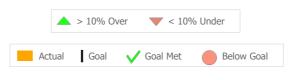
Program Activity

Measure	Actual	1 Yr Ago	Variance %	
Unique Clients	88	75	17%	•
Admits	20	16	25%	•
Discharges	12	16	-25%	•
Service Hours	_	_		

Service Engagement



Data	Jul Aug	Sep % Months Submitted	i Ci i
Admissions		100%	
Discharges		100%	
Services		100%	
	1 or more Record	ds Submitted to DMHAS	



^{*} State Avg based on 45 Active Outreach & Engagement Programs

Work Services - New Haven 910-270

Marrakech Day Services

Mental Health - Employment Services - Employment Services

Connecticut Dept of Mental Health and Addiction Services Program Quality Dashboard

Reporting Period: July 2019 - September 2019 (Data as of Dec 27, 2019)

Program Activity

Measure	Actual	1 Yr Ago	Variance %	
Unique Clients	89	70	27%	•
Admits	18	4	350%	•
Discharges	10	13	-23%	•
Service Hours	522	308	69%	•

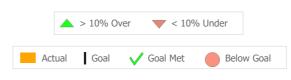
Recovery

Clients Receiving Services		79	99%	90%	92%	9%
	Actual % vs Goal %	Actual	Actual %	Goal %	State Avg	Actual vs Goal
Service Utilization						
Employed		28	31%	35%	43%	-4%
National Recovery Measures (NOMS)	Actual % vs Goal %	Actual	Actual %	Goal %	State Avg	Actual vs Goal

Data Submission Quality

Data Entry	Actual	State Avg
✓ Valid NOMS Data	100%	85%
On-Time Periodic	Actua	I State Avg
6 Month Updates	100%	95%

	Jul	Aug	Sep	% Months Submitted	
Admissions				100%	
Discharges				100%	
Services				100%	
	1 or more Records Submitted to DMHAS				



^{*} State Avg based on 42 Active Employment Services Programs

Work Services - Stamford 910-272

Marrakech Day Services

Mental Health - Employment Services - Employment Services

Connecticut Dept of Mental Health and Addiction Services Program Quality Dashboard

Reporting Period: July 2019 - September 2019 (Data as of Dec 27, 2019)

Program Activity

Measure	Actual	1 Yr Ago	Variance %	
Unique Clients	63	52	21%	•
Admits	13	9	44%	•
Discharges	8	5	60%	•
Service Hours	312	317	-2%	

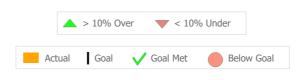
Recovery

1	Clients Receiving Services		56	100%	90%	92%	10%
		Actual % vs Goal %	Actual	Actual %	Goal %	State Avg	Actual vs Goal
	Service Utilization						
	Employed		20	32%	35%	43%	-3%
	National Recovery Measures (NOMS)	Actual % vs Goal %	Actual	Actual %	Goal %	State Avg	Actual vs Goal

Data Submission Quality

Data Entry	Actual	State Avg
✓ Valid NOMS Data	100%	85%
On-Time Periodic	Actua	l State Avg
6 Month Updates	100%	95%

	Jul	Aug	Sep	% Months Submitted
Admissions				100%
Discharges				100%
Services				100%
Services	1 or mo	are Recor	rds Suhr	100



^{*} State Avg based on 42 Active Employment Services Programs

YAS Fiduciary - 277

Marrakech Day Services

Mental Health - Other - Fiduciary

Connecticut Dept of Mental Health and Addiction Services Program Quality Dashboard

Reporting Period: July 2019 - September 2019 (Data as of Dec 27, 2019)

Program Activity


Measure	Actual	1 Yr Ago	Variance %
Unique Clients	0		
Admits	-	-	
Discharges	-	-	
Service Hours	-	-	

Data Submitted to DMHAS by Month Jul Aug Sep Month Months Submitted

Admissions 0%

Discharges 0%

1 or more Records Submitted to DMHAS



^{*} State Avg based on 5 Active Fiduciary Programs

YAS Fiduciary - BPT

Marrakech Day Services

Mental Health - Other - Fiduciary

Connecticut Dept of Mental Health and Addiction Services Program Quality Dashboard

Reporting Period: July 2019 - September 2019 (Data as of Dec 27, 2019)

Program Activity

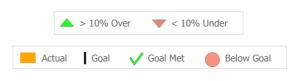
Measure	Actual	1 Yr Ago	Variance %
Unique Clients	0		
Admits	-	-	
Discharges	-	-	
Service Hours	-	-	

Data Submitted to DMHAS by Month Jul Aug Sep Month Months Submitted

Admissions 0%

Discharges 0%

1 or more Records Submitted to DMHAS



^{*} State Avg based on 5 Active Fiduciary Programs

YAS Vocational Program

Marrakech Day Services

Mental Health - Employment Services - Employment Services

Connecticut Dept of Mental Health and Addiction Services Program Quality Dashboard

Reporting Period: July 2019 - September 2019 (Data as of Dec 27, 2019)

Program Activity

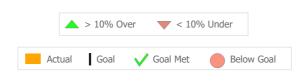
Measure	Actual	1 Yr Ago	Variance %	
Unique Clients	14	18	-22%	▼
Admits	-	1	-100%	•
Discharges	5	4	25%	•
Service Hours	82	111	-26%	•

Data Submission Quality

Data Entry	Actual	State Avg	
✓ Valid NOMS Data	100%	85%	
On-Time Periodic	Actua	I State Avg	
6 Month Updates	100%	95%	

		Jul	Aug	Sep	% Months Submitted		
Admissions					0%		
Discharges					33%		
Services					100%		
	1	1 or more Records Submitted to DMHAS					

	Recovery						
	National Recovery Measures (NOMS)	Actual % vs Goal %	Actual	Actual %	Goal %	State Avg	Actual vs Goal
V	Employed		6	43%	35%	43%	8%
	Service Utilization						
		Actual % vs Goal %	Actual	Actual %	Goal %	State Avg	Actual vs Goal
/	Clients Receiving Services		9	100%	90%	92%	10%



^{*} State Avg based on 42 Active Employment Services Programs