### John J. Driscoll United Labor Agency Inc.

Middletown, CT

Connecticut Dept of Mental Health and Addiction Services Provider Quality Dashboard

Reporting Period: July 2019 - September 2019 (Data as of Dec 27, 2019)

# **Provider Activity** Actual






## Clients by Level of Care

Program Type  Addiction	Level of Care Type	#	<u>%</u>
Addiction	Employment Services	57	100.0%





### Client Demographics

Age	#	%	State	e Avg	Gender	#	%	State Avg
18-25	1	2%		9%	Male	38	67%	59%
26-34	12	21%		22%	Female <mark>—</mark>	19	33%	41%
35-44	18	32%	•	21%	Transgender			0%
45-54	11	19%		20%				
55-64	14	25%		20%				
65+	1	2%		7%	Race	#	%	State Avg
					White/Caucasian	37	65%	64%
<b>Ethnicity</b>	#	%	State	Avg	Black/African American	14	25%	16%
Non-Hispanic	51	89%	<b>^</b> 7	1%	Other	6	11%	13%
Hisp-Puerto Rican	6	11%	1	2%	Am. Indian/Native Alaskan			1%
Hispanic-Cuban				0%	Asian			1%
Hispanic-Mexican				1%	Multiple Races			1%
					Hawaiian/Other Pacific Islander			0%
Hispanic-Other				7%	Unknown			5%
Unknown				9%				
	Jnique C	lients	State	e Avg	▲ > 10% Over State Avg	> 10% (	Jnder St	ate Avg

#### **Riverview Ctr Voc Reh 863270**

John J. Driscoll United Labor Agency Inc.

Addiction - Employment Services - Employment Services

Connecticut Dept of Mental Health and Addiction Services Program Quality Dashboard

Actual vs Goal

-20% 🔻

Reporting Period: July 2019 - September 2019 (Data as of Dec 27, 2019)

Actual %

70%

90%

52%


Actual

39

### **Program Activity**

Measure	Actual	1 Yr Ago	Variance %	
Unique Clients	57	106	-46%	•
Admits	17	28	-39%	•
Discharges	1	46	-98%	•
Service Hours	157	233	-33%	•

### **Data Submission Quality**

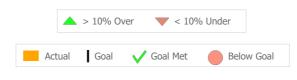


### Data Submitted to DMHAS by Month

	Ju	l Aug	Sep	% Months Submitted
Admissions				100%
Discharges				33%
Services				100%
	1 or more Records Submitted to DMHAS			

#### Recovery National Recovery Measures (NOMS) Actual % vs Goal % Actual Actual % Goal % State Avg Actual vs Goal 30 53% 35% 27% 18% **Employed** Service Utilization Goal % State Avg

Actual % vs Goal %



Clients Receiving Services

<sup>\*</sup> State Avg based on 14 Active Employment Services Programs