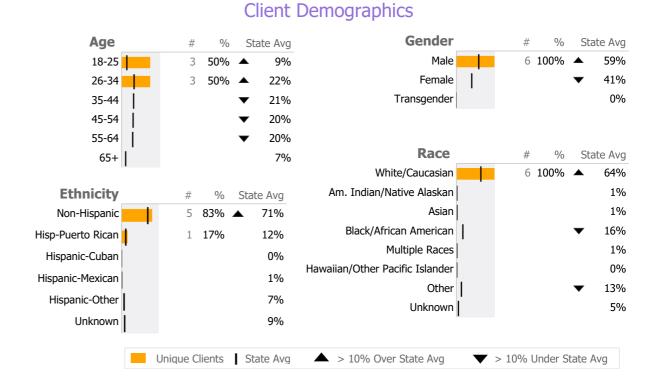
FOCUS Center for Autism Inc

Unknown, NA

Connecticut Dept of Mental Health and Addiction Services
Provider Quality Dashboard

Reporting Period: July 2019 - September 2019 (Data as of Dec 27, 2019)

Provider Activity Monthly Trend 1 Yr Ago Variance % Measure Actual **Unique Clients** 6 6 0% Admits Discharges Service Hours 552 0% **Bed Days** 552 ▲ > 10% Over 1 Yr Ago > 10% Under 1Yr Ago Clients by Level of Care Program Type Level of Care Type % **Mental Health** 6 **Residential Services** 100.0%



Survey Data Not Available

YAS Group Residence 712241

FOCUS Center for Autism Inc

Mental Health - Residential Services - Supervised Apartments

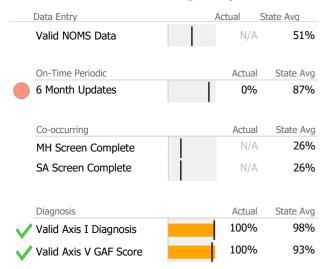
Connecticut Dept of Mental Health and Addiction Services Program Quality Dashboard

Reporting Period: July 2019 - September 2019 (Data as of Dec 27, 2019)

Program Activity

Measure	Actual	1 Yr Ago	Variance %
Unique Clients	6	6	0%
Admits	-	-	
Discharges	-	-	
Bed Days	552	552	0%

Data Submission Quality

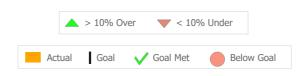


Data Submitted to DMHAS by Month

	Jul	Aug	Sep	% Months Submitted
Admissions				0%
Discharges				0%
	1 or mo	re Recor	ds Subi	mitted to DMHAS

Discharge Outcomes

		Actual % vs Goal %	Actual	Actual %	Goal %	State Avg	Actual vs Goal	
	Treatment Completed Successfully		N/A	N/A	60%	63%	N/A	
		Actual % vs Goal %	Actual	Actual %	Goal %	State Avg	Actual vs Goal	
	Follow-up within 30 Days of Discharge		N/A	N/A	90%	76%	N/A	
	Recovery							
	National Recovery Measures (NOMS)	Actual % vs Goal %	Actual	Actual %	Goal %	State Avg	Actual vs Goal	
	Employed		0	0%	25%	10%	-25%	
	Social Support		2	33%	60%	82%	-27%	
	Stable Living Situation		2	33%	95%	91%	-62%	
	Improved/Maintained Axis V GAF Score		0	0%	95%	58%	-95%	
	Bed Utilization							
	12 Months Trend	Beds Avg LOS	Turnover	Actual %	Goal %	State Avg	Actual vs Goal	
\	Avg Utilization Rate	6 1,989 days	1.0	100%	90%	92%	10%	
	< 90% 90-110%	>110%						



^{*} State Avg based on 80 Active Supervised Apartments Programs