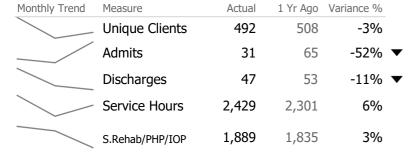
Connecticut Dept of Mental Health and Addiction Services Provider Quality Dashboard

Reporting Period: July 2019 - September 2019 (Data as of Dec 27, 2019)





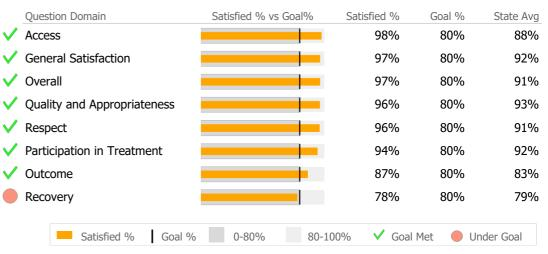


> 10% Under 1Yr Ago

▲ > 10% Over 1 Yr Ago



# Consumer Satisfaction Survey (Based on 86 FY19 Surveys)



### **Client Demographics**

Age	#	%	State Avg	Gender	#	%	State Avg
18-25	20	4%	9%	Male	285	58%	59%
26-34	64	13%	22%	Female	207	42%	41%
35-44	82	17%	21%	Transgender			0%
45-54	117	24%	20%				
55-64	145	30%	20%				
65+	59	12%	7%	Race	#	%	State Avg
,				White/Caucasian	346	70%	64%
<b>Ethnicity</b>	#	%	State Avg	Black/African American	72	15%	16%
Non-Hispanic	422	86%	<b>▲</b> 71%	Other	53	11%	13%
Hispanic-Other	31	6%	7%	Asian	10	2%	1%
Hisp-Puerto Rican	30	6%	12%	Am. Indian/Native Alaskan	4	1%	1%
Unknown	4	1%	9%	Multiple Races	3	1%	1%
				Unknown	3	1%	5%
Hispanic-Mexican	3	1%	1%	Hawaiian/Other Pacific Islander	1	0%	0%
Hispanic-Cuban	2	0%	0%	'			
	Unique C	lients	State Avg	▲ > 10% Over State Avg	> 10% U	Jnder St	ate Avg

#### **CCR/FUSE**

Catholic Charities of Fairfield County Inc.

Mental Health - Case Management - Supportive Housing - Development

Connecticut Dept of Mental Health and Addiction Services Program Quality Dashboard

Reporting Period: July 2019 - September 2019 (Data as of Dec 27, 2019)

# **Program Activity**

Measure	Actual	1 Yr Ago	Variance %	
Unique Clients	7	10	-30%	•
Admits	-	-		
Discharges	-	-		
Service Hours	41	53	-23%	•

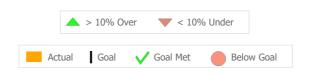
# Recovery

	National Recovery Measures (NOMS)	Actual % vs Goal %	Actual	Actual %	Goal %	State Avg	Actual vs Goal
<b>V</b>	Stable Living Situation		6	86%	85%	88%	1%
	Service Utilization						
		Actual % vs Goal %	Actual	Actual %	Goal %	State Avg	Actual vs Goal
<b>V</b>	Clients Receiving Services		7	100%	90%	92%	10%

# **Data Submission Quality**

Data Entry	Actual	State Avg
✓ Valid NOMS Data	100%	99%
On-Time Periodic	Actual	State Avg
6 Month Updates	100%	79%

Jul	Aug	Sep	% Months Submitted			
			0%			
			0%			
			100%			
1 or more Records Submitted to DMHAS						
	1 or mo	1 or more Recor	1 or more Records Subr			



<sup>\*</sup> State Avg based on 66 Active Supportive Housing – Development Programs

#### **Community Support 502285**

Catholic Charities of Fairfield County Inc.

Mental Health - Community Support - CSP

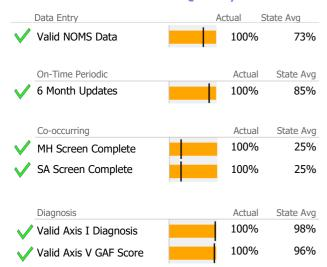
# Connecticut Dept of Mental Health and Addiction Services Program Quality Dashboard

Reporting Period: July 2019 - September 2019 (Data as of Dec 27, 2019)

# **Program Activity**

Measure	Actual	1 Yr Ago	Variance %	
Unique Clients	140	136	3%	
Admits	9	7	29%	•
Discharges	17	14	21%	•
Service Hours	1,725	1,519	14%	•

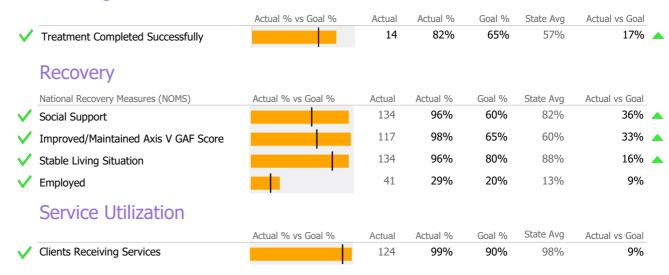
# **Data Submission Quality**

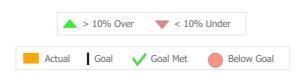


### Data Submitted to DMHAS by Month

2 0.00	Jul	Aug	Sep	% Months Submitted			
Admissions				100%			
Discharges				100%			
Services				100%			
1 or more Records Submitted to DMHAS							

### **Discharge Outcomes**





<sup>\*</sup> State Avg based on 36 Active CSP Programs

#### **Conger Program Next Step502562**

Catholic Charities of Fairfield County Inc.

Mental Health - Case Management - Supportive Housing - Scattered Site

Connecticut Dept of Mental Health and Addiction Services
Program Quality Dashboard

Reporting Period: July 2019 - September 2019 (Data as of Dec 27, 2019)

# **Program Activity**

Measure	Actual	1 Yr Ago	Variance %	
Unique Clients	9	16	-44%	•
Admits	-	-		
Discharges	-	-		
Service Hours	79	143	-45%	•

# Recovery

	National Recovery Measures (NOMS)	Actual % vs Goal %	Actual	Actual %	Goal %	State Avg	Actual vs Goal
<b>/</b>	Stable Living Situation		9	100%	85%	90%	15%
	Service Utilization						
		Actual % vs Goal %	Actual	Actual %	Goal %	State Avg	Actual vs Goal
	Clients Receiving Services		9	100%	90%	93%	10%

### **Data Submission Quality**

Data Entry	Actual State Avg
✓ Valid NOMS Data	100% 93%
On-Time Periodic	Actual State Avg
6 Month Updates	100% 88%

		Jul	Aug	Sep	% Months Submitted	
Admissions					0%	
Discharges					0%	
Services					67%	
1 or more Records Submitted to DMHAS						



<sup>\*</sup> State Avg based on 98 Active Supportive Housing – Scattered Site Programs

#### **FUSE 502557**

Catholic Charities of Fairfield County Inc.

Mental Health - Case Management - Supportive Housing - Scattered Site

Connecticut Dept of Mental Health and Addiction Services
Program Quality Dashboard

Reporting Period: July 2019 - September 2019 (Data as of Dec 27, 2019)

# **Program Activity**

Measure	Actual	1 Yr Ago	Variance %
Unique Clients	35	32	9%
Admits	-	-	
Discharges	1	-	
Service Hours	218	165	32% 🔺

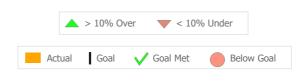
# Recovery

	National Recovery Measures (NOMS)	Actual % vs Goal %	Actual	Actual %	Goal %	State Avg	Actual vs Goal
<b>V</b>	Stable Living Situation		31	89%	85%	90%	4%
	Service Utilization						
		Actual % vs Goal %	Actual	Actual %	Goal %	State Avg	Actual vs Goal
<b>V</b>	Clients Receiving Services		33	97%	90%	93%	7%

### **Data Submission Quality**

Data Entry	Actual	State Avg
✓ Valid NOMS Data	100%	93%
On-Time Periodic	Actua	l State Avg
6 Month Updates	91%	88%

Admissions		201
		0%
Discharges		33%
Services		100%



<sup>\*</sup> State Avg based on 98 Active Supportive Housing – Scattered Site Programs

#### **Grass Plain St. HOT 502-294**

Catholic Charities of Fairfield County Inc.

Mental Health - Case Management - Outreach & Engagement

Connecticut Dept of Mental Health and Addiction Services Program Quality Dashboard

Reporting Period: July 2019 - September 2019 (Data as of Dec 27, 2019)

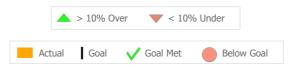
# **Program Activity**

Measure	Actual	1 Yr Ago	Variance %	
Unique Clients	15	34	-56%	•
Admits	1	10	-90%	•
Discharges	1	9	-89%	•
Service Hours	53	105	-50%	•

# Service Engagement







<sup>\*</sup> State Avg based on 45 Active Outreach & Engagement Programs

#### **HUD BOS - 134**

Catholic Charities of Fairfield County Inc.

Mental Health - Case Management - Supportive Housing - Scattered Site

Connecticut Dept of Mental Health and Addiction Services
Program Quality Dashboard

Reporting Period: July 2019 - September 2019 (Data as of Dec 27, 2019)

# **Program Activity**

Measure	Actual	1 Yr Ago	Variance %	
Unique Clients	8	8	0%	
Admits	-	1	-100%	•
Discharges	-	-		
Service Hours	54	59	-8%	


# Recovery

/	Clients Receiving Services		8	100%	90%	93%	10%
		Actual % vs Goal %	Actual	Actual %	Goal %	State Avg	Actual vs Goal
	Service Utilization						
	Stable Living Situation		6	75%	85%	90%	-10%
	National Recovery Measures (NOMS)	Actual % vs Goal %	Actual	Actual %	Goal %	State Avg	Actual vs Goal

### **Data Submission Quality**

Data Entry	Actual	State Avg
✓ Valid NOMS Data	100%	93%
On-Time Periodic	Actua	l State Avg
6 Month Updates	100%	88%

	Jul	Aug	Sep	% Months Submitted	
Admissions				0%	
Discharges				0%	
Services				100%	
	1 or more Records Submitted to DMHAS				



<sup>\*</sup> State Avg based on 98 Active Supportive Housing – Scattered Site Programs

### **New Heights Soc Re 502-280**

Catholic Charities of Fairfield County Inc.

Mental Health - Social Rehabilitation - Social Rehabilitation

Connecticut Dept of Mental Health and Addiction Services Program Quality Dashboard

Reporting Period: July 2019 - September 2019 (Data as of Dec 27, 2019)

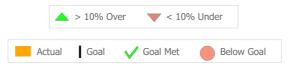
# **Program Activity**

Measure	Actual	1 Yr Ago	Variance %	
Unique Clients	285	268	6%	
Admits	14	35	-60%	•
Discharges	26	21	24%	•
Social Rehab/PHP/IOP Days	1,889	1,835	3%	

### **Service Utilization**



	Jul	Aug	Sep	% Months Submitted		
Admissions				100%		
Discharges				33%		
Services				100%		
1 or more Records Submitted to DMHAS						



<sup>\*</sup> State Avg based on 33 Active Social Rehabilitation Programs

### **Next Steps Supportive Hsg, Bridgeport**

Catholic Charities of Fairfield County Inc.

Mental Health - Case Management - Supportive Housing - Development

Connecticut Dept of Mental Health and Addiction Services Program Quality Dashboard

Reporting Period: July 2019 - September 2019 (Data as of Dec 27, 2019)

# **Program Activity**

Measure	Actual	1 Yr Ago	Variance %
Unique Clients	17	17	0%
Admits	1	-	
Discharges	1	-	
Service Hours	99	27	

# Data Submission Quality

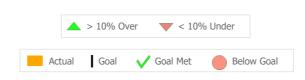
Data Entry	Actual	State Avg
✓ Valid NOMS Data	1009	% 99%
On-Time Periodic	Actu	al State Avg
6 Month Updates	579	6 79%

### Data Submitted to DMHAS by Month

	Jul	Aug	Sep	% Months Submitted
Admissions				33%
Discharges				33%
Services				100%
	1 or mo	re Recor	ds Subr	nitted to DMHAS

### Recovery





<sup>\*</sup> State Avg based on 66 Active Supportive Housing - Development Programs

#### **PATH - CM - Outreach and Eng**

Catholic Charities of Fairfield County Inc.

Mental Health - Case Management - Outreach & Engagement

# Connecticut Dept of Mental Health and Addiction Services Program Quality Dashboard

Reporting Period: July 2019 - September 2019 (Data as of Dec 27, 2019)

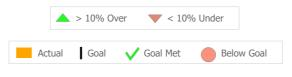
# **Program Activity**

Measure	Actual	1 Yr Ago	Variance %	
Unique Clients	38	53	-28%	•
Admits	6	12	-50%	•
Discharges	1	9	-89%	•
Service Hours	115	151	-24%	•

### Service Engagement



Data	Jul Aug	Sep % Months Submitted	1011611
Admissions		100%	
Discharges		33%	
Services		100%	
	1 or more Record	ls Submitted to DMHAS	



<sup>\*</sup> State Avg based on 45 Active Outreach & Engagement Programs

#### **PILOTS Scattered Site 502-553**

Catholic Charities of Fairfield County Inc.

Mental Health - Case Management - Supportive Housing - Scattered Site

Connecticut Dept of Mental Health and Addiction Services Program Quality Dashboard

Reporting Period: July 2019 - September 2019 (Data as of Dec 27, 2019)

# **Program Activity**

Measure	Actual	1 Yr Ago	Variance %
Unique Clients	7	7	0%
Admits	-	-	
Discharges	-	-	
Service Hours	46	80	-42% <b>~</b>

# Recovery

	National Recovery Measures (NOMS)	Actual % vs Goal %	Actual	Actual %	Goal %	State Avg	Actual vs Goal
<b>V</b>	Stable Living Situation		7	100%	85%	90%	15%
	Service Utilization						
		Actual % vs Goal %	Actual	Actual %	Goal %	State Avg	Actual vs Goal
	Clients Receiving Services		7	100%	90%	93%	10%

### **Data Submission Quality**

Data Entry	Actual	State Avg
✓ Valid NOMS Data	100%	93%
On-Time Periodic	Actual	State Avg
✓ 6 Month Updates	100%	88%

	Jul	Aug	Sep	% Months Submitted
Admissions				0%
Discharges				0%
Services				67%
	1 or mo	re Recor	ds Subr	nitted to DMHAS



<sup>\*</sup> State Avg based on 98 Active Supportive Housing – Scattered Site Programs