Connecticut Dept of Mental Health and Addiction Services Provider Quality Dashboard

Reporting Period: July 2019 - September 2019 (Data as of Dec 27, 2019)

Provider Activity





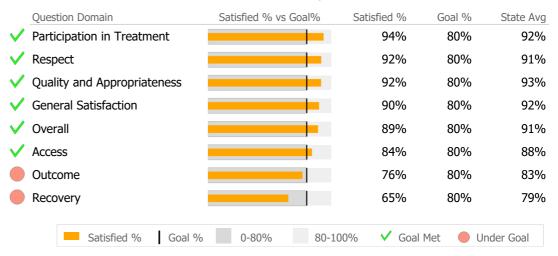
Clients by Level of Care

Program Type Level of Care Type % **Mental Health** Outpatient

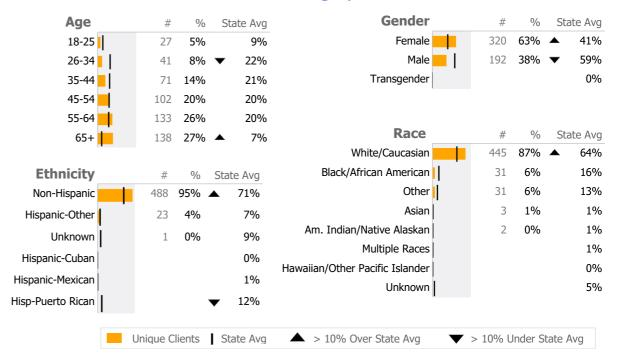
512 100.0%

Consumer Satisfaction Survey

(Based on 111 FY19 Surveys)



Client Demographics



326 Washington St. OP 401-210

Backus Hospital

Mental Health - Outpatient - Standard Outpatient

Connecticut Dept of Mental Health and Addiction Services Program Quality Dashboard

Reporting Period: July 2019 - September 2019 (Data as of Dec 27, 2019)

Program Activity

Measure	Actual	1 Yr Ago	Variance %	
Unique Clients	512	492	4%	
Admits	39	62	-37%	•
Discharges	42	12	250%	•
Service Hours	811	950	-15%	•

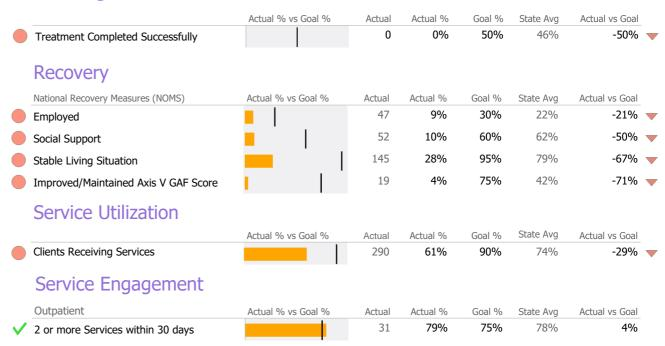
Data Submission Quality

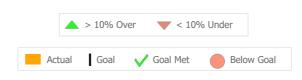
Data Entry	ata Entry Actual		State Avg	
Valid NOMS Data		60% 86%		
On-Time Periodic		Actual	State Avg	
6 Month Updates		0%	56%	
Co-occurring		Actua	State Avg	
MH Screen Complete		0%	61%	
SA Screen Complete		0%	61%	
Diagnosis		Actual	State Avg	
✓ Valid Axis I Diagnosis		100%	97%	
Valid Axis V GAF Score		75%	90%	

Data Submitted to DMHAS by Month



Discharge Outcomes





^{*} State Avg based on 89 Active Standard Outpatient Programs