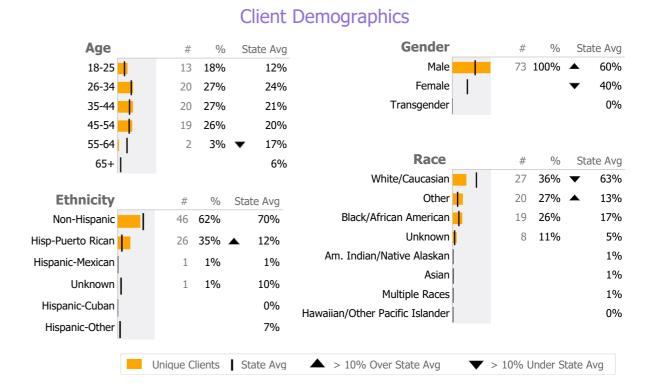
Youth Challenge of CT Inc

Hartford, CT

Connecticut Dept of Mental Health and Addiction Services Provider Quality Dashboard

Reporting Period: July 2018 - June 2019 (Data as of Sep 16, 2019)

Provider Activity Actual 1 Yr Ago Variance % Monthly Trend Measure **Unique Clients** 74 73 1% Admits 62 -13% ▼ 71 Discharges 63 70 -10% Service Hours **Bed Days** 17% 🔺 4,849 4,139 > 10% Under 1Yr Ago ▲ > 10% Over 1 Yr Ago Clients by Level of Care Program Type Level of Care Type % **Addiction Residential Services** 74 100.0%



Survey Data Not Available

Men Home Htfd LTT 750225

Youth Challenge of CT Inc

Addiction - Residential Services - Intermediate/Long Term Res.Tx 3.5

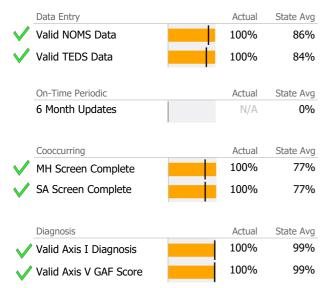
Connecticut Dept of Mental Health and Addiction Services Program Quality Dashboard

Reporting Period: July 2018 - June 2019 (Data as of Sep 16, 2019)

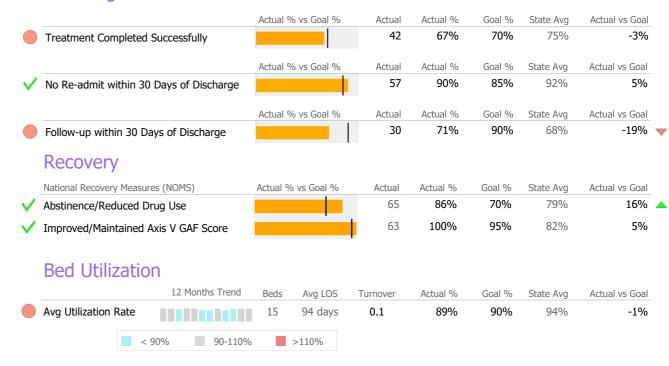
Program Activity

Measure	Actual	1 Yr Ago	Variance %	
Unique Clients	74	73	1%	
Admits	62	71	-13%	•
Discharges	63	70	-10%	
Bed Days	4,849	4,139	17%	•

Data Submission Quality

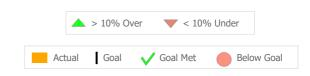


Discharge Outcomes



Data Submitted to DMHAS by Month

Date	Jul		Sep	Oct	Nov	Dec	Jan	Feb	Mar	Apr	May	Jun	% Months Submitted
Admissions													100%
Discharges													100%
	1 or r	nore Recor	ds Sub	mitted to	DMHA	S							



^{*} State Avg based on 30 Active Intermediate/Long Term Res.Tx 3.5 Programs