#### **Yale University-Behavioral Health**

New Haven, CT

Connecticut Dept of Mental Health and Addiction Services Provider Quality Dashboard

Reporting Period: July 2018 - June 2019 (Data as of Sep 16, 2019)

# **Provider Activity**





### Clients by Level of Care

Program Type	Level of Care Type	#	%	
<b>Mental Health</b>				
	Outpatient	340	100.0%	

#### Consumer Satisfaction Survey (Based on 116 FY18 Surveys)



### **Client Demographics**

Age		#	%	State Avg	Gender	#	%	State Avg
18-25		26	8%	12%	Female	184	54%	<b>40</b> %
26-34		42	12%	<b>▼</b> 24%	Male 📒 📗	155	46%	<b>▼</b> 60%
35-44		64	19%	21%	Transgender			0%
45-54	<b>–</b>	69	20%	20%				
55-64		78	23%	17%				
65+		61	18%	<b>▲</b> 6%	Race	#	%	State Avg
					White/Caucasian	209	61%	63%
<b>Ethnicity</b>		#	%	State Avg	Black/African American	73	21%	17%
Non-Hispanic		302	89%	<b>▲</b> 70%	Other	37	11%	13%
Hispanic-Other		28	8%	7%	Asian	12	4%	1%
Unknown	' 	8	2%	10%	Unknown	5	1%	5%
Hisp-Puerto Rican	 	2	1%		Multiple Races	4	1%	1%
•	l		170	•	Am. Indian/Native Alaskan			1%
Hispanic-Cuban				0%	Hawaiian/Other Pacific Islander			0%
Hispanic-Mexican				1%	'			
,								
		Unique C	lients	State Avg	▲ > 10% Over State Avg	> 10% L	Inder S	tate Avg

#### **Outpatient Services 917-210**

Yale University-Behavioral Health

Mental Health - Outpatient - Standard Outpatient

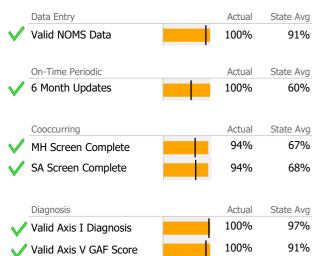
Connecticut Dept of Mental Health and Addiction Services Program Quality Dashboard

Reporting Period: July 2018 - June 2019 (Data as of Sep 16, 2019)

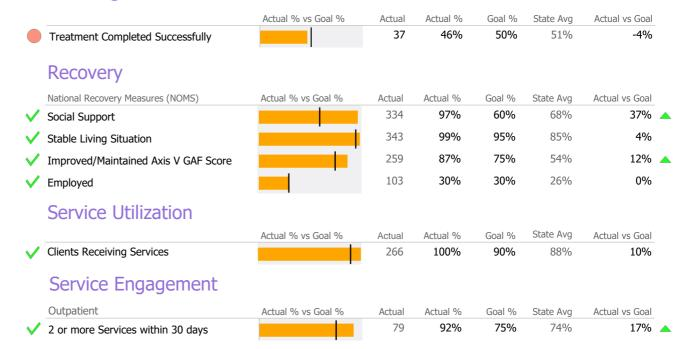
#### **Program Activity**

Measure	Actual	1 Yr Ago	Variance %	
Unique Clients	340	324	5%	
Admits	86	72	19% 🔺	•
Discharges	80	65	23% 🔺	•
Service Hours	2,565	2,238	15% 🔺	

## **Data Submission Quality**

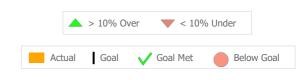


### **Discharge Outcomes**



Data Submitted to DMHAS by Month

					., .	$\sim$ , .							
	Jul	Aug	Sep	Oct	Nov	Dec	Jan	Feb	Mar	Apr	May	Jun	% Months Submitted
Admissions													92%
Discharges													100%
Services													100%
	1 or n	nore Recor	ds Sub	mitted to	DMHAS	5							



<sup>\*</sup> State Avg based on 94 Active Standard Outpatient Programs