### **United Community and Family Services**

Norwich, CT

Connecticut Dept of Mental Health and Addiction Services Provider Quality Dashboard

Reporting Period: July 2018 - June 2019 (Data as of Sep 16, 2019)

## **Provider Activity**



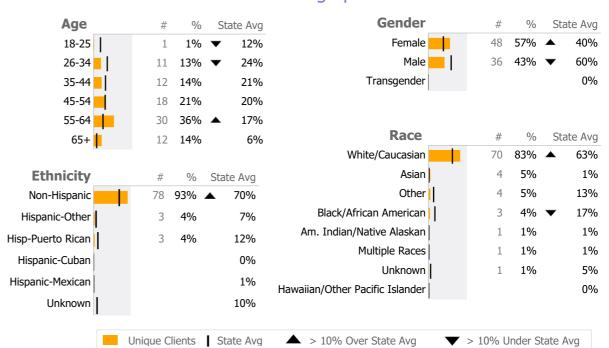


### Clients by Level of Care

	Outpatient	84	100.0%
Addiction			
Program Type	Level of Care Type	#	%

100.0% Client Demographics





#### **Bettors Choice OP Gam 423740**

United Community and Family Services Addiction - Outpatient - Gambling Outpatient

Program Quality Dashboard

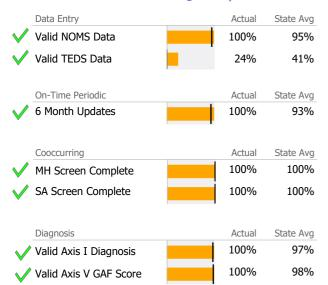
Connecticut Dept of Mental Health and Addiction Services

Reporting Period: July 2018 - June 2019 (Data as of Sep 16, 2019)

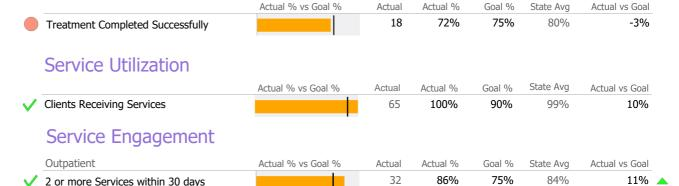
## **Program Activity**

Measure	Actual	1 Yr Ago	Variance %	
Unique Clients	84	104	-19%	•
Admits	37	35	6%	
Discharges	25	51	-51%	•
Service Hours	1,333	1,652	-19%	•

# **Data Submission Quality**

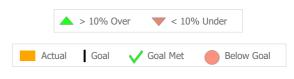


### **Discharge Outcomes**



Data Submitted to DMHAS by Month





<sup>\*</sup> State Avg based on 6 Active Gambling Outpatient Programs