#### **Supportive Environmental Living Facility Inc-SELF**

Waterbury, CT

Connecticut Dept of Mental Health and Addiction Services Provider Quality Dashboard

Reporting Period: July 2018 - June 2019 (Data as of Sep 16, 2019)

# **Provider Activity**

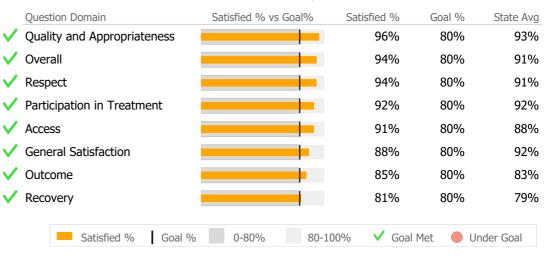




### Clients by Level of Care

Program Type	Level of Care Type	Level of Care Type		%
<b>Mental Health</b>				
	Residential Services		61	100.0%

### Consumer Satisfaction Survey (Based on 48 FY18 Surveys)



### **Client Demographics**

Age	#	%	State Avg	Gender	#	%	State Avg
18-25	2	3%	12%	Male	37	61%	60%
26-34	6	10%	<b>▼</b> 24%	Female 🔀	24	39%	40%
35-44	11	18%	21%	Transgender			0%
45-54	15	25%	20%				
55-64	23	38%	<b>▲</b> 17%				
65+	4	7%	6%	Race	#	%	State Avg
				White/Caucasian	40	66%	63%
<b>Ethnicity</b>	#	%	State Avg	Black/African American	16	26%	17%
Non-Hispanic	54	89%	<b>▲</b> 70%	Other	3	5%	13%
Hispanic-Other	3	5%	7%	Hawaiian/Other Pacific Islander	1	2%	0%
Hisp-Puerto Rican	3	5%	12%	Unknown	1	2%	5%
Unknown	1	2%	10%	Am. Indian/Native Alaskan			1%
1	т.	270		Asian			1%
Hispanic-Cuban			0%	Multiple Races			1%
Hispanic-Mexican			1%				
Unique Clients							

#### 19 Fourth St.ResSup 518-260

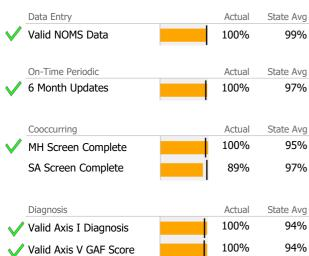
Supportive Environmental Living Facility Inc-SELF Mental Health - Residential Services - Residential Support Connecticut Dept of Mental Health and Addiction Services Program Quality Dashboard

Reporting Period: July 2018 - June 2019 (Data as of Sep 16, 2019)

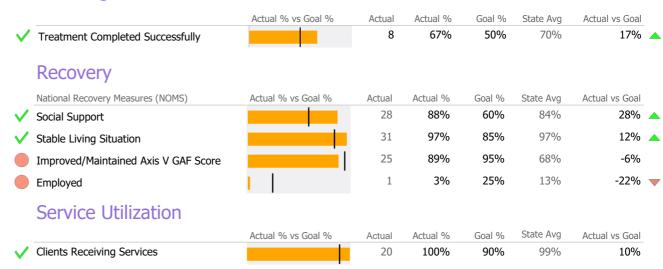
### **Program Activity**

Measure	Actual	1 Yr Ago	Variance %	
Unique Clients	31	29	7%	
Admits	9	6	50%	•
Discharges	12	7	71%	•
Service Hours	1,402	1,365	3%	

## **Data Submission Quality**

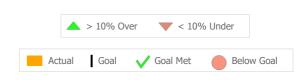


## **Discharge Outcomes**



Data Submitted to DMHAS by Month





<sup>\*</sup> State Avg based on 25 Active Residential Support Programs

#### **19 Fourth St. SupRes 518-251**

Supportive Environmental Living Facility Inc-SELF

Mental Health - Residential Services - Supervised Apartments

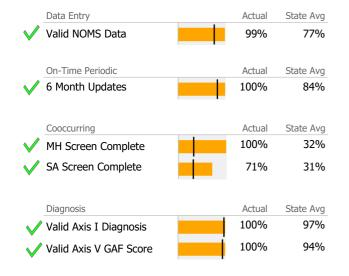
Connecticut Dept of Mental Health and Addiction Services Program Quality Dashboard

Reporting Period: July 2018 - June 2019 (Data as of Sep 16, 2019)

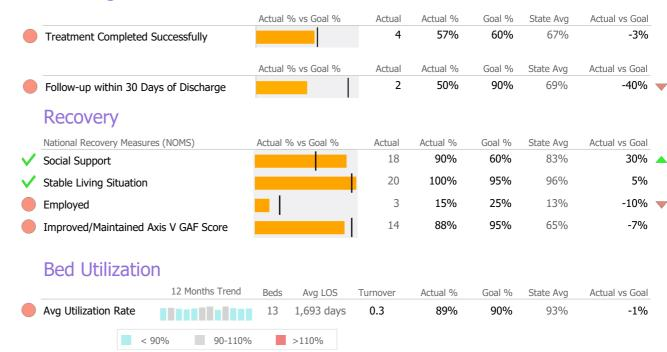
## **Program Activity**

Measure	Actual	1 Yr Ago	Variance %	
Unique Clients	20	16	25%	•
Admits	7	4	75%	•
Discharges	7	3	133%	•
Bed Days	4,210	4,561	-8%	

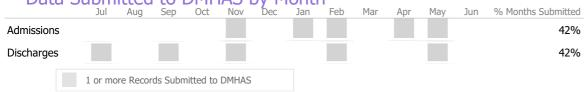
## **Data Submission Quality**



## **Discharge Outcomes**



## Data Submitted to DMHAS by Month





<sup>\*</sup> State Avg based on 80 Active Supervised Apartments Programs

#### 47 PierpontStGeriSupRes518-252

Supportive Environmental Living Facility Inc-SELF

Mental Health - Residential Services - Supervised Apartments

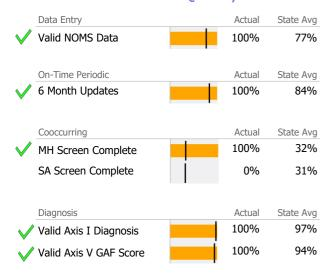
## Connecticut Dept of Mental Health and Addiction Services Program Quality Dashboard

Reporting Period: July 2018 - June 2019 (Data as of Sep 16, 2019)

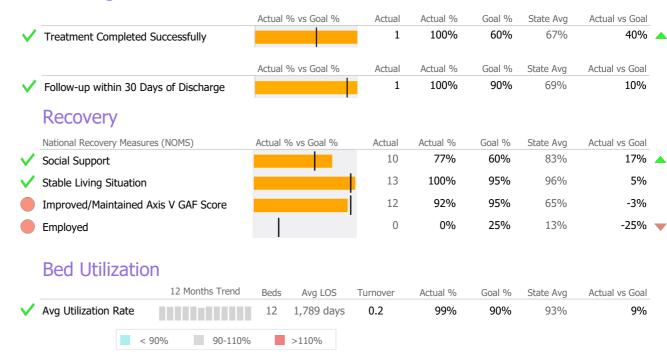
## **Program Activity**

Measure	Actual	1 Yr Ago	Variance %	
Unique Clients	13	13	0%	
Admits	2	1	100%	•
Discharges	1	2	-50%	•
Bed Days	4,345	4,319	1%	

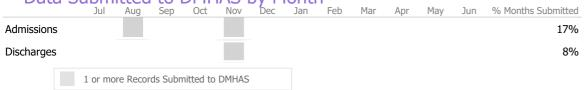
## **Data Submission Quality**



## **Discharge Outcomes**



## Data Submitted to DMHAS by Month





<sup>\*</sup> State Avg based on 80 Active Supervised Apartments Programs