Stafford Family Services

Stafford, CT

Connecticut Dept of Mental Health and Addiction Services Provider Quality Dashboard

Reporting Period: July 2018 - June 2019 (Data as of Sep 16, 2019)

Provider Activity





Clients by Level of Care

Program Type	Level of Care Type	#	%
Addiction			
	Outpatient	92	100.0%

Consumer Satisfaction Survey (Based on 23 FY18 Surveys)



Client Demographics

Age		# (%	State Avg	Gender	i	#	%	Sta	ite Avg
18-25		5 60	%	12%	Female	4	6	50%		40%
26-34	:	23 26 9	%	24%	Male	4	6	50%		60%
35-44	 - :	349	%	1 21%	Transgender					0%
45-54		17 19	%	20%						
55-64		11 12	%	17%						
65+		3 3	%	6%	Race	i	#	%	Sta	ite Avg
					White/Caucasian	8	8	96%	•	63%
Ethnicity		# %)	State Avg	Black/African American		2	2%	•	17%
Non-Hispanic	8	9 97%	. 4	70%	Other		2	2%	▼	13%
Hispanic-Other	·	2 2 %)	7%	Am. Indian/Native Alaskan					1%
Hisp-Puerto Rican		1 1%		12%	Asian					1%
Hispanic-Cuban				0%	Multiple Races					1%
					Hawaiian/Other Pacific Islander					0%
Hispanic-Mexican				1%	Unknown					5%
Unknown				10%						
	Unique	e Clients		State Avg	▲ > 10% Over State Avg	> 10%) U	nder St	ate A	Avg
Sildiowii	Unique	e Clients	· I		▲ > 10% Over State Avg	> 10%	o U	nder St	ate A	Avg

Substance Abuse Outpt. 947200

Stafford Family Services

Addiction - Outpatient - Standard Outpatient

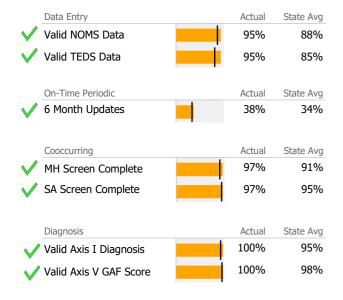
Connecticut Dept of Mental Health and Addiction Services Program Quality Dashboard

Reporting Period: July 2018 - June 2019 (Data as of Sep 16, 2019)

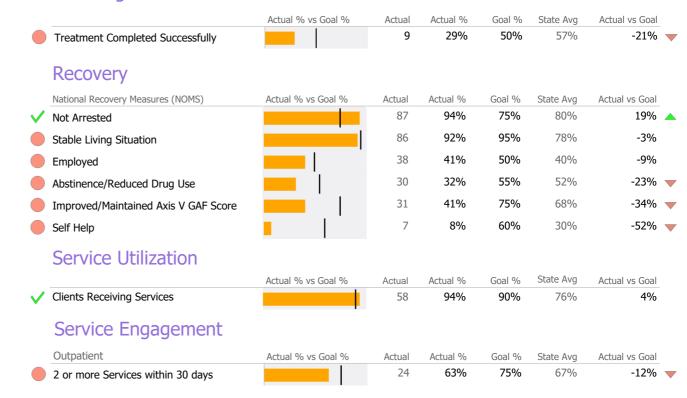
Program Activity

Measure	Actual	1 Yr Ago	Variance %	
Unique Clients	92	105	-12%	•
Admits	38	57	-33%	•
Discharges	31	54	-43%	•
Service Hours	945	1,034	-9%	

Data Submission Quality

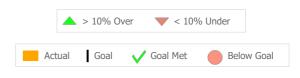


Discharge Outcomes



Data Submitted to DMHAS by Month





^{*} State Avg based on 116 Active Standard Outpatient Programs