St. Vincent's Medical Center

Bridgeport, CT

Connecticut Dept of Mental Health and Addiction Services Provider Quality Dashboard

Reporting Period: July 2018 - June 2019 (Data as of Sep 16, 2019)

Provider Activity






Clients by Level of Care

Program Type Level of Care Type	#	%
Mental Health		
Inpatient Services	59	41.3%
Case Management	50	35.0%
Residential Services	34	23.8%

Client Demographics



Survey Data Not Available

Homestead Apts. Residential Support

St. Vincent's Medical Center

Mental Health - Residential Services - Residential Support

Connecticut Dept of Mental Health and Addiction Services Program Quality Dashboard

Reporting Period: July 2018 - June 2019 (Data as of Sep 16, 2019)

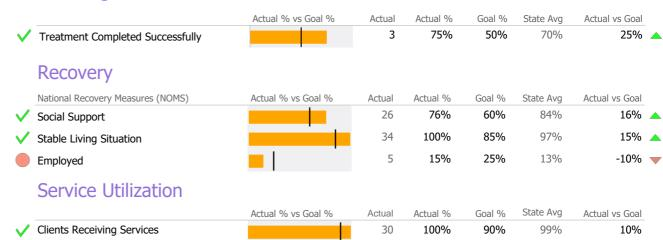
Program Activity

Measure	Actual	1 Yr Ago	Variance %	
Unique Clients	34	31	10%	
Admits	4	3	33%	•
Discharges	4	1	300%	•
Service Hours	6,909	2,290		

Data Submission Quality

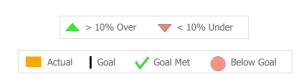


Discharge Outcomes



Data Submitted to DMHAS by Month

		Jul	Aug	Sep	Oct	Nov	Dec	Jan	Feb	Mar	Apr	May	Jun	% Months Submitted
Admission	S													17%
Discharge	S													25%
Services														100%
		1 or mo	re Recoi	ds Subn	nitted to	DMHAS								



^{*} State Avg based on 25 Active Residential Support Programs

Intermediate Inpatient Care Services

St. Vincent's Medical Center

Mental Health - Inpatient Services - Acute Pyschiatric - Intermediate

Connecticut Dept of Mental Health and Addiction Services Program Quality Dashboard

Reporting Period: July 2018 - June 2019 (Data as of Sep 16, 2019)

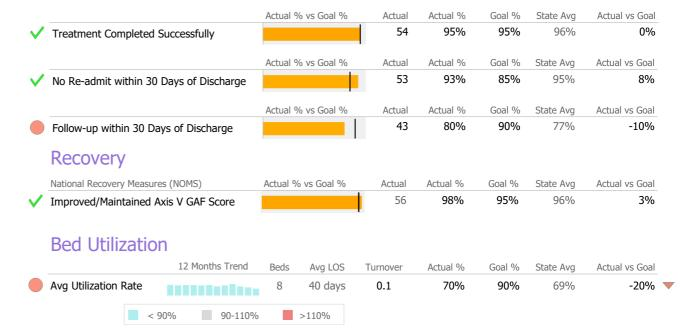
Program Activity

Measure	Actual	1 Yr Ago	Variance %	
Unique Clients	59	55	7%	
Admits	55	50	10%	
Discharges	57	51	12%	•
Bed Davs	2.046	1.897	8%	

Data Submission Quality

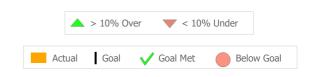
Data Entry	Actual	State Avg
Valid NOMS Data	N/A	NaN
On-Time Periodic	Actual	State Avg
6 Month Updates	N/A	N/A
Cooccurring	Actual	State Avg
✓ MH Screen Complete	0%	0%
✓ SA Screen Complete	0%	0%
•		
Diagnosis	Actual	State Avg
✓ Valid Axis I Diagnosis	100%	100%
✓ Valid Axis V GAF Score	100%	100%

Discharge Outcomes



Data Submitted to DMHAS by Month

Data	Jul	Aug	Sep	Oct	Nov	Dec	Jan	Feb	Mar	Apr	May	Jun	% Months Submitted
Admissions													100%
Discharges													100%
	1 or n	nore Recor	ds Sub	mitted to	DMHAS								



^{*} State Avg based on 2 Active Acute Pyschiatric - Intermediate Programs

Next Steps Supportive Hsing

St. Vincent's Medical Center

Mental Health - Case Management - Supportive Housing - Scattered Site

Connecticut Dept of Mental Health and Addiction Services Program Quality Dashboard

Reporting Period: July 2018 - June 2019 (Data as of Sep 16, 2019)

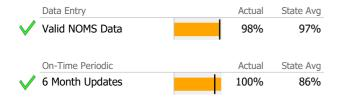
Program Activity

Measure	Actual	1 Yr Ago	Variance %	
Unique Clients	50	52	-4%	
Admits	1	7	-86%	•
Discharges	3	3	0%	
Service Hours	8,292	2,465		

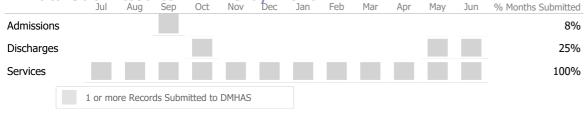
Recovery

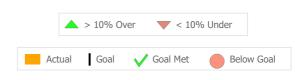


Data Submission Quality



Data Submitted to DMHAS by Month





^{*} State Avg based on 98 Active Supportive Housing – Scattered Site Programs