Positive Directions - The Center for Prevention an

Westport, CT

Monthly Trend

Connecticut Dept of Mental Health and Addiction Services
Provider Quality Dashboard

Reporting Period: July 2018 - June 2019 (Data as of Sep 16, 2019)

Provider Activity Measure Actual 1 Yr Ago Variance % Unique Clients 22 13 69% ▲ Admits 16 10 60% ▲

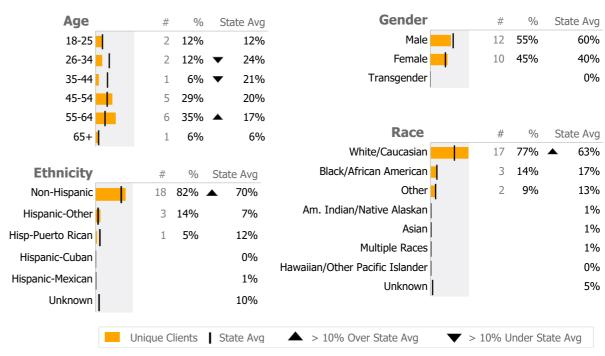
 Admits
 16
 10
 60% ▲

 Discharges
 8
 7
 14% ▲

 Service Hours
 204
 70
 191% ▲



Client Demographics



Survey Data Not Available

420 Post Road SA OP 790200

Positive Directions - The Center for Prevention an Addiction - Outpatient - Standard Outpatient


Connecticut Dept of Mental Health and Addiction Services Program Quality Dashboard

Reporting Period: July 2018 - June 2019 (Data as of Sep 16, 2019)

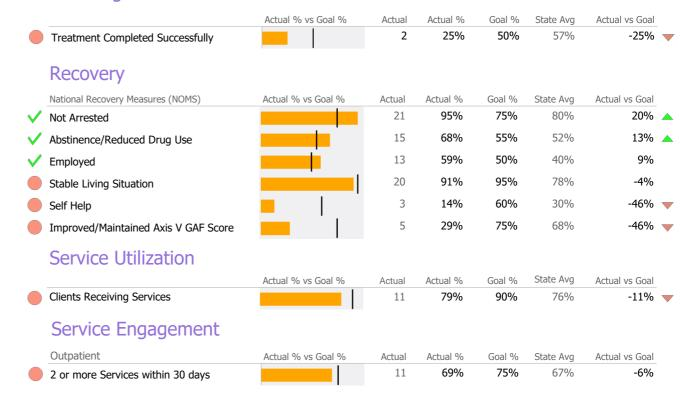
Program Activity

Measure	Actual	1 Yr Ago	Variance %	
Unique Clients	22	13	69%	•
Admits	16	10	60%	•
Discharges	8	7	14%	•
Service Hours	204	70	191%	•

Data Submission Quality



Discharge Outcomes









^{*} State Avg based on 116 Active Standard Outpatient Programs