#### **Pacific House (formerly Shelter for the Homeless)**

Stamford, CT

Connecticut Dept of Mental Health and Addiction Services
Provider Quality Dashboard

Reporting Period: July 2018 - June 2019 (Data as of Sep 16, 2019)

#### **Provider Activity** 1 Yr Ago Variance % Monthly Trend Measure Actual **Unique Clients** 68 52 31% 🔺 0% Admits 39 Discharges 31 32 -3% 60% ▲ Service Hours 955 596 Bed Days 2,250 2,507 -10% > 10% Under 1Yr Ago ▲ > 10% Over 1 Yr Ago Clients by Level of Care Program Type Level of Care Type % **Mental Health**

Case Management

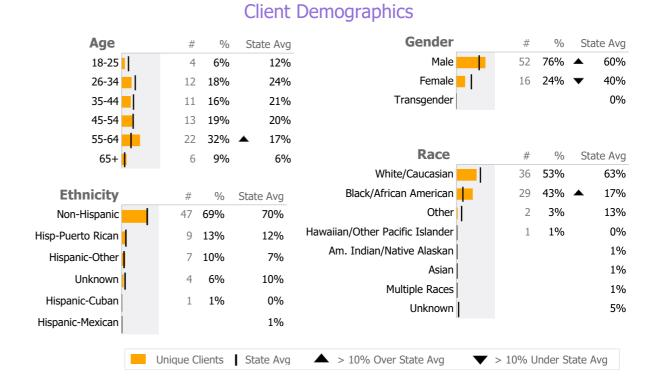
**Residential Services** 

41

27

60.3%

39.7%



Survey Data Not Available

#### **ODFC**

Pacific House (formerly Shelter for the Homeless)

Mental Health - Case Management - Supportive Housing - Scattered Site

Connecticut Dept of Mental Health and Addiction Services Program Quality Dashboard

Reporting Period: July 2018 - June 2019 (Data as of Sep 16, 2019)

## **Program Activity**

Measure	Actual	1 Yr Ago	Variance %	
Unique Clients	37	20	85%	•
Admits	18	12	50%	•
Discharges	8	8	0%	
Service Hours	309	99		

#### Recovery

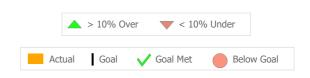
1	Clients Receiving Services		28	97%	90%	96%	7%	
		Actual % vs Goal %	Actual	Actual %	Goal %	State Avg	Actual vs Goal	
	Service Utilization							
	Stable Living Situation		12	32%	85%	85%	-53%	-
	National Recovery Measures (NOMS)	Actual % vs Goal %	Actual	Actual %	Goal %	State Avg	Actual vs Goal	

### **Data Submission Quality**

Data Entry	Actual	State Avg
Valid NOMS Data	90%	97%
On-Time Periodic	Actual	State Avg
6 Month Updates	6%	86%

Data Submitted to DMHAS by Month

		Jul A	Aug Se	р О	ct N	lov	Dec	Jan	Feb	Mar	Apr	May	Jun	% Months Submitted
Admissions	5													67%
Discharges	5													58%
Services														83%
	1 0	or more F	Records S	ubmitted	d to DM	IHAS								



<sup>\*</sup> State Avg based on 98 Active Supportive Housing – Scattered Site Programs

#### **Parkview South**

Pacific House (formerly Shelter for the Homeless) Mental Health - Residential Services - Transitional Connecticut Dept of Mental Health and Addiction Services Program Quality Dashboard

Reporting Period: July 2018 - June 2019 (Data as of Sep 16, 2019)

### **Program Activity**

Measure	Actual	1 Yr Ago	Variance %	
Unique Clients	27	29	-7%	
Admits	21	24	-13%	•
Discharges	23	24	-4%	
Service Hours	646	497	30%	•
Bed Days	2,250	2,507	-10%	

### **Data Submission Quality**

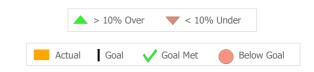
Data Entry	Actual	State Avg
Valid NOMS Data	87%	90%
On-Time Periodic	Actual	State Avg
6 Month Updates	N/A	100%
Cooccurring	Actual	State Avg
MH Screen Complete	92%	95%
SA Screen Complete	92%	96%
Diagnosis	Actual	State Avg
Valid Axis I Diagnosis	96%	98%
✓ Valid Axis V GAF Score	100%	91%
	•	

#### **Discharge Outcomes**



### Data Submitted to DMHAS by Month

		Jul	Aug	Sep	Oct	Nov	Dec	Jan	Feb	Mar	Apr	May	Jun	% Months Submitted
Admissions	5													92%
Discharges														75%
Services														100%
	1	or moi	re Recor	ds Subm	itted to	DMHAS								



<sup>\*</sup> State Avg based on 6 Active Transitional Programs

#### **Rapid Re-Housing Program - 250**

Pacific House (formerly Shelter for the Homeless)

Mental Health - Case Management - Supportive Housing - Scattered Site

Connecticut Dept of Mental Health and Addiction Services Program Quality Dashboard

Goal %

90%

State Avg

96%

Actual vs Goal

N/A 🔻

Reporting Period: July 2018 - June 2019 (Data as of Sep 16, 2019)

Actual %

0%

0

# **Program Activity**

Measure	Actual	1 Yr Ago	Variance %	
Unique Clients	4	4	0%	
Admits	-	3	-100%	•
Discharges	-	-		
Service Hours	-	-		

### Recovery

Clients Receiving Services

National Recovery Measures (NOMS)	Actual % vs Goal %	Actual	Actual %	Goal %	State Avg	Actual vs Goal
Stable Living Situation		3	75%	85%	85%	-10%
Service Utilization						

Actual % vs Goal %

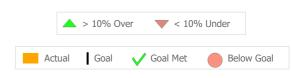
# **Data Submission Quality**

6 Month Updates	0%	86%
On-Time Periodic	Actual	State Avg
Valid NOMS Data	N/A	97%
Data Entry	Actual	State Avg

# Data Submitted to DMHAS by Month

1 or more Records Submitted to DMHAS

	Jui	Aug	Sep	Oct	IVOV	Dec	Jan	reb	Mar	Apr	May	Jun	% Months Submitted
Admissions													0%
Discharges													0%
Services													0%



<sup>\*</sup> State Avg based on 98 Active Supportive Housing – Scattered Site Programs