Optimus Health Care-Bennett Behavioral Health

Stamford, CT

Connecticut Dept of Mental Health and Addiction Services Provider Quality Dashboard

Reporting Period: July 2018 - June 2019 (Data as of Sep 16, 2019)

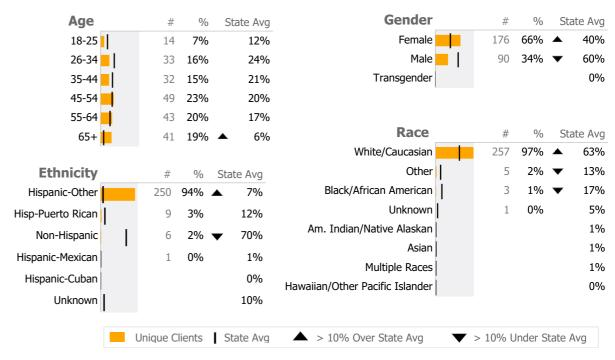
Provider Activity

1 \/w A = = \/====== 0/

Monthly Trend	Measure	Actual	I Yr Ago	variance %	
1	Unique Clients	266	315	-16%	•
	Admits	118	76	55%	•
_/	Discharges	133	160	-17%	•
$\checkmark\!$	Service Hours	690	439	57%	•



Client Demographics



Survey Data Not Available

Health Education/Disease Prevention

Optimus Health Care-Bennett Behavioral Health Mental Health - Other - Integrated Primary Care Connecticut Dept of Mental Health and Addiction Services
Program Quality Dashboard
Reporting Period: July 2018 - June 2019 (Data as of Sep 16, 2019)

Program Activity

Measure	Actual	1 Yr Ago	Variance %
Unique Clients	0		
Admits	-	-	
Discharges	-	-	
Service Hours	_	_	

Cooccurring	Actual	State Avg
MH Screen Complete	N/A	N/A
SA Screen Complete	N/A	N/A

Data Submitted to DMHAS by Month

Jul Aug Sep Oct Nov Dec Jan Feb Mar Apr May Jun % Months Submitted

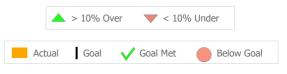
Admissions

Discharges

Oct Nov Dec Jan Feb Mar Apr May Jun % Months Submitted

0%

1 or more Records Submitted to DMHAS



^{*} State Avg based on 0 Active Integrated Primary Care Programs

Integrated Primary & BH Care - PIC

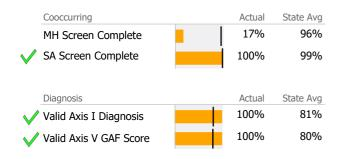
Optimus Health Care-Bennett Behavioral Health

Other - Other - Integrated Primary Care

Connecticut Dept of Mental Health and Addiction Services
Program Quality Dashboard
Reporting Period: July 2018 - June 2019 (Data as of Sep 16, 2019)

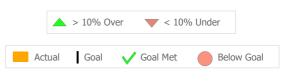
Program Activity

Measure	Actual	1 Yr Ago	Variance %		
Unique Clients	6				
Admits	6	-			
Discharges	-	-			
Service Hours	_	_			



Data Submitted to DMHAS by Month

	Jı	ul A	ug S	Sep	Oct	Nov	Dec	Jan	Feb	Mar	Apr	May	Jun	% Months Submitted
Admissions														25%
Discharges														0%
Services														0%
	1 or	more R	Records	Submit	ted to D	MHAS								



^{*} State Avg based on 6 Active Integrated Primary Care Programs

MAT - Buprenorphine

Optimus Health Care-Bennett Behavioral Health

Addiction - Medication Assisted Treatment - Buprenorphine Maintenance

Connecticut Dept of Mental Health and Addiction Services Program Quality Dashboard

Reporting Period: July 2018 - June 2019 (Data as of Sep 16, 2019)

Program Activity

Measure	Actual	I Yr Ago	variance %	
Unique Clients	0			
Admits	-	-		
Discharges	_	_		

Data Submission Quality

Data Entry	Actual	State Avg
Valid NOMS Data	N/A	94%
Valid TEDS Data	N/A	99%
	•	
On-Time Periodic	Actual	State Avg
6 Month Updates	N/A	38%

Cooccurring	Actual	State Avg
MH Screen Complete	N/A	82%
SA Screen Complete	N/A	97%

Discharge Outcomes

	Actual % vs Goal %	Actual	Actual %	Goal %	State Avg	Actual vs Goal	
Treatment Completed Successfully		N/A	N/A	50%	52%	N/A	
Recovery							
National Recovery Measures (NOMS)	Actual % vs Goal %	Actual	Actual %	Goal %	State Avg	Actual vs Goal	
Abstinence/Reduced Drug Use		N/A	N/A	55%	61%	-55%	
Employed	ľ	N/A	N/A	50%	35%	-50%	
Improved/Maintained Axis V GAF Score	· 1	N/A	N/A	75%	57%	-75%	_
Not Arrested	İ	N/A	N/A	75%	89%	-75%	
Self Help	1	N/A	N/A	60%	32%	-60%	
Stable Living Situation		N/A	N/A	95%	88%	-95%	

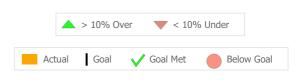
Data Submitted to DMHAS by Month

Jul Aug Sep Oct Nov Dec Jan Feb Mar Apr May Jun % Months Submitted

Admissions

Discharges





^{*} State Avg based on 23 Active Buprenorphine Maintenance Programs

MAT- Naltrexone

SA Screen Complete

Optimus Health Care-Bennett Behavioral Health Addiction - Medication Assisted Treatment - Naltrexone Connecticut Dept of Mental Health and Addiction Services Program Quality Dashboard

Actual vs Goal

State Ava

Reporting Period: July 2018 - June 2019 (Data as of Sep 16, 2019)

Actual %

Program Activity

Measure	Actual	1 Yr Ago	Variance %
Unique Clients	0		
Admits	-	-	
Discharges	-	-	

Data Submission Quality

Bata Babilliboloti Quality								
Data Entry		Actual	State Avg					
Valid NOMS Data		N/A	80%					
Valid TEDS Data		N/A	99%					
On-Time Periodic		Actual	State Avg					
6 Month Updates		N/A	23%					
Cooccurring		Actual	State Avg					
MH Screen Complete		N/A	84%					

Discharge Outcomes

	Actual 70 VS Goal 70	Actual	Actual 70	Guai 70	State Avg	Actual vs Goal	
Treatment Completed Successfully		N/A	N/A	50%	61%	N/A	
Recovery							
National Recovery Measures (NOMS)	Actual % vs Goal %	Actual	Actual %	Goal %	State Avg	Actual vs Goal	
Abstinence/Reduced Drug Use		N/A	N/A	55%	58%	-55%	
Employed	ľ	N/A	N/A	50%	21%	-50%	
Improved/Maintained Axis V GAF Score		N/A	N/A	75%	72%	-75%	
Not Arrested	İ	N/A	N/A	75%	79%	-75%	
Self Help		N/A	N/A	60%	39%	-60% 🔻	
Stable Living Situation		N/A	N/A	95%	81%	-95% 🔻	

Actual % vs Goal %

Data Submitted to DMHAS by Month

1 or more Records Submitted to DMHAS

Admissions

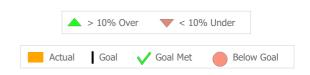
Jul Aug Sep Oct Nov Dec Jan Feb Mar Apr May Jun % Months Submitted

O%

Discharges

100%

N/A



^{*} State Avg based on 8 Active Naltrexone Programs

Outreach and Engagement Program 291

Optimus Health Care-Bennett Behavioral Health

Mental Health - Case Management - Outreach & Engagement

Connecticut Dept of Mental Health and Addiction Services Program Quality Dashboard

Reporting Period: July 2018 - June 2019 (Data as of Sep 16, 2019)

Program Activity

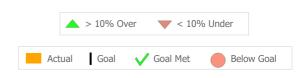
Measure	Actual	1 Yr Ago	Variance %	
Unique Clients	261	315	-17%	•
Admits	112	76	47%	•
Discharges	127	160	-21%	•
Service Hours	687	439	57%	•

Service Engagement



Data Submitted to DMHAS by Month

		Jul	Aug	Sep	Oct	Nov	Dec	Jan	Feb	Mar	Apr	May	Jun	% Months Submitted
Admission	S													100%
Discharges	5													17%
Services														67%
	1 or more Records Submitted to DMHAS													



^{*} State Avg based on 45 Active Outreach & Engagement Programs

Recovery Coach/Peer Services

Optimus Health Care-Bennett Behavioral Health

Addiction - Recovery Support - Peer Based Mentoring

Connecticut Dept of Mental Health and Addiction Services Program Quality Dashboard

Reporting Period: July 2018 - June 2019 (Data as of Sep 16, 2019)

Program Activity

Measure	Actual	1 Yr Ago	Variance %
Unique Clients	0		
Admits	-	-	
Discharges	-	-	

Data Submitted to DMHAS by Month
Jul Aug Sep Oct Nov Dec Jan Feb

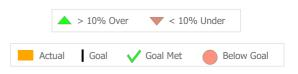
Admissions

Jul Aug Sep Oct Nov Dec Jan Feb Mar Apr May Jun % Months Submitted

O%

Discharges

1 or more Records Submitted to DMHAS



^{*} State Avg based on 5 Active Peer Based Mentoring Programs