Office of the Commissioner

Hartford, CT

Connecticut Dept of Mental Health and Addiction Services Provider Quality Dashboard

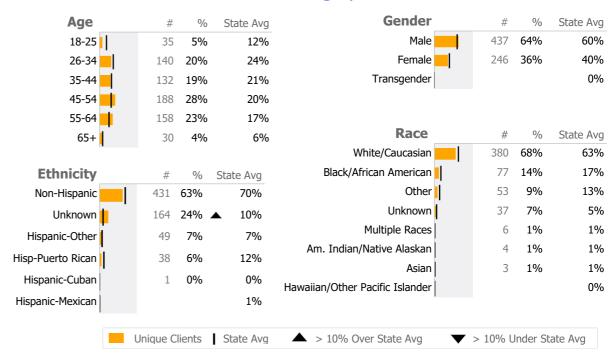
Reporting Period: July 2018 - June 2019 (Data as of Sep 16, 2019)

Provider Activity

leasure	Actual	1 Yr Ago	Variance %	
Jnique Clients	683	593	15%	•
Admits	302	297	2%	
Discharges	217	185	17%	•
Service Hours	854	667	28%	•
	Unique Clients Admits Discharges	Unique Clients 683 Admits 302 Discharges 217	Unique Clients 683 593 Admits 302 297 Discharges 217 185	Unique Clients 683 593 15% Admits 302 297 2% Discharges 217 185 17%



Client Demographics



Survey Data Not Available

ABI ConsultRegion I-A - SWCMHS

Office of the Commissioner

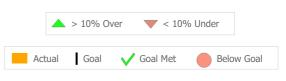
Mental Health - Consultation - Consultation

Connecticut Dept of Mental Health and Addiction Services
Program Quality Dashboard
Reporting Period: July 2018 - June 2019 (Data as of Sep 16, 2019)

Program Activity

Measure	Actual	1 Yr Ago	Variance %	
Unique Clients	60	88	-32%	lacktriangle
Admits	4	49	-92%	•
Discharges	13	32	-59%	•
Service Hours	12	104	-89%	•





^{*} State Avg based on 10 Active Consultation Programs

ABI ConsultRegion II-A - CMHC

Office of the Commissioner

Mental Health - Consultation - Consultation

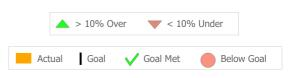
Connecticut Dept of Mental Health and Addiction Services Program Quality Dashboard

Reporting Period: July 2018 - June 2019 (Data as of Sep 16, 2019)

Program Activity

Measure	Actual	1 Yr Ago	Variance %	
Unique Clients	91	68	34%	•
Admits	41	37	11%	•
Discharges	38	17	124%	•
Service Hours	193	81	140%	•

		Jul	Aug	Sep	Oct	Nov	Dec	Jan	Feb	Mar	Apr	May	Jun	% Months Submitted
Admission	s													100%
Discharges	5													100%
Services														100%
	1	or mo	re Recor	ds Subm	itted to	DMHAS								



^{*} State Avg based on 10 Active Consultation Programs

ABI ConsultRegion II-B - RVS

Office of the Commissioner

Mental Health - Consultation - Consultation

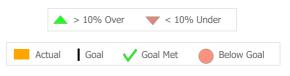
Connecticut Dept of Mental Health and Addiction Services Program Quality Dashboard

Reporting Period: July 2018 - June 2019 (Data as of Sep 16, 2019)

Program Activity

Measure	Actual	1 Yr Ago	Variance %	
Unique Clients	80	76	5%	
Admits	31	33	-6%	
Discharges	38	27	41%	•
Service Hours	112	126	-12%	•

	J	ul Au	g Sep	Oct	Nov	Dec	Jan	Feb	Mar	Apr	May	Jun	% Months Submitted
Admission	S												100%
Discharges	5												100%
Services													42%
	1 or	more Re	ecords Su	omitted to	DMHAS	5							



^{*} State Avg based on 10 Active Consultation Programs

ABI ConsultRegion III-A - SMHA

Office of the Commissioner

Mental Health - Consultation - Consultation

Connecticut Dept of Mental Health and Addiction Services Program Quality Dashboard

Reporting Period: July 2018 - June 2019 (Data as of Sep 16, 2019)

Program Activity

Measure	Actual	1 Yr Ago	Variance %
Unique Clients	158	169	-7%
Admits	68	67	1%
Discharges	83	80	4%
Service Hours	191	174	10%

		ul Aug	Sep	Oct	Nov	Dec	Jan	Feb	Mar	Apr	May	Jun	% Months Submitted
Admission	s												92%
Discharge	S												58%
Services													100%
	1 01	r more Reco	rds Subi	mitted to	DMHAS								



^{*} State Avg based on 10 Active Consultation Programs

ABI ConsultRegion IV-A - CRMHC

Office of the Commissioner

Mental Health - Consultation - Consultation

Connecticut Dept of Mental Health and Addiction Services Program Quality Dashboard

Reporting Period: July 2018 - June 2019 (Data as of Sep 16, 2019)

Program Activity

Measure	Actual	1 Yr Ago	Variance %	
Unique Clients	104	57	82%	•
Admits	51	32	59%	•
Discharges	3	4	-25%	•
Service Hours	18	3		

	Jul	Aug	Sep	Oct	Nov	Dec	Jan	Feb	Mar	Apr	May	Jun	% Months Submitted
Admissions													58%
Discharges													25%
Services													33%
	1 or n	nore Reco	rds Subr	nitted to	DMHAS	;							



^{*} State Avg based on 10 Active Consultation Programs

ABI ConsultRegion V-A - WCMHN

Office of the Commissioner

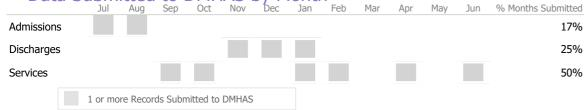
Mental Health - Consultation - Consultation

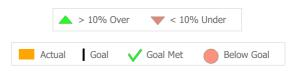
Connecticut Dept of Mental Health and Addiction Services Program Quality Dashboard

Reporting Period: July 2018 - June 2019 (Data as of Sep 16, 2019)

Program Activity

Measure	Actual	1 Yr Ago	Variance %	
Unique Clients	68	75	-9%	
Admits	4	26	-85%	•
Discharges	7	11	-36%	•
Service Hours	25	10	144%	•





^{*} State Avg based on 10 Active Consultation Programs

ABI ConsultRegion V-B - WCMHN

Office of the Commissioner

Mental Health - Consultation - Consultation

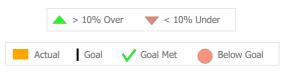
Connecticut Dept of Mental Health and Addiction Services Program Quality Dashboard

Reporting Period: July 2018 - June 2019 (Data as of Sep 16, 2019)

Program Activity

Measure	Actual	1 Yr Ago	Variance %	
Unique Clients	94	57	65%	•
Admits	37	30	23%	•
Discharges	9	-		
Service Hours	205	166	24%	•

	Jul	Aug	Sep	Oct	Nov	Dec	Jan	Feb	Mar	Apr	May	Jun	% Months Submitted
Admission	s												92%
Discharge	S												8%
Services													100%
	1 or m	ore Reco	rds Subr	nitted to	DMHAS								



^{*} State Avg based on 10 Active Consultation Programs

ABI Occupational Therapy Service

Office of the Commissioner

Mental Health - Consultation - Consultation

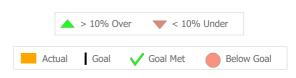
Connecticut Dept of Mental Health and Addiction Services Program Quality Dashboard

Reporting Period: July 2018 - June 2019 (Data as of Sep 16, 2019)

Program Activity

Measure	Actual	1 Yr Ago	Variance %	
Unique Clients	77	26	196%	•
Admits	66	23	187%	•
Discharges	26	14	86%	•
Service Hours	97	3		

	J	ul Aug	g Sep	Oct	Nov	Dec	Jan	Feb	Mar	Apr	May	Jun	% Months Submitted
Admissions	5												100%
Discharges	;												67%
Services													50%
	1 0	r more Re	cords Sub	mitted to	DMHAS								



^{*} State Avg based on 10 Active Consultation Programs

OOC PREADMIT

Office of the Commissioner

Mental Health - Other - Screening

Connecticut Dept of Mental Health and Addiction Services Program Quality Dashboard

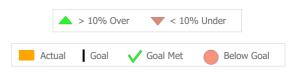
Reporting Period: July 2018 - June 2019 (Data as of Sep 16, 2019)

Program Activity

Measure	Actual	1 Yr Ago	Variance %
Unique Clients	0		
Admits	-	-	
Discharges	-	-	

Data Submitted to DMHAS by Month
Jul Aug Sep Oct Nov Dec Jan Feb

1 or more Records Submitted to DMHAS



^{*} State Avg based on 0 Active Screening Programs