Kuhn Employment Opportunities Inc.

Meriden, CT

Connecticut Dept of Mental Health and Addiction Services Provider Quality Dashboard

Reporting Period: July 2018 - June 2019 (Data as of Sep 16, 2019)

Provider Activity

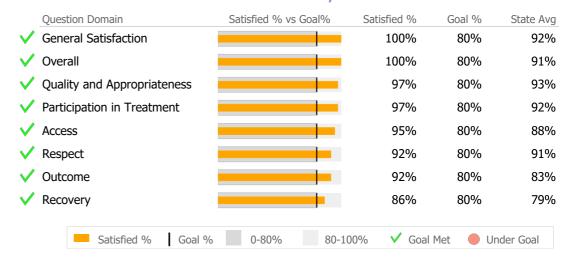




Clients by Level of Care

Program Type	Type Level of Care Type				
Mental Health					
	Employment Services		163	100.0%	

Consumer Satisfaction Survey (Based on 42 FY18 Surveys)



Client Demographics

Age		#	%	State Avg	Gender	#	%	State Avg
18-25		9 6	%	12%	Female	83	51%	40 %
26-34	3	32 20	%	24%	Male	79	49%	▼ 60%
35-44	3	32 20	%	21%	Transgender			0%
45-54	4	10 25	%	20%				
55-64	4	26	%	17%				
65+		8 5	%	6%	Race	#	%	State Avg
					White/Caucasian	124	76%	▲ 63%
Ethnicity	÷	4 9	%	State Avg	Black/African American	26	16%	17%
Non-Hispanic	15	929	% .	▲ 70%	Other	12	7%	13%
Hisp-Puerto Rican		8 59	%	12%	Unknown	1	1%	5%
Hispanic-Other		3 2 9	%	7%	Am. Indian/Native Alaskan			1%
Unknown		2 19	%	10%	Asian			1%
•		_ 1,	/0		Multiple Races			1%
Hispanic-Cuban				0%	Hawaiian/Other Pacific Islander			0%
Hispanic-Mexican				1%	'			
	Unique	Client	S	State Avg	▲ > 10% Over State Avg	> 10% l	Jnder S	tate Avg

Supported Employment 370270

Kuhn Employment Opportunities Inc.

Mental Health - Employment Services - Employment Services

Connecticut Dept of Mental Health and Addiction Services Program Quality Dashboard

Reporting Period: July 2018 - June 2019 (Data as of Sep 16, 2019)

Program Activity

Measure	Actual	1 Yr Ago	Variance %	
Unique Clients	152	133	14%	•
Admits	66	44	50%	•
Discharges	65	45	44%	•
Service Hours	2,317	1,979	17%	•

Recovery

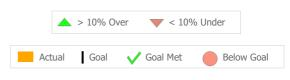
	National Recovery Measures (NOMS)	Actual % vs Goal %	Actual	Actual %	Goal %	State Avg	Actual vs Goal
/	Employed		55	36%	35%	42%	1%
	Service Utilization						
		Actual % vs Goal %	Actual	Actual %	Goal %	State Avg	Actual vs Goal
V	Clients Receiving Services		92	99%	90%	97%	9%

Data Submission Quality

Data Entry	Actual	State Avg
✓ Valid NOMS Data	100%	95%
On-Time Periodic	Actual	State Avg
√ 6 Month Updates	100%	95%

Data Submitted to DMHAS by Month

	Jul	Aug	Sep	Oct	Nov	Dec	Jan	Feb	Mar	Apr	May	Jun	% Months Submitted
Admissions													100%
Discharges													83%
Services													100%
	1 or mo	re Recoi	rds Subm	nitted to	DMHAS								



^{*} State Avg based on 43 Active Employment Services Programs

Voc Mentor Program 307-272

Kuhn Employment Opportunities Inc.

Mental Health - Employment Services - Employment Services

Connecticut Dept of Mental Health and Addiction Services Program Quality Dashboard

90%

97%

10%

Reporting Period: July 2018 - June 2019 (Data as of Sep 16, 2019)

Program Activity

Measure	Actual	1 Yr Ago	Variance %	
Unique Clients	12	13	-8%	
Admits	1	2	-50%	•
Discharges	1	2	-50%	•
Service Hours	125	213	-41%	•

Recovery


Clients Receiving Services



11

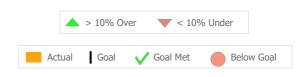
100%

Data Submission Quality



Data Submitted to DMHAS by Month





^{*} State Avg based on 43 Active Employment Services Programs