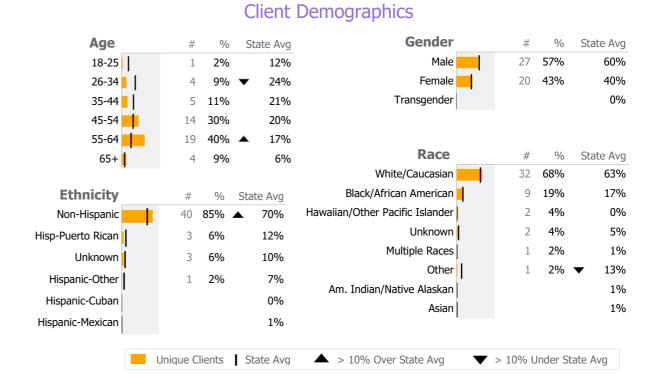
#### **Homes with Hope (formerly Interfaith Housing)**

Unknown, NA

Connecticut Dept of Mental Health and Addiction Services
Provider Quality Dashboard

Reporting Period: July 2018 - June 2019 (Data as of Sep 16, 2019)

#### **Provider Activity** 1 Yr Ago Variance % Monthly Trend Measure Actual **Unique Clients** 47 42 12% 🔺 Admits 9 Discharges 7 3 133% Service Hours 236 232 1% ▲ > 10% Over 1 Yr Ago > 10% Under 1Yr Ago Clients by Level of Care Program Type Level of Care Type % **Mental Health** Case Management 47 100.0%



Survey Data Not Available

#### **Next Step Dev Fair St126550**

Homes with Hope (formerly Interfaith Housing)

Mental Health - Case Management - Supportive Housing - Development

Connecticut Dept of Mental Health and Addiction Services Program Quality Dashboard

Reporting Period: July 2018 - June 2019 (Data as of Sep 16, 2019)

## **Program Activity**

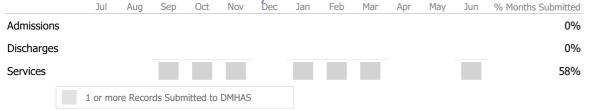
Measure	Actual	1 Yr Ago	Variance %
Unique Clients	7	7	0%
Admits	-	-	
Discharges	-	-	
Service Hours	54	8	

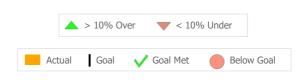
## Recovery

<b>V</b>	Clients Receiving Services		7	100%	90%	97%	10%	
		Actual % vs Goal %	Actual	Actual %	Goal %	State Avg	Actual vs Goal	
	Service Utilization							
	Stable Living Situation		2	29%	85%	91%	-56%	
	National Recovery Measures (NOMS)	Actual % vs Goal %	Actual	Actual %	Goal %	State Avg	Actual vs Goal	

### **Data Submission Quality**

Data Entry	Actual	State Avg
Valid NOMS Data	80%	99%
On-Time Periodic	Actual	State Avg
6 Month Updates	0%	80%





<sup>\*</sup> State Avg based on 66 Active Supportive Housing – Development Programs

#### **Next Step Dev. Hales Court, Westport**

Homes with Hope (formerly Interfaith Housing)

Mental Health - Case Management - Supportive Housing - Development

Connecticut Dept of Mental Health and Addiction Services Program Quality Dashboard

Reporting Period: July 2018 - June 2019 (Data as of Sep 16, 2019)

## **Program Activity**

Measure	Actual	1 Yr Ago	Variance %
Unique Clients	14	13	8%
Admits	1	-	
Discharges	2	-	
Service Hours	84	15	

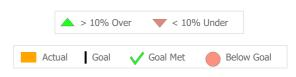
#### Recovery

<b>V</b>	Clients Receiving Services		12	100%	90%	97%	10%
		Actual % vs Goal %	Actual	Actual %	Goal %	State Avg	Actual vs Goal
	Service Utilization						
	Stable Living Situation		5	36%	85%	91%	-49%
	National Recovery Measures (NOMS)	Actual % vs Goal %	Actual	Actual %	Goal %	State Avg	Actual vs Goal

## **Data Submission Quality**

Data Entry	Actual	State Avg
Valid NOMS Data	96%	99%
On-Time Periodic	Actual	State Avg
6 Month Updates	0%	80%





<sup>\*</sup> State Avg based on 66 Active Supportive Housing – Development Programs

#### **Next Steps SupportiveHsg126551**

Homes with Hope (formerly Interfaith Housing)

Mental Health - Case Management - Supportive Housing - Development

Connecticut Dept of Mental Health and Addiction Services Program Quality Dashboard

Reporting Period: July 2018 - June 2019 (Data as of Sep 16, 2019)

## **Program Activity**

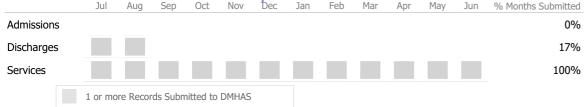
Measure	Actual	1 Yr Ago	Variance %	
Unique Clients	13	16	-19%	•
Admits	-	-		
Discharges	5	3	67%	•
Service Hours	92	208	-56%	•

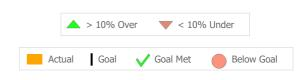
## Recovery



## **Data Submission Quality**

Data Entry	Actual	State Avg
✓ Valid NOMS Data	100%	99%
On-Time Periodic	Actual	State Avg
6 Month Updates	75%	80%





<sup>\*</sup> State Avg based on 66 Active Supportive Housing – Development Programs

#### **Permanent Supportive Housing**

Homes with Hope (formerly Interfaith Housing)

Mental Health - Case Management - Supportive Housing - Scattered Site

Connecticut Dept of Mental Health and Addiction Services Program Quality Dashboard

Reporting Period: July 2018 - June 2019 (Data as of Sep 16, 2019)

## **Program Activity**

Measure	Actual	1 Yr Ago	Variance %	
Unique Clients	15	7	114%	•
Admits	8	-		
Discharges	-	-		
Service Hours	5	1		

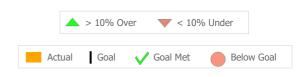
## Recovery

National Recovery Measures (NOMS)	Actual % vs Goal %	Actual	Actual %	Goal %	State Avg	Actual vs Goal	
Stable Living Situation		7	47%	85%	85%	-38%	_
Service Utilization							
	Actual % vs Goal %	Actual	Actual %	Goal %	State Avg	Actual vs Goal	
Clients Receiving Services		1	7%	90%	96%	-83%	

## **Data Submission Quality**

Data Entry	Actual	State Avg
Valid NOMS Data	90%	97%
On-Time Periodic	Actual	State Avg
6 Month Updates	0%	86%

	Jul	Aug	Sep	Oct	Nov	Dec	Jan	Feb	Mar	Apr	May	Jun	% Months Submitted
Admissions													17%
Discharges													0%
Services													42%
	1 or mo	ore Record	ds Subm	nitted to	DMHAS								



<sup>\*</sup> State Avg based on 98 Active Supportive Housing – Scattered Site Programs