Connecticut Dept of Mental Health and Addiction Services
Provider Quality Dashboard

Reporting Period: July 2018 - June 2019 (Data as of Sep 16, 2019)

### **Provider Activity**

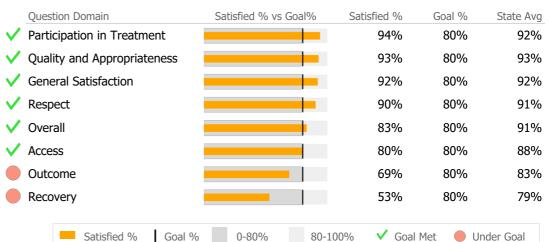




#### Clients by Level of Care

Program Type	Level of Care Type	#	%
<b>Mental Health</b>			
	Outpatient	168	47.6%
	Other	74	21.0%
	Case Management	73	20.7%
	Residential Services	38	10.8%

## Consumer Satisfaction Survey (Based on 89 FY18 Surveys)



#### **Client Demographics**

Age		# %	State Avg	Gender	#	%	State Avg			
18-25	g	4 27%	12%	Female	186	54%	<b>40</b> %			
26-34	5	5 16%	24%	Male	161	46%	<b>▼</b> 60%			
35-44	4	5 13%	21%	Transgender			0%			
45-54	6	6 19%	20%							
55-64	5	4 16%	17%							
65+	3	3 10%	6%	Race	#	%	State Avg			
				White/Caucasian	142	41%	<b>▼</b> 63%			
<b>Ethnicity</b>	7	¢ %	State Avg	Other 📙	88	25%	<b>13</b> %			
Non-Hispanic	202	2 58%	<b>▼</b> 70%	Black/African American	55	16%	17%			
Hisp-Puerto Rican	100	5 30%	<b>12</b> %	Unknown	52	15%	5%			
Hispanic-Other	2	7 8%	7%	Asian	10	3%	1%			
Unknown	12	2 3%	10%	Hawaiian/Other Pacific Islander	1	0%	0%			
(1				Am. Indian/Native Alaskan			1%			
Hispanic-Cuban		1 0%	0%	Multiple Races			1%			
Hispanic-Mexican			1%							
Unique Clients										

#### Eli's Retreat 610242

Hartford Hospital

Mental Health - Residential Services - MH Intensive Res. Rehabilitation

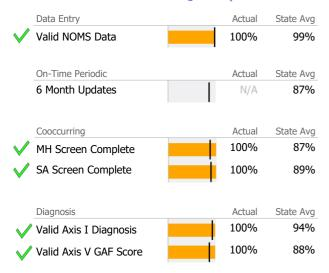
Connecticut Dept of Mental Health and Addiction Services Program Quality Dashboard

Reporting Period: July 2018 - June 2019 (Data as of Sep 16, 2019)

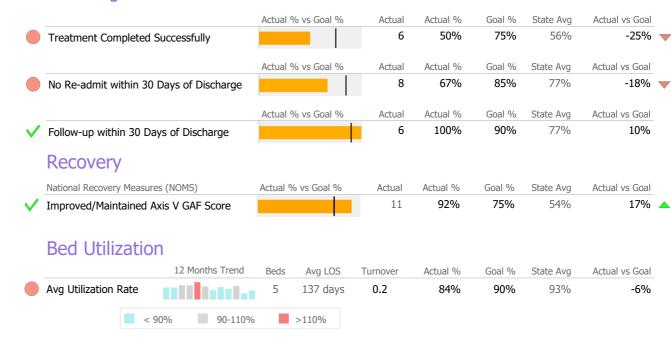
## **Program Activity**

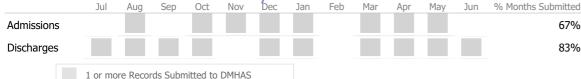
Measure	Actual	1 Yr Ago	Variance %	
Unique Clients	15	19	-21%	•
Admits	10	14	-29%	•
Discharges	12	14	-14%	•
Bed Days	1,541	1,707	-10%	

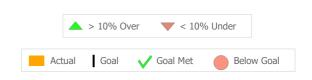
## **Data Submission Quality**



### **Discharge Outcomes**







<sup>\*</sup> State Avg based on 27 Active MH Intensive Res. Rehabilitation Programs

### Connecticut Dept of Mental Health and Addiction Services Program Quality Dashboard

Reporting Period: July 2018 - June 2019 (Data as of Sep 16, 2019)

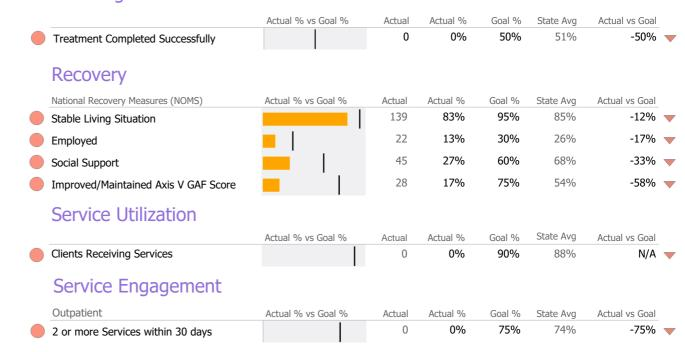
## **Program Activity**

Measure	Actual	1 Yr Ago	Variance %	
Unique Clients	168	225	-25%	•
Admits	-	41	-100%	•
Discharges	33	57	-42%	•
Service Hours	_	_		

### **Data Submission Quality**

Data Entry	Actual	State Avg
Valid NOMS Data	84%	91%
On-Time Periodic	Actual	State Avg
6 Month Updates	0%	60%
Cooccurring	Actual	State Avg
MH Screen Complete	2%	67%
SA Screen Complete	0%	68%
Diagnosis	Actual	State Avg
✓ Valid Axis I Diagnosis	100%	97%
✓ Valid Axis V GAF Score	99%	91%

#### **Discharge Outcomes**



		Jul	Aug	Sep	Oct	Nov	Dec	Jan	Feb	Mar	Apr	May	Jun	% Months Submitted
Admission	S													0%
Discharges	5													25%
Services														0%
	1	or mo	re Recor	ds Subm	itted to	DMHAS								



<sup>\*</sup> State Avg based on 94 Active Standard Outpatient Programs

#### Schizophrenia Rehab. Program

Hartford Hospital

Mental Health - Other - Other

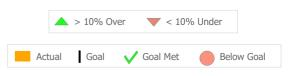
Connecticut Dept of Mental Health and Addiction Services Program Quality Dashboard

Reporting Period: July 2018 - June 2019 (Data as of Sep 16, 2019)

# **Program Activity**

Measure	Actual	1 Yr Ago	Variance %	
Unique Clients	74	84	-12%	•
Admits	17	27	-37%	•
Discharges	19	27	-30%	•

Dat	a	ubili	ILLEU	LU	וויוט		Dy I'	IUITU						
		Jul	Aug	Sep	Oct	Nov	Dec	Jan	Feb	Mar	Apr	May	Jun	% Months Submitted
Admission	S													75%
Discharges	5													75%
		1 or mo	re Record	ds Sub	mitted to	DMHA:	S							



<sup>\*</sup> State Avg based on 18 Active Other Programs

#### **Todd House Group Res. 624-240**

Hartford Hospital

Mental Health - Residential Services - MH Intensive Res. Rehabilitation


Connecticut Dept of Mental Health and Addiction Services Program Quality Dashboard

Reporting Period: July 2018 - June 2019 (Data as of Sep 16, 2019)

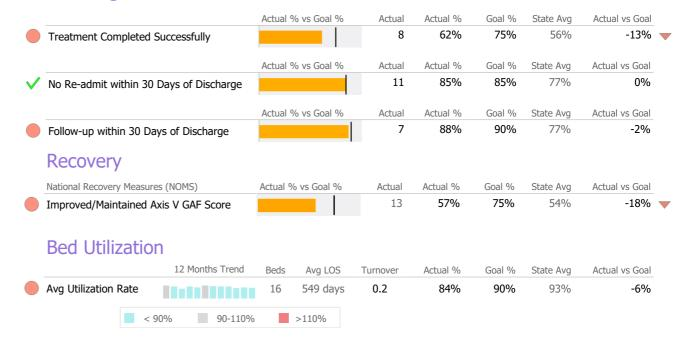
### **Program Activity**

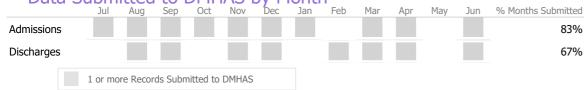
Measure	Actual	1 Yr Ago	Variance %	
Unique Clients	27	26	4%	
Admits	14	11	27%	•
Discharges	13	12	8%	
Bed Davs	4.884	5.348	-9%	

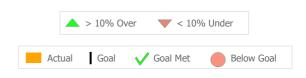
# **Data Submission Quality**



#### **Discharge Outcomes**







<sup>\*</sup> State Avg based on 27 Active MH Intensive Res. Rehabilitation Programs

#### **Young Adult Case Management**

Hartford Hospital

Mental Health - Case Management - Standard Case Management

Connecticut Dept of Mental Health and Addiction Services Program Quality Dashboard

Reporting Period: July 2018 - June 2019 (Data as of Sep 16, 2019)

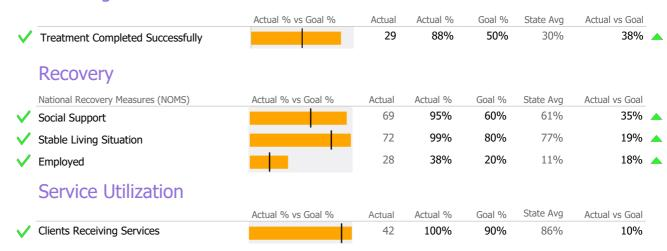
# **Program Activity**

Measure	Actual	1 Yr Ago	Variance %
Unique Clients	73	68	7%
Admits	39	38	3%
Discharges	33	34	-3%
Service Hours	8,755	5,401	62% 🔺

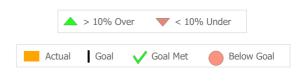
## **Data Submission Quality**

	Data Entry	Actual	State Avg
<b>\</b>	Valid NOMS Data	100%	93%
	On-Time Periodic	Actual	State Avg
	6 Month Updates	5%	69%

#### Discharge Outcomes



	J	ul Aug	Sep	Oct	Nov	Dec	Jan	Feb	Mar	Apr	May	Jun	% Months Submitted
Admissions	5 <u> </u>												100%
Discharges	;												75%
Services													42%
	10	r more Reco	5										



<sup>\*</sup> State Avg based on 26 Active Standard Case Management Programs