Guardian Ad Litem

Naugatuck, CT

Connecticut Dept of Mental Health and Addiction Services Provider Quality Dashboard

Reporting Period: July 2018 - June 2019 (Data as of Sep 16, 2019)

Provider Activity





Clients by Level of Care

| Program Type | Level of Care Type | # | % |
|---------------|--------------------|-----|--------|
| Mental Health | | | |
| | Case Management | 130 | 100.0% |

Consumer Satisfaction Survey (Based on 102 FY18 Surveys)



Client Demographics

| Age | | # | % | State Avg | Gender | # | % | State Avg |
|-------------------|---|----------|--------|--------------|---------------------------------|---------|----------|-----------|
| 18-25 | | 3 | 2% | 12% | Male | 69 | 53% | 60% |
| 26-34 | | 28 | 22% | 24% | Female | 61 | 47% | 40% |
| 35-44 | | 18 | 14% | 21% | Transgender | | | 0% |
| 45-54 | | 24 | 18% | 20% | | | | |
| 55-64 | • | 41 | 32% | ▲ 17% | | | | |
| 65+ | | 16 | 12% | 6% | Race | # | % | State Avg |
| | | | | | White/Caucasian | 88 | 68% | 63% |
| Ethnicity | | # | % | State Avg | Black/African American 📙 | 32 | 25% | 17% |
| Non-Hispanic | | 119 | 92% | ▲ 70% | Other | 8 | 6% | 13% |
| Hispanic-Other | | 6 | 5% | 7% | Asian | 1 | 1% | 1% |
| Hisp-Puerto Rican | | 5 | 4% | 12% | Unknown | 1 | 1% | 5% |
| Hispanic-Cuban | | | | 0% | Am. Indian/Native Alaskan | | | 1% |
| · | | | | | Multiple Races | | | 1% |
| Hispanic-Mexican | | | | 1% | Hawaiian/Other Pacific Islander | | | 0% |
| Unknown | | | | 10% | ' | | | |
| | | Jnique C | lients | State Avg | ▲ > 10% Over State Avg | > 10% \ | Inder St | ate Avg |

Melissa's Project - Region 2 - 524301

Guardian Ad Litem

Mental Health - Case Management - Standard Case Management

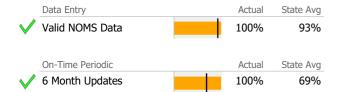
Connecticut Dept of Mental Health and Addiction Services
Program Quality Dashboard

Reporting Period: July 2018 - June 2019 (Data as of Sep 16, 2019)

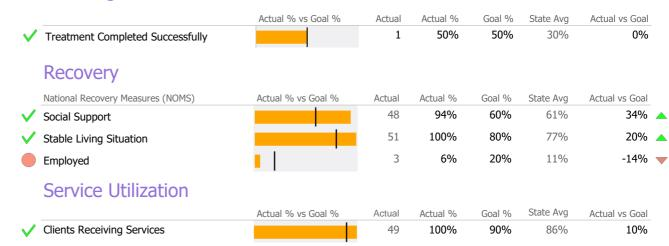
Program Activity

| Measure | Actual | 1 Yr Ago | Variance % | |
|----------------|--------|----------|------------|---|
| Unique Clients | 51 | 81 | -37% | • |
| Admits | 4 | 7 | -43% | • |
| Discharges | 2 | 36 | -94% | • |
| Service Hours | 1,479 | 3,315 | -55% | • |

Data Submission Quality



Discharge Outcomes



Data Submitted to DMHAS by Month

| | J | ul Au | g Sep | Oct | Nov | Dec | Jan | Feb | Mar | Apr | May | Jun | % Months Submitted |
|-----------|-----|---------|-----------|------------|-------|-----|-----|-----|-----|-----|-----|-----|--------------------|
| Admission | S | | | | | | | | | | | | 33% |
| Discharge | S | | | | | | | | | | | | 17% |
| Services | | | | | | | | | | | | | 100% |
| | 1 0 | more Re | ecords Su | bmitted to | DMHAS | | | | | | | | |



^{*} State Avg based on 26 Active Standard Case Management Programs

Melissa's Project Region 5 - 524300

Guardian Ad Litem

Mental Health - Case Management - Standard Case Management

Connecticut Dept of Mental Health and Addiction Services Program Quality Dashboard

Reporting Period: July 2018 - June 2019 (Data as of Sep 16, 2019)

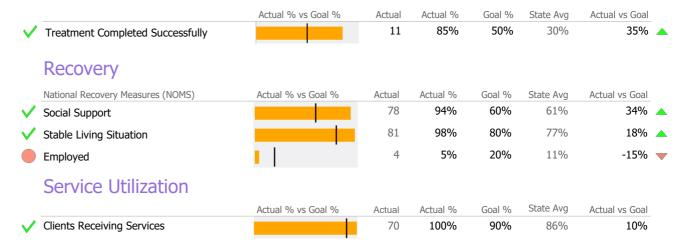
Program Activity

| Measure | Actual | 1 Yr Ago | Variance % | |
|----------------|--------|----------|------------|------------------|
| Unique Clients | 82 | 99 | -17% | lacktriangledown |
| Admits | 13 | 11 | 18% | • |
| Discharges | 13 | 30 | -57% | • |
| Service Hours | 1,893 | 4,861 | -61% | • |

Data Submission Quality

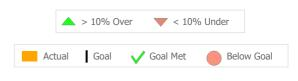


Discharge Outcomes



Data Submitted to DMHAS by Month

| | | Jul | Aug | Sep | Oct | Nov | Dec | Jan | Feb | Mar | Apr | May | Jun | % Months Submitted |
|------------|-----|-------|---------|---------|-----------|-------|-----|-----|-----|-----|-----|-----|-----|--------------------|
| Admissions | | | | | | | | | | | | | | 83% |
| Discharges | | | | | | | | | | | | | | 75% |
| Services | | | | | | | | | | | | | | 100% |
| | 1 0 | r mor | e Recor | ds Subi | mitted to | DMHAS | | | | | | | | |



^{*} State Avg based on 26 Active Standard Case Management Programs