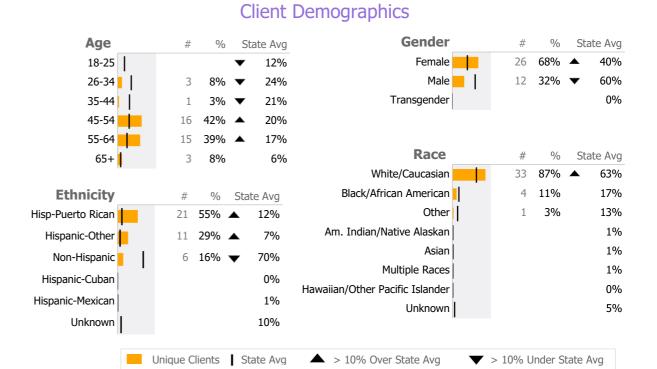
#### **Charter Oak Health Center**

Hartford, CT

Connecticut Dept of Mental Health and Addiction Services Provider Quality Dashboard

Reporting Period: July 2018 - June 2019 (Data as of Sep 16, 2019)

#### **Provider Activity** Monthly Trend Measure Actual 1 Yr Ago Variance % **Unique Clients** 38 Admits 38 Discharges Service Hours 13 ▲ > 10% Over 1 Yr Ago > 10% Under 1Yr Ago Clients by Level of Care Program Type Level of Care Type % **Other** Other 38 100.0%



Survey Data Not Available

### **Health Education/Disease Prevention**

Charter Oak Health Center

Mental Health - Other - Integrated Primary Care

Connecticut Dept of Mental Health and Addiction Services Program Quality Dashboard

Reporting Period: July 2018 - June 2019 (Data as of Sep 16, 2019)

# **Program Activity**

Measure	Actual	1 Yr Ago	Variance %
Unique Clients	0		
Admits	-	-	
Discharges	-	-	
Service Hours	_	_	

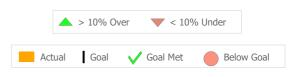
Cooccurring	Actual	State Avg
MH Screen Complete	N/A	N/A
SA Screen Complete	N/A	N/A

Data Submitted to DMHAS by Month

Jul Aug Sep Oct Nov Dec Jan Feb Mar Apr May Jun % Months Submitted

Admissions 0% Discharges 0%

1 or more Records Submitted to DMHAS



<sup>\*</sup> State Avg based on 0 Active Integrated Primary Care Programs

#### **Integrated Primary & BH Care - PIC**

Charter Oak Health Center


Other - Other - Integrated Primary Care

Connecticut Dept of Mental Health and Addiction Services Program Quality Dashboard

Reporting Period: July 2018 - June 2019 (Data as of Sep 16, 2019)

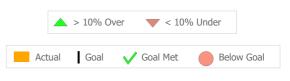
## **Program Activity**

Measure	Actual	1 Yr Ago	Variance %
Unique Clients	38		
Admits	38	-	
Discharges	-	-	
Service Hours	13	-	



Data Submitted to DMHAS by Month

	Jul	Aug	Sep	Oct	Nov	Dec	Jan	Feb	Mar	Apr	May	Jun	% Months Submitted
Admissions													50%
Discharges													0%
Services													8%
	1 or mo	re Recor	ds Subm	nitted to	DMHAS								



<sup>\*</sup> State Avg based on 6 Active Integrated Primary Care Programs

#### **MAT- Buprenorphine**

Charter Oak Health Center

Addiction - Medication Assisted Treatment - Buprenorphine Maintenance

Connecticut Dept of Mental Health and Addiction Services Program Quality Dashboard

Reporting Period: July 2018 - June 2019 (Data as of Sep 16, 2019)

# **Program Activity**

Measure	Actual	1 Yr Ago	variance %
Unique Clients	0		
Admits	-	-	
Discharges	_	-	

# **Data Submission Quality**

Data Entry	Actual	State Avg
Valid NOMS Data	N/A	94%
Valid TEDS Data	N/A	99%
	•	
On-Time Periodic	Actual	State Avg
6 Month Updates	N/A	38%

Cooccurring	Ac	tual	State Avg
MH Screen Complete		N/A	82%
SA Screen Complete		N/A	97%

### **Discharge Outcomes**

	Actual % vs Goal %	Actual	Actual %	Goal %	State Avg	Actual vs Goal	
Treatment Completed Successfully		N/A	N/A	50%	52%	N/A	
Recovery							
National Recovery Measures (NOMS)	Actual % vs Goal %	Actual	Actual %	Goal %	State Avg	Actual vs Goal	
Abstinence/Reduced Drug Use		N/A	N/A	55%	61%	-55%	
Employed	ľ	N/A	N/A	50%	35%	-50%	
Improved/Maintained Axis V GAF Score	· I	N/A	N/A	75%	57%	-75%	
Not Arrested	İ	N/A	N/A	75%	89%	-75%	
Self Help		N/A	N/A	60%	32%	-60%	
Stable Living Situation		N/A	N/A	95%	88%	-95%	

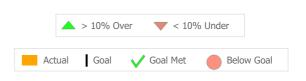
Data Submitted to DMHAS by Month

Jul Aug Sep Oct Nov Dec Jan Feb Mar Apr May Jun % Months Submitted

Admissions

Discharges





<sup>\*</sup> State Avg based on 23 Active Buprenorphine Maintenance Programs

#### **MAT- Naltrexone**

SA Screen Complete

Charter Oak Health Center

Addiction - Medication Assisted Treatment - Naltrexone

## Connecticut Dept of Mental Health and Addiction Services Program Quality Dashboard

State Avo

Actual vs Goal

Reporting Period: July 2018 - June 2019 (Data as of Sep 16, 2019)

Actual %

## **Program Activity**

Measure	Actual	1 Yr Ago	variance %
Unique Clients	0		
Admits	-	-	
Discharges	_	-	

# **Data Submission Quality**

	 - /	
Data Entry	Actual	State Avg
Valid NOMS Data	N/A	80%
Valid TEDS Data	N/A	99%
On-Time Periodic	Actual	State Avg
6 Month Updates	N/A	23%
Cooccurring	Actual	State Avg
MH Screen Complete	N/A	84%

### **Discharge Outcomes**

		Actual 70 V3 Goal 70	Actual	Actual 70	G0ai 70	State Avg	Actual vs Goal
Treatment C	Completed Successfully		N/A	N/A	50%	61%	N/A
Recove	ry						
National Reco	very Measures (NOMS)	Actual % vs Goal %	Actual	Actual %	Goal %	State Avg	Actual vs Goal
Abstinence/F	Reduced Drug Use		N/A	N/A	55%	58%	-55%
Employed		Ĺ	N/A	N/A	50%	21%	-50% 🔷
Improved/M	aintained Axis V GAF Score		N/A	N/A	75%	72%	-75% 🔷
Not Arrested		į	N/A	N/A	75%	79%	-75% 🔷
Self Help		l i	N/A	N/A	60%	39%	-60% 🔷
Stable Living	Situation	·	N/A	N/A	95%	81%	-95% 🔻

Actual % vs Goal %

Data Submitted to DMHAS by Month

Admissions

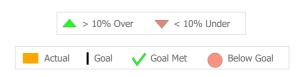
Discharges

Discha

100%

N/A

1 or more Records Submitted to DMHAS



<sup>\*</sup> State Avg based on 8 Active Naltrexone Programs

### **Recovery Coach/Peer Services**

Charter Oak Health Center

Addiction - Recovery Support - Peer Based Mentoring

Connecticut Dept of Mental Health and Addiction Services Program Quality Dashboard

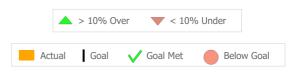
Reporting Period: July 2018 - June 2019 (Data as of Sep 16, 2019)

## **Program Activity**

Measure	Actual	1 Yr Ago	Variance %
Unique Clients	0		
Admits	-	-	
Discharges	-	-	

Data Submitted to DMHAS by Month
Jul Aug Sep Oct Nov Dec Jan Feb

1 or more Records Submitted to DMHAS



<sup>\*</sup> State Avg based on 5 Active Peer Based Mentoring Programs