Connecticut Dept of Mental Health and Addiction Services
Provider Quality Dashboard


Unknown

5%

> 10% Under State Avg

Reporting Period: July 2018 - June 2019 (Data as of Sep 16, 2019)

Provider Activity Actual 1 Yr Ago Variance % Monthly Trend Measure **Unique Clients** 48 56 **-14%** ▼ -50% ▼ Admits 4 8 Discharges 8 -27% ▼ 11 Service Hours 1,462 1,749 -16% ▼ S.Rehab/PHP/IOP ▲ > 10% Over 1 Yr Ago > 10% Under 1Yr Ago Clients by Level of Care Program Type Level of Care Type % **Mental Health** 48 Social Rehabilitation 100.0%



Survey Data Not Available

▲ > 10% Over State Avg

12%

Unique Clients | State Avg

Hisp-Puerto Rican

Artreach 212-281

Artreach Inc.

Mental Health - Social Rehabilitation - Social Rehabilitation

Connecticut Dept of Mental Health and Addiction Services Program Quality Dashboard

Reporting Period: July 2018 - June 2019 (Data as of Sep 16, 2019)

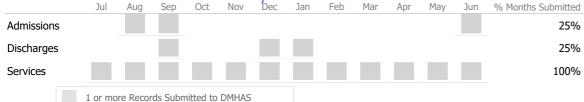
Program Activity

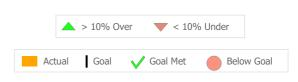
Measure	Actual	1 Yr Ago	Variance %	
Unique Clients	48	56	-14%	•
Admits	4	8	-50%	•
Discharges	8	11	-27%	•
Service Hours	-	-		
Social Rehab/PHP/IOP Days	1,462	1,749	-16%	•

Service Utilization



Data Submitted to DMHAS by Month





^{*} State Avg based on 33 Active Social Rehabilitation Programs