Applied Behavioral Rehab Research Institute Inc.

Bridgeport, CT

Connecticut Dept of Mental Health and Addiction Services
Provider Quality Dashboard

Reporting Period: July 2018 - June 2019 (Data as of Sep 16, 2019)

Provider Activity Client Demographics 1 Yr Ago Variance % Monthly Trend Measure Actual Gender Age State Avg # State Avg **Unique Clients** 7 11 -36% ▼ 18-25 7 100% 60% 12% Male -71% ▼ Admits 2 40% 26-34 2 29% 24% Female Discharges 6 -33% ▼ 4 Transgender 0% 35-44 21% 45-54 3 43% 🔺 20% Service Hours 55-64 2 29% 🔺 17% 1,687 **Bed Days** 1,626 4% Race State Avg 65+ 6% White/Caucasian 63% **Ethnicity** Black/African American 17% State Avg % ▲ > 10% Over 1 Yr Ago > 10% Under 1Yr Ago Other | 2 29% 🔺 13% Non-Hispanic 5 71% 70% Am. Indian/Native Alaskan 1% Hispanic-Mexican 14% 1% Clients by Level of Care Asian 1% Hisp-Puerto Rican 1 14% 12% Program Type Level of Care Type % Multiple Races 1% Hispanic-Cuban 0% Hawaiian/Other Pacific Islander 0% **Mental Health** 7% Hispanic-Other Unknown 7 100.0% 5% **Residential Services** Unknown 10% Unique Clients | State Avg ▲ > 10% Over State Avg > 10% Under State Avg

Survey Data Not Available

Homes for the Brave 134-250

Applied Behavioral Rehab Research Institute Inc.

Mental Health - Residential Services - Supervised Apartments

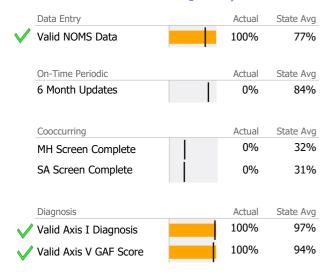
Connecticut Dept of Mental Health and Addiction Services Program Quality Dashboard

Reporting Period: July 2018 - June 2019 (Data as of Sep 16, 2019)

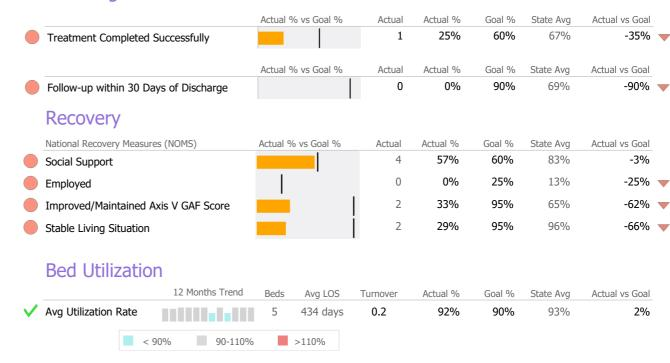
Program Activity

Measure	Actual	1 Yr Ago	Variance %	
Unique Clients	7	11	-36%	•
Admits	2	7	-71%	•
Discharges	4	6	-33%	•
Bed Days	1,687	1,626	4%	

Data Submission Quality

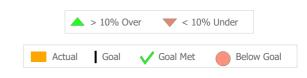


Discharge Outcomes



Data Submitted to DMHAS by Month





^{*} State Avg based on 80 Active Supervised Apartments Programs