The Village for Families and Children Inc.

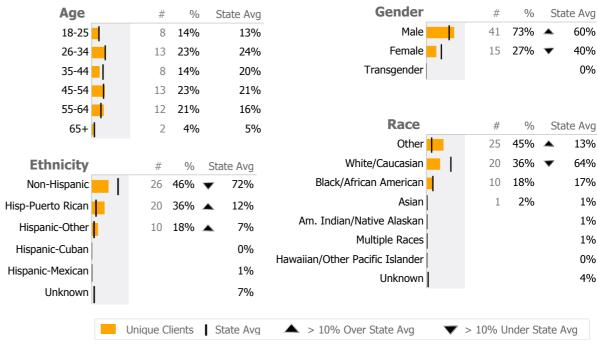
Hartford, CT

Connecticut Dept of Mental Health and Addiction Services Provider Quality Dashboard

Reporting Period: July 2017 - June 2018 (Data as of Sep 18, 2018)

Provider Activity Monthly Trend Measure Actual 1 Yr Ago Variance % **Unique Clients** 56 56 Admits Discharges Service Hours 489 > 10% Over 1 Yr Ago > 10% Under 1Yr Ago Clients by Level of Care Program Type Level of Care Type % **Addiction** Medication Assisted Treatment 56 100.0%





Survey Data Not Available

STR E-MAT

The Village for Families and Children Inc.

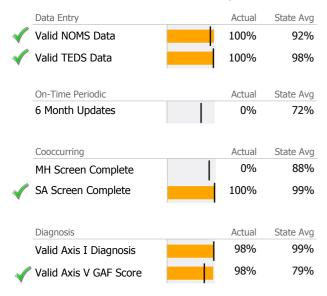
Addiction - Medication Assisted Treatment - Buprenorphine Maintenance

Connecticut Dept of Mental Health and Addiction Services
Program Quality Dashboard
Reporting Period: July 2017 - June 2018 (Data as of Sep 18, 2018)

Program Activity

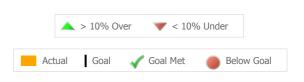
Measure	Actual	1 Yr Ago	Variance %
Unique Clients	56		
Admits	56	-	
Discharges	-	-	
Service Hours	489	_	

Data Submission Quality



Data Submitted to DMHAS by Month

	Jul	Aug	Sep	Oct	Nov	Dec	Jan	Feb	Mar	Apr	May	Jun	% Months Submitted
Admissions													58%
Discharges													0%
Services													33%
	1 or	more Reco	rds Subr	mitted to	DMHAS								



^{*} State Avg based on 5 Active Buprenorphine Maintenance Programs