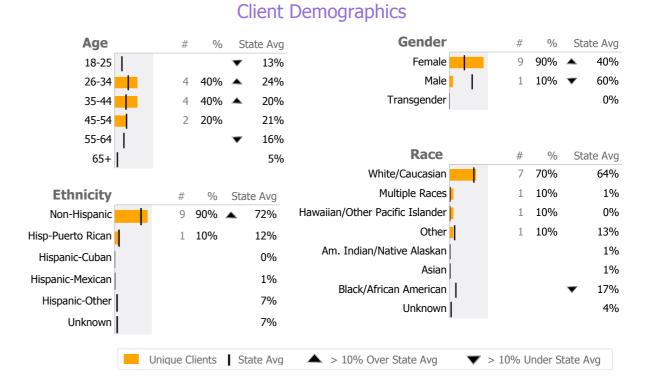
#### **Thames River Community Services**

Norwich, CT

Connecticut Dept of Mental Health and Addiction Services
Provider Quality Dashboard

Reporting Period: July 2017 - June 2018 (Data as of Sep 18, 2018)

#### **Provider Activity** 1 Yr Ago Variance % Monthly Trend Measure Actual **Unique Clients** 10 9 11% 🔺 Admits 1 Discharges 2 Service Hours 288 283 2% > 10% Over 1 Yr Ago > 10% Under 1Yr Ago Clients by Level of Care Program Type Level of Care Type % **Mental Health** Case Management 10 100.0%



Survey Data Not Available

#### **Next Step Scattered Site Program**

Thames River Community Services

Mental Health - Case Management - Supportive Housing - Scattered Site

Connecticut Dept of Mental Health and Addiction Services Program Quality Dashboard

Reporting Period: July 2017 - June 2018 (Data as of Sep 18, 2018)

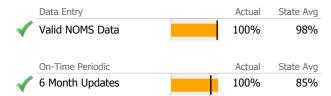
## **Program Activity**

Measure	Actual	1 Yr Ago	Variance %	
Unique Clients	10	9	11%	•
Admits	1	-		
Discharges	2	-		
Service Hours	288	283	2%	

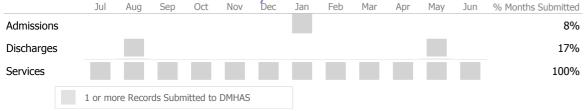
### Recovery

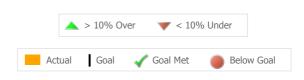
	National Recovery Measures (NOMS)	Actual % vs Goal %	Actual	Actual %	Goal %	State Avg	Actual vs Goal	
<b>\</b>	Stable Living Situation		10	100%	85%	85%	15%	4
	Service Utilization							
		Actual % vs Goal %	Actual	Actual %	Goal %	State Avg	Actual vs Goal	
	Clients Receiving Services		8	100%	90%	96%	10%	

### **Data Submission Quality**



# Data Submitted to DMHAS by Month





<sup>\*</sup> State Avg based on 74 Active Supportive Housing – Scattered Site Programs