Stafford Family Services

Stafford, CT

Connecticut Dept of Mental Health and Addiction Services Provider Quality Dashboard

Reporting Period: July 2017 - June 2018 (Data as of Sep 18, 2018)

Provider Activity





Clients by Level of Care

Program Type	Level of Care Type	#	%
Addiction			
	Outpatient	106	100.0%





Client Demographics

Age		#	%	State Avg	Gender		#	%	Sta	te Avg
18-25		12	12%	13%	Male		57	54%		60%
26-34		26	25%	24%	Female		49	46%		40%
35-44		28	27%	20%	Transgender					0%
45-54		21	21%	21%						
55-64		11	11%	16%						
65+		4	4%	5%	Race		#	%	Sta	te Avg
					White/Caucasian		102	96%	•	64%
Ethnicity		#	%	State Avg	Other		3	3%		13%
Non-Hispanic		103	97%	▲ 72%	Black/African American		1	1%	•	17%
Hispanic-Other	1	2	2%	7%	Am. Indian/Native Alaskan					1%
Unknown	i	1	1%	7%	Asian					1%
Hispanic-Cuban	•			0%	Multiple Races					1%
·					Hawaiian/Other Pacific Islander					0%
Hispanic-Mexican				1%	Unknown					4%
Hisp-Puerto Rican				▼ 12%						
Unique Clients										

Substance Abuse Outpt. 947200

Stafford Family Services

Addiction - Outpatient - Standard Outpatient


Connecticut Dept of Mental Health and Addiction Services Program Quality Dashboard

Reporting Period: July 2017 - June 2018 (Data as of Sep 18, 2018)

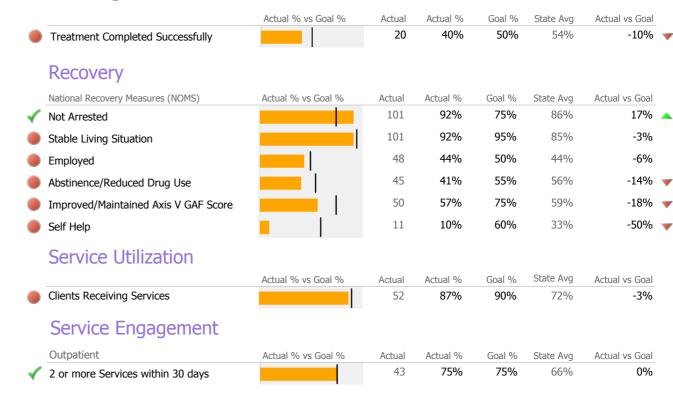
Program Activity

Measure	Actual	1 Yr Ago	Variance %	
Unique Clients	106	108	-2%	
Admits	57	61	-7%	
Discharges	50	58	-14%	•
Service Hours	1,034	1,029	1%	

Data Submission Quality

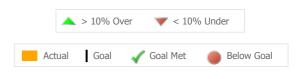


Discharge Outcomes



Data Submitted to DMHAS by Month





^{*} State Avg based on 113 Active Standard Outpatient Programs