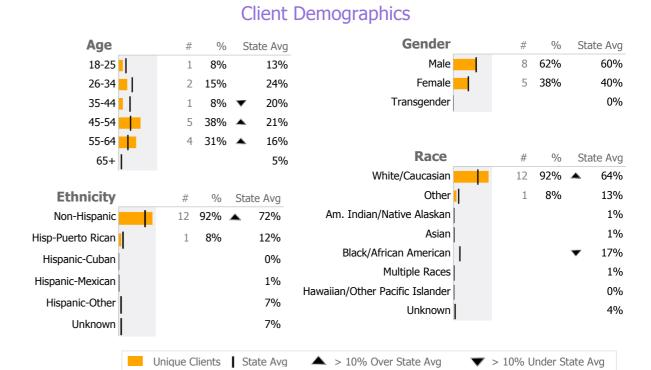
#### **Positive DirectionsThe Center for Prev and Recov**

Westport, CT

Connecticut Dept of Mental Health and Addiction Services
Provider Quality Dashboard

Reporting Period: July 2017 - June 2018 (Data as of Sep 18, 2018)

#### **Provider Activity** 1 Yr Ago Variance % Monthly Trend Measure Actual **Unique Clients** 13 5 160% 10 150% Admits 4 Discharges 50% 🔺 Service Hours 66 176% 24 > 10% Over 1 Yr Ago > 10% Under 1Yr Ago Clients by Level of Care Program Type Level of Care Type % Addiction Outpatient 13 100.0%



Survey Data Not Available

#### 420 Post Road SA OP 790200

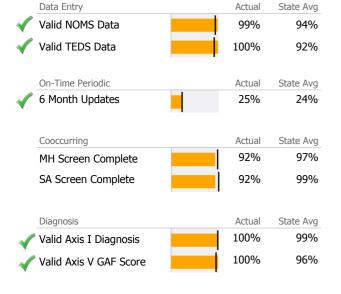
Positive DirectionsThe Center for Prev and Recov Addiction - Outpatient - Standard Outpatient Connecticut Dept of Mental Health and Addiction Services Program Quality Dashboard

Reporting Period: July 2017 - June 2018 (Data as of Sep 18, 2018)

# **Program Activity**

Measure	Actual	1 Yr Ago	Variance %	
Unique Clients	13	5	160%	•
Admits	10	4	150%	•
Discharges	3	2	50%	•
Service Hours	66	24	176%	•

# **Data Submission Quality**

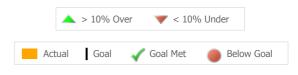


### **Discharge Outcomes**



### Data Submitted to DMHAS by Month

	Jul	Aug	Sep	Oct	Nov	Dec	Jan	Feb	Mar	Apr	May	Jun	% Months Submitted
Admissions													58%
Discharges													25%
Services													83%
	1 or mo	ore Reco	rds Subn	nitted to	DMHAS								



<sup>\*</sup> State Avg based on 113 Active Standard Outpatient Programs