Natchaug Hospital

Mansfield Center, CT

Connecticut Dept of Mental Health and Addiction Services Provider Quality Dashboard

Reporting Period: July 2017 - June 2018 (Data as of Sep 18, 2018)

Provider Activity

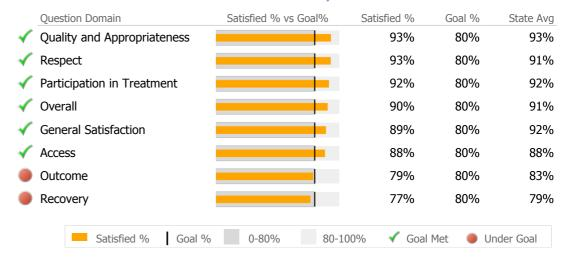
Monthly Trend	Measure	Actual	1 Yr Ago	Variance %	
	Unique Clients	3	27	-89%	•
	Admits		30	-100%	•
	Discharges	1	31	-97%	•
	Service Hours		-		
/////	Bed Days	734	1,672	-56%	•



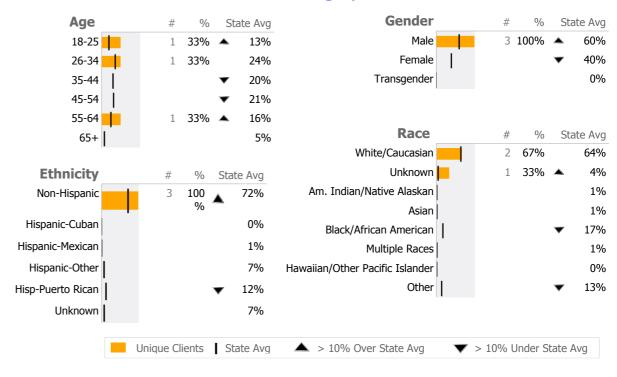
Clients by Level of Care

Program Type	Program Type Level of Care Type		%
Mental Health	1		
	Inpatient Services	3	100.0%

Consumer Satisfaction Survey (Based on 168 FY17 Surveys)



Client Demographics



189 Storrs Rd. AIP 849-110

Natchaug Hospital

Mental Health - Inpatient Services - Acute Psychiatric

Connecticut Dept of Mental Health and Addiction Services Program Quality Dashboard

Reporting Period: July 2017 - June 2018 (Data as of Sep 18, 2018)

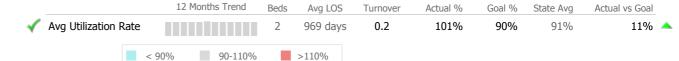
Program Activity

Measure	Actual	1 Yr Ago	Variance %	
Unique Clients	3	4	-25%	\blacksquare
Admits	-	2	-100%	•
Discharges	1	1	0%	
Bed Days	734	787	-7%	

Discharge Outcomes



Bed Utilization



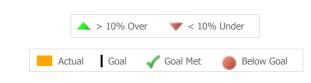
Data Submitted to DMHAS by Month

Admissions

Discharges

Jul Aug Sep Oct Nov Dec Jan Feb Mar Apr May Jun % Months Submitted

8%



^{*} State Avg based on 29 Active Acute Psychiatric Programs

23 Hour Obs Flex Bed 704602

Natchaug Hospital

Addiction - Inpatient Services - Observation Bed

Connecticut Dept of Mental Health and Addiction Services Program Quality Dashboard

Reporting Period: July 2017 - June 2018 (Data as of Sep 18, 2018)

Program Activity

Measure	Actual	1 Yr Ago	Variance %
Unique Clients	0		
Admits	-	-	
Discharges	_	_	

Data Submission Quality

Data Entry	Actual	State Avg
Valid NOMS Data	N/A	NaN
Valid TEDS Data	N/A	NaN
On-Time Periodic	Actual	State Avg
6 Month Updates	N/A	N/A
Cooccurring	Actual	State Avg
MH Screen Complete	N/A	N/A
SA Screen Complete	N/A	N/A

Data Submitted to DMHAS by Month
Jul Aug Sep Oct Nov Dec Jan Feb

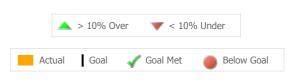
Admissions

Discharges

Oct Nov Dec Jan Feb Mar Apr May Jun % Months Submitted

0%

1 or more Records Submitted to DMHAS



^{*} State Avg based on 0 Active Observation Bed Programs

Intermediate Care Contract

Natchaug Hospital

Mental Health - Inpatient Services - Acute Pyschiatric - Intermediate

Connecticut Dept of Mental Health and Addiction Services Program Quality Dashboard

Reporting Period: July 2017 - June 2018 (Data as of Sep 18, 2018)

Program Activity

Measure	Actual	1 Yr Ago	Variance %	
Unique Clients	0	23		\blacksquare
Admits	-	28	-100%	•
Discharges	-	30	-100%	•

Data Submission Quality

Data Entry	Actual	State Avg
Valid NOMS Data	N/A	NaN
On-Time Periodic	Actual	State Avg
6 Month Updates	N/A	N/A
Cooccurring	Actual	State Avg
MH Screen Complete	N/A	0%
SA Screen Complete	N/A	0%

Discharge Outcomes

12 Months Trend Avg Utilization Rate	Beds 3	Avg LOS N/A	Turnover N/A	Actual %	Goal %	State Avg 47%	Actual vs Goal
Bed Utilization	D .		_		0.10	G:	
Improved/Maintained Axis V GAF Score			N/A	N/A	95%	100%	-95%
National Recovery Measures (NOMS)	Actual %	vs Goal %	Actual	Actual %	Goal %	State Avg	Actual vs Goal
Recovery							
Follow-up within 30 Days of Discharge			N/A	N/A	90%	82%	N/A
	Actual %	vs Goal %	Actual	Actual %	Goal %	State Avg	Actual vs Goal
No Re-admit within 30 Days of Discharge			N/A	N/A	85%	92%	N/A
	Actual %	vs Goal %	Actual	Actual %	Goal %	State Avg	Actual vs Goal
Treatment Completed Successfully			N/A	N/A	95%	98%	N/A
	Actual %	vs Goal %	Actual	Actual %	Goal %	State Avg	Actual vs Goal

Data Submitted to DMHAS by Month

Admissions

Discharges

Oct Nov Dec Jan Feb Mar Apr May Jun % Months Submitted

O%

O%



^{*} State Avg based on 1 Active Acute Pyschiatric - Intermediate Programs