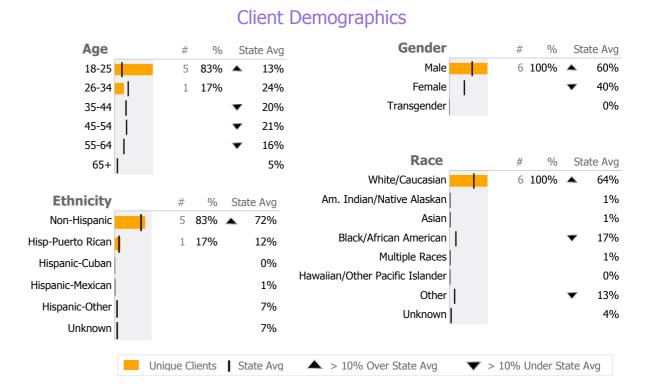
FOCUS Center for Autism Inc

Unknown, NA

Connecticut Dept of Mental Health and Addiction Services
Provider Quality Dashboard

Reporting Period: July 2017 - June 2018 (Data as of Sep 18, 2018)

Provider Activity Monthly Trend 1 Yr Ago Variance % Measure Actual **Unique Clients** 6 **-14%** ▼ **-100%** ▼ Admits Discharges -100% ▼ Service Hours **Bed Days** 2,190 2,106 4% > 10% Under 1Yr Ago > 10% Over 1 Yr Ago Clients by Level of Care Program Type Level of Care Type % **Mental Health** 6 **Residential Services** 100.0%



Survey Data Not Available

YAS Group Residence 712241

FOCUS Center for Autism Inc

Mental Health - Residential Services - Supervised Apartments

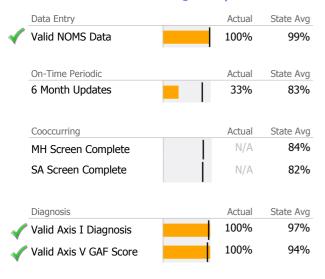
Connecticut Dept of Mental Health and Addiction Services Program Quality Dashboard

Reporting Period: July 2017 - June 2018 (Data as of Sep 18, 2018)

Program Activity

Measure	Actual	1 Yr Ago	Variance %	
Unique Clients	6	7	-14%	•
Admits	-	1	-100%	•
Discharges	-	1	-100%	•
Bed Days	2,190	2,106	4%	

Data Submission Quality



Discharge Outcomes

	Actual % vs Goal %	Actual	Actual %	Goal %	State Avg	Actual vs Goal	
Treatment Completed Successfully		N/A	N/A	60%	68%	N/A	
	Actual % vs Goal %	Actual	Actual %	Goal %	State Avg	Actual vs Goal	
Follow-up within 30 Days of Discharge		N/A	N/A	90%	80%	N/A	
Recovery							
National Recovery Measures (NOMS)	Actual % vs Goal %	Actual	Actual %	Goal %	State Avg	Actual vs Goal	
Social Support		5	83%	60%	84%	23%	4
Stable Living Situation		6	100%	95%	96%	5%	
Improved/Maintained Axis V GAF Score		5	83%	95%	68%	-12%	4
Employed		0	0%	25%	11%	-25%	4
Bed Utilization							
12 Months Trend	Beds Avg LOS	Turnover	Actual %	Goal %	State Avg	Actual vs Goal	
Avg Utilization Rate	6 1,532 days	0.3	100%	90%	94%	10%	

90-110%

< 90%

>110%

Data Submitted to DMHAS by Month

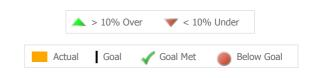
Admissions

Discharges

Jul Aug Sep Oct Nov Dec Jan Feb Mar Apr May Jun % Months Submitted

0%

1 or more Records Submitted to DMHAS



^{*} State Avg based on 62 Active Supervised Apartments Programs