Connecticut Dept of Mental Health and Addiction Services
Provider Quality Dashboard

Reporting Period: July 2017 - June 2018 (Data as of Sep 18, 2018)

Provider Activity





Clients by Level of Care

Program Type	Level of Care Type	Level of Care Type					
Mental Health							
	Employment Services		79	67.5%			
	Education Support		38	32.5%			

Consumer Satisfaction Survey (Based on 67 FY17 Surveys)



Client Demographics

Age	#	%	State Avg	Gender	#	%	State Avg
18-25	24	22%	13%	Male	70	65%	60%
26-34	30	28%	24%	Female 📙	37	35%	40%
35-44	22	21%	20%	Transgender			0%
45-54	18	17%	21%				
55-64	12	11%	16%				
65+	1	1%	5%	Race	#	%	State Avg
,				White/Caucasian	47	44%	▼ 64%
Ethnicity	#	%	State Avg	Black/African American 📙	32	30%	17%
Non-Hispanic	78	73%	72%	Other 📙	26	24%	13%
Hisp-Puerto Rican	22	21%	12%	Asian	1	1%	1%
Hispanic-Other	7	7%	7%	Hawaiian/Other Pacific Islander	1	1%	0%
Hispanic-Cuban			0%	Am. Indian/Native Alaskan			1%
				Multiple Races			1%
Hispanic-Mexican			1%	Unknown			4%
Unknown			7%				
	Unique C	lients	State Avg	▲ > 10% Over State Avg	> 10% \	Jnder S	tate Avg

Easter Seals Capital Region Eastern CT

Easter Seals of Greater Hrtfd Rehab Center Inc.

Mental Health - Employment Services - Employment Services

Connecticut Dept of Mental Health and Addiction Services Program Quality Dashboard

Goal % State Avg

Actual vs Goal

Reporting Period: July 2017 - June 2018 (Data as of Sep 18, 2018)

Actual %

Program Activity

Measure	Actual	1 Yr Ago	Variance %	
Unique Clients	79	75	5%	
Admits	42	39	8%	
Discharges	41	37	11%	•
Service Hours	1,997	2,085	-4%	

Recovery

National Recovery Measures (NOMS)

✓ Employed		43	54%	35%	43%	19%
Service Utilization						
	Actual % vs Goal %	Actual	Actual %	Goal %	State Avg	Actual vs Goal
✓ Clients Receiving Services		38	97%	90%	98%	7%

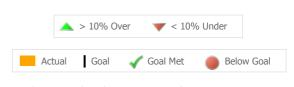
Actual % vs Goal %

Data Submission Quality

Data Entry	Actual	State Avg
√ Valid NOMS Data	100%	97%
On-Time Periodic	Actual	State Avg
6 Month Updates	92%	93%

Data Submitted to DMHAS by Month

		Jul	Aug	Sep	Oct	Nov	Dec	Jan	Feb	Mar	Apr	May	Jun	% Months Submitted
Admission	S													92%
Discharge	S													92%
Services														33%
	:	l or m	ore Recor	ds Subn	nitted to	DMHAS								



^{*} State Avg based on 41 Active Employment Services Programs

Supported Education 609272

Easter Seals of Greater Hrtfd Rehab Center Inc.

Mental Health - Education Support - Education Support

Connecticut Dept of Mental Health and Addiction Services Program Quality Dashboard

Reporting Period: July 2017 - June 2018 (Data as of Sep 18, 2018)

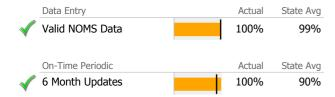
Program Activity

Measure	Actual	1 Yr Ago	Variance %	
Unique Clients	38	48	-21%	•
Admits	16	27	-41%	•
Discharges	15	25	-40%	•
Service Hours	1,756	1,665	5%	

Recovery

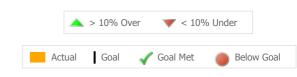


Data Submission Quality



Data Submitted to DMHAS by Month





^{*} State Avg based on 5 Active Education Support Programs