Day Kimball Hospital

Putnam, CT

Connecticut Dept of Mental Health and Addiction Services Provider Quality Dashboard

Reporting Period: July 2017 - June 2018 (Data as of Sep 18, 2018)

Provider Activity



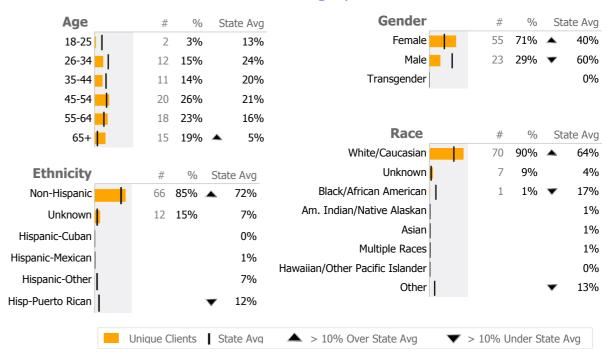


Clients by Level of Care

Program Type	Level of Care Type	#	%
Mental Health			
	Case Management	78	100.0%



Client Demographics



Clinical Case Management

Day Kimball Hospital

Mental Health - Case Management - Standard Case Management

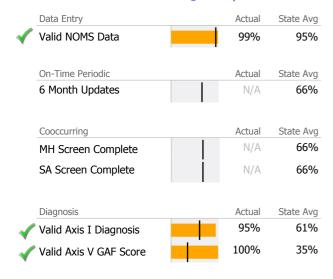
Connecticut Dept of Mental Health and Addiction Services Program Quality Dashboard

Reporting Period: July 2017 - June 2018 (Data as of Sep 18, 2018)

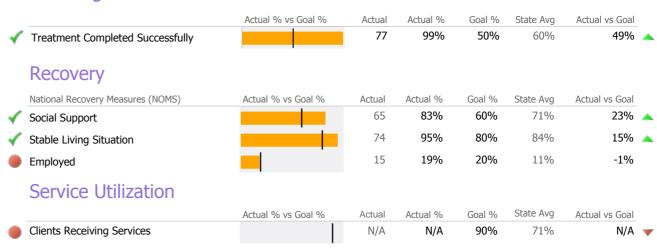
Program Activity

Measure	Actual	1 Yr Ago	Variance %	
Unique Clients	78	81	-4%	
Admits	-	5	-100%	•
Discharges	78	3	2500%	•
Service Hours	51	384	-87%	•

Data Submission Quality



Discharge Outcomes



Data Submitted to DMHAS by Month





^{*} State Avg based on 30 Active Standard Case Management Programs